

CPA Australia ABN 64 008 392 452

CPA Centre

Level 28, 385 Bourke Street Melbourne VIC Australia 3000 GPO Box 2820AA Melbourne VIC Australia 3001 T 61 3 9606 9606 F 61 3 9670 8901 E vic@cpaaustralia.com.au www.cpaaustralia.com.au

3 April 2006

Dr Anthony Marinac Committee Secretary Parliamentary Joint Committee on Corporations and Financial Services Department of the Senate Parliament House Canberra ACT 2600

By courier

Dear Dr Marinac

Submission on Inquiry into Corporate Responsibility

Further to our presentation at public hearings of the Committee held in Melbourne on 23 February 2006, I am pleased to include for the Committee copies our 2005 Confidence in Corporate Reporting research. This research canvasses a wide range of attitudes to the emergent issues of corporate responsibility. Additionally, the members of the Committee requested further comment from CPA Australia on the audit and assurance aspects of non-financial information disclosures. A response to these questions will be forwarded shortly.

Yours sincerely

John Purcell

Technical Advisor - Business and Management

Ph.: 03 9606 9826

email: john.purcell@cpaaustralia.com.au



Media Release

5 December, 2005

Australians willing to trade dollars for company's social and environmental reputation

Australian investors and employees are willing to accept lower returns and pay from companies with excellent social and environmental reputations. However, consumers and suppliers tend not to be discouraged by a company's negative reputation, according to research released today by Australia's largest professional body, CPA Australia.

According to CPA Australia President Mark Coughlin, more than half the 700 Australians surveyed are willing to accept a lower wage in order to work for a company with an excellent social or environmental reputation, and around seven out of 10 shareholders and members of the public are willing to accept a lower investment return from such a company

'There appears to be a view amongst investors and employees that an excellent reputation comes at a price – and this is reflected in investment returns and pay packets, ' said Mr Coughlin.

'But their willingness to accept a lower returns or wages can be interpreted to mean that investors and employees see an excellent reputation as an indicator of how well a company is managing the risks to the business – and that means the long term performance, even existence, of the company,' said Mr Coughlin.

CPA Australia's recent research Sustainability Reporting Practices, Performance and Potential showed lower probabilities of financial distress for companies that undertake sustainability reporting.

Despite their apparent concern, less than four out of 10 members of the public actively seek information about the social and environmental activities of a company, their employer, a managed investment fund or superannuation fund.

Gender, generation

The survey found more consistent differences between genders than generations. While nearly two-thirds of Australian women indicated they would be willing to accept a lower wage to work for a company with an excellent social and environmental reputation, only 45 per cent of men indicated they would, with 38 per cent indicating it was an unacceptable trade off.

Women are also more willing than men to accept a lower investment return in order to invest in a company with an excellent social (females: 67 per cent male: 54 per cent) or environmental (female 74 per cent male 60 per cent) reputation.

'Clearly, gender rather than generation appears more likely to influence the decision making of employees,' said Mr Coughlin.

CPA Australia's fourth annual Confidence in Corporate Reporting Survey surveyed 300 members of the public, including 166 shareholders, along with 150 analysts/advisers/brokers, 200 Directors/CEOs/CFOs and 50 Auditors on a wide range of corporate social responsibility and sustainability issues. Questions ranged from role and responsibilities of business, Governments, shareholders and regulators, to whether Australians seek information about the social and environmental practices of a company and whether this impacts on their investment, employment and purchasing decisions.

The survey was commissioned by CPA Australia and undertaken by Worthington Di Marzio Research, an independent research organization. Copies of the CPA Australia's *Confidence in Corporate Reporting Survey* 2005 detailed findings and further media releases are available from the News and Advocacy section of the website.

Note to editors

The Parliamentary Joint Committee on Corporations and Financial Services (PJCCFS) is currently undertaking a review of corporate responsibility and triple bottom line reporting, and is expected to report its findings in early 2006. CPA Australia's provided a submission to this inquiry.

The Corporations and Markets Advisory Committee (CAMAC) released its discussion paper on Corporate Social Responsibility as a precursor to its inquiry, CAMAC has called for submissions by 24 February 2006.

CPA Australia is one of the world's largest accounting bodies, representing more than 108,000 finance, accounting and business professionals in Australia, Asia and Europe.

In August CPA Australia released Sustainability Reporting – Practices, Performance and Potential. The research project, undertaken by the University of Sydney, explored current sustainability/Triple Bottom Line reporting practices of Australian companies, potential linkages to companies' financial performance, market performance and corporate governance, and outlined the drivers for improvement.

A partnership between the University of Sydney and CPA Australia has successfully obtained funding under the Commonwealth Government's Australian Research Council Linkage Projects to develop a framework for managing and reporting non-financial information. The project will take place over the next 3 years and is focused on improving internal business decision making and risk management. For further information, visit the Media Centre section of the website.

Media enquiries

Linda Nieuwenhulzen Communications Manager	+61 3 9606 9746	+61 417 777 323
Pia De Lima Media representative	+61 3 9426 1314	+61 418 311 437

CPA Australia is one of the world's largest accounting bodies, representing more than 108,000 finance, accounting and business professionals in Australia, Asia and Europe.

Confidence in Corporate Reporting 2005 Detailed findings

NOVEMBER 2005



CPA Australia is the largest professional organisation in Australia with more than 105,000 members of the accounting and business profession in Australia and overseas. Its pre-eminent position is maintained through CPA Australia's commitment to quality, ethics, rigorous codes of conduct and continued professional development programs for members.

Our mission is for CPAs to be leaders in finance, accounting and business advice.

Our vision is for the CPA designation to be the most valued designation for finance, accounting and business advisory professionals.

CPA Australia's primary role in achieving this is to support members through education, training and technical advice. It also represents the interests of members to state and federal government and to industry, academia and the general public. This is achieved by working with members, local and international bodies, on public policy, government relations, communications and marketing activities.

First published 2005 CPA Australia ACN 008 392 452 385 Bourke Street Melbourne Victoria 3000 Australia

ISBN 1876874740

Copyright

Copyright CPA Australia (ABN 64 008 392 452), 2005. All rights reserved.

Save and except for third party content, all content in these materials is owned or licensed by CPA Australia (ABN 64 008 392 452).

Other than for the purposes of and subject to the conditions prescribed under the Copyright Act 1968 (Cth) (or any other applicable legislation throughout the world), or as otherwise provided for in this copyright notice, no part of these materials may in any manner or any medium whether now existing or created in the future, (including but not limited to electronic, mechanical, microcopying, photocopying or recording) be reproduced, adapted, stored in a retrieval system, transmitted or communicated to the public without the prior written permission of the copyright owner.

Modification of the materials for any purpose other than provided under this notice is a violation of CPA Australia's copyright and other proprietary rights. All trade marks, service marks and trade names are proprietary to CPA Australia. For permission to reproduce any material, a request in writing is to be made to the Legal Business Unit, CPA Australia, Level 28, 385 Bourke Street, Melbourne, Victoria 3000.

CPA Australia has used reasonable care and skill in compiling the content of this material. However, CPA Australia and the editors make no warranty as to the accuracy or completeness of any information in these materials.

This material is intended to be a guide only and no part of these materials are intended to be advice, whether legal or professional. You should not act solely on the basis of the information contained in these materials as parts may be generalized and may apply differently to different people and circumstances.

Further, as laws change frequently, all practitioners, readers, viewers and users are advised to undertake their own research or to seek professional advice to keep abreast of any reforms and developments in the law.

To the extent permitted by applicable law, CPA Australia, its employees, agents and consultants exclude all liability for any loss or damage claims and expenses including but not limited to legal costs, indirect special or consequential loss or damage (including but not limited to, negligence) arising out of the information in the materials.

Where any law prohibits the exclusion of such liability, CPA Australia limits its liability to the re-supply of the information.

FOREWORD

Since 2002, CPA Australia's annual Confidence in Corporate Reporting Survey has provided a snapshot of attitudes and expectations on topical corporate issues.

In 2005, the survey reflects the growing debate surrounding corporate responsibility, and the desire for companies to take account of and be accountable to a much wider range of stakeholders and their interests.

Many Australian businesses are leading the way with a range of corporate social responsibility programs in place, delivering strong and positive outcomes for business, stakeholders and the Australian community. This survey does not attempt to gauge the impact of these individual endeavours but rather considers the broader concepts of responsibility, accountability and reporting.

Alongside these expectations, the survey also captures personal responses on matters such as whether social and environmental considerations factor into individual's investment, employment and purchasing decisions.

The Confidence In Corporate Reporting Survey provides a further important perspective to the wider range of work CPA Australia is undertaking in the broad area of sustainability reporting. It clearly complements research undertaken by the University of Sydney and commissioned by CPA Australia that examined the sustainability reporting practices of Australian business and explored the linkages with financial and market performance and corporate governance. Copies of *Sustainability Reporting – Practices Performance and Potential* are available from www.cpaaustralia.com.au.

The Confidence In Corporate Reporting Survey will also further inform the work undertaken by our business partnership with the University of Sydney that obtained funding under the Commonwealth Government's Australian Research Council Linkage Projects to develop a framework for managing and reporting non-financial information. The project will assist professionals and government regulators, as well as many private and public sector organisations to better understand how the principles of sustainability reporting can be integrated and applied in a formal planning, risk management and decision making context.

The survey findings represent the attitudes of sample groups at the time the field work was undertaken in September 2005. The public debate at the time may have a bearing on the outcomes, and for this reason the survey will revisit recurring themes over an extended cycle of several years.

The survey's focus is on capturing public attitudes and expectations with 300 telephone interviews undertaken with members of the public. The first survey question asks these interviewees to describe their interest in the share market and so enables comparisons between the views of shareholders, and the public in general.

The survey also captures the views and attitudes of three further sample groups: Financial advisers, analysts and stockbrokers; Directors, CEO and CFOs; and Auditors. Each group is assumed to have an active interest in a company or companies, but from very different perspectives. Their views provide important additional insights to the corporate responsibility debate.

CPA Australia is the world's sixth largest professional accounting body and Australia's largest. Our membership comprises more than 105,000 individuals across large, medium and small business, public sector, academia and professional services firms including accounting, audit and financial planning. More than 20,000 members are at the highest levels of business leadership in roles of Company Director, CEO and CFO.

By taking an active role in shaping the future of corporate responsibility in Australia, CPA Australia's goal is to bring about better outcomes for our diverse membership, for business and for our communities.

Purpose of this report

While CPA Australia was directly involved in the development of the survey questionnaire, the research was undertaken by Worthington Di Marzio Research, an independent market research company. This report includes the data captured as part of the survey program presented in table and graph format. The report does not include CPA Australia's analysis or views. We believe the findings are a valuable platform for further discussion for all interested commentators, from all sides of the debate. By not including analysis CPA Australia is encouraging parties to consider the findings in the context in which they were captured and to contribute their feedback as part of ongoing discussion and debate.

CPA Australia's views are available in the accompanying series of media releases and we are willing to engage with interested parties who wish to discuss the findings in further detail. Visit www.cpaaustralia.com.au

Finally, CPA Australia carries a significant professional obligation to consider and support the public interest. We do this in two ways, by supporting policies that are in the best interest of the Australian community, and by advocating efficient and effective options for implementation. The knowledge and experience of our membership is integral to these efforts. Over coming months - in addition to continuing to work with Government, industry and professional interests at a local and international level - CPA Australia will also take these findings to our broader membership to build awareness and capture their insights into the future for corporate responsibility in Australia.

Mark Coughlin FCPA

President CPA Australia

CONTENTS

Contacts for further information	i۱
Key facts	1
Question 2: Who is responsible?	2
Question 3: Who is a stakeholder?	4
Question 4: Do Australian's seek out social and environmental information?	5
Question 5: Perspectives on the role of a company	6
Question 6a: Impact of environmental reputation on employment, investment and consumer decision making	10
Question 6b: Impact of social reputation on employment, nvestment and consumer decision making	11
Question 7a: Impact on salary expectations	12
Question 7b: Impact on investment expectations	14
Question 8a: Impact of social and environmental factors on investment decision making?	17
Question 8b: Other factors influencing investment decision making	18
Question 9: Terminology	19
Question 10: How do you make a socially and environmentally sound investment?	20
Question 11: Sources of social and environmental nvestment information	21
Question 12: Perspectives on social and environmental practices and reporting by Australian companies	23
Detailed analysis of samples	29
Detailed analysis of finance professionals samples	30

CONTACTS FOR FURTHER INFORMATION

John Purcell

Technical adviser – Business management CPA Australia Ph: 03 9606 9826 john.purcell@cpaaustralia.com.au

Linda Nieuwenhuizen

Communications Manager CPA Australia Ph: 03 9606 9746 linda.nieuwenhuizen@cpaaustralia.com.au

KEY FACTS

Timing

All 700 interviews took place in September 2005.

SAMPLES

Public

This sample is made up of 300 members of the public from mainland capital cities.

Shareholders

This sample group includes 166 individuals who indicated they had an interest in the share market directly, as part of a managed fund or in superannuation they 'fully control'.

Additional Sample Groups

The samples with a professional interest comprised:

- 150 financial advisers, financial analysts and stockbrokers
- 200 CEOs, CFOs and Directors drawn from CPA Australia's membership database
- 50 Auditors external and internal audit drawn from CPA Australia's membership database

Copies of previous years' CPA Australia Confidence in Corporate Reporting Survey are available online at www.cpaaustralia.com.au

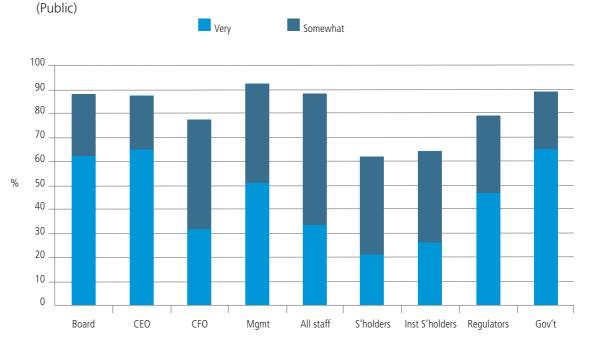
QUESTION 2: WHO IS RESPONSIBLE?

"For the purposes of this study, we can define 'Environmental Obligations' as being responsible for the physical environment and either not damaging or making good any damage done to the environment. And we can define 'Social Obligations' as taking a responsible and fair attitude to the communities in which a company operates and the needs and interests of its workers.

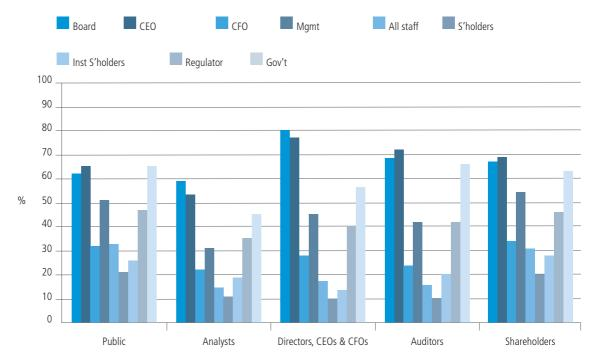
I am now going to read out a list of who could be responsible for a company meeting its environmental and social obligations. As I read these out, could you tell me whether you think they are very responsible, somewhat responsible or not at all responsible?"

	Total Sample	Total Public	Shareholders	Analysts, Advisors & Brokers	Directors/ CEOs/CFOs	Auditors
	(700)	(300)	(166)	(150)	(200)	(50)
	%	%	%	%	%	%
The Board of Directors						
Very responsible	67	62	67	59	80	68
Somewhat responsible	25	26	19	33	17	30
Not at all responsible	5	8	10	4	1	-
The Chief Executive						
Very responsible	66	65	69	53	77	72
Somewhat responsible	25	22	17	37	19	26
Not at all responsible	5	8	11	5	2	-
Chief Financial Officer						
Very responsible	28	32	34	22	28	24
Somewhat responsible	51	45	42	51	57	70
Not at all responsible	17	19	19	23	13	4
Management						
Very responsible	44	51	54	31	45	42
Somewhat responsible	48	41	38	60	49	54
Not at all responsible	5	6	7	5	4	2
All Staff						
Very responsible	23	33	31	15	17	16
Somewhat responsible	62	55	58	61	72	70
Not at all responsible	11	9	8	18	10	10
Shareholders of the comp	any				·	
Very responsible	15	21	20	11	10	10
Somewhat responsible	40	41	44	40	41	38
Not at all responsible	41	36	34	41	45	48
Institutional shareholders						
Very responsible	20	26	28	19	14	20
Somewhat responsible	41	38	34	43	43	46
Not at all responsible	33	32	34	30	39	30
Company regulators						
Very responsible	42	47	46	35	40	42
Somewhat responsible	35	32	33	37	38	42
Not at all responsible	18	16	17	23	19	12
The Government						
Very responsible	58	65	63	45	56	66
Somewhat responsible	33	24	24	46	37	32
Not at all responsible	9	11	13	9	7	2

2A. Who is responsible for a company meeting its environmental and social obligations...



2B. Who is very responsible for a company meeting its environmental and social obligations...



2C. A consistent top 5...

	Public	Shareholders	Analysts	Directors, CEOs & CFOs	Auditors
Board	1	2	1	1	2
CEO	2	1	2	2	1
Government	3	3	3	3	3
Management	4	4	5	4	4
Regulators	5	5	4	5	4

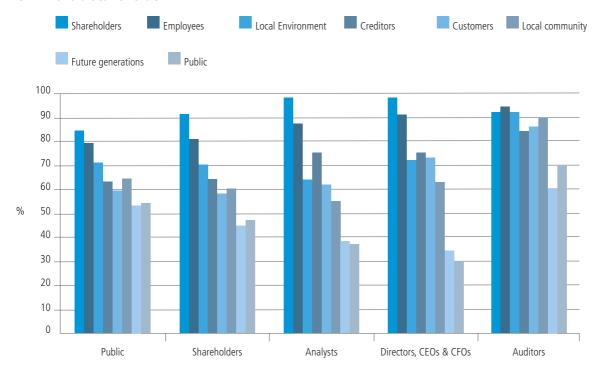
QUESTION 3: WHO IS A STAKEHOLDER?

"You might have heard the term 'stakeholder' in relation to a public company. Who would you include as stakeholders from the following list?"

	Total Sample	Total Public	Shareholders	Analysts, Advisors & Brokers	Directors/ CEOs/CFOs	Auditors
	(700)	(300)	(166)	(150)	(200)	(50)
	%	%	%	%	%	%
Shareholders	92	84	91	98	98	92
Employees	85	79	81	87	91	94
Local environment where the business operates	71	71	70	64	72	92
Creditors	71	63	64	75	75	84
Customers	65	59	58	62	73	86
Local communities where the business operates	63	64	60	55	63	90
Future generations	45	53	45	38	34	60
The Australian public	44	54	47	37	30	70
None of the above	2	2	1	1	1	2

Notes: Don't knows not shown.

3. Who is a stakeholder?

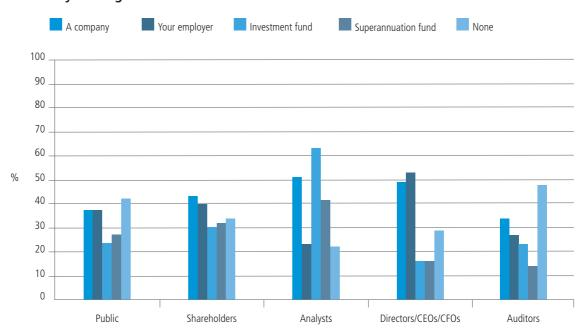


QUESTION 4: DO AUSTRALIANS SEEK OUT SOCIAL AND **ENVIRONMENTAL INFORMATION?**

"Have you personally ever sought information about the social and/or environmental activities of...?"

	Total Sample	Total Public	Shareholders	Analysts, Advisors & Brokers	Directors/ CEOs/CFOs	Auditors
	(700)	(300)	(166)	(150)	(200)	(50)
	%	%	%	%	%	%
Sought information from:						
A particular company	43	37	43	51	49	34
Your employer	38	37	40	24	54	26
An investment fund, such as a managed fund	30	23	30	63	16	22
A superannuation fund	26	27	31	41	16	14
None of the above	35	42	34	23	29	48

4. Have you sought information about the social and/or environmental activities of...

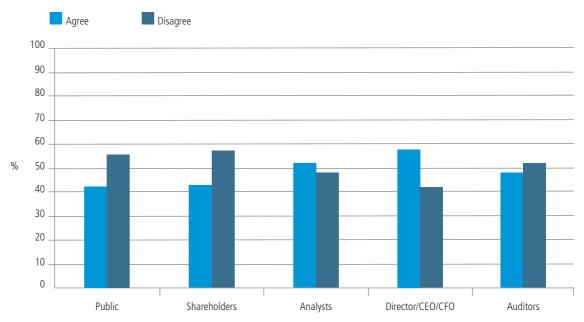


QUESTION 5: PERSPECTIVES ON THE ROLE OF A COMPANY

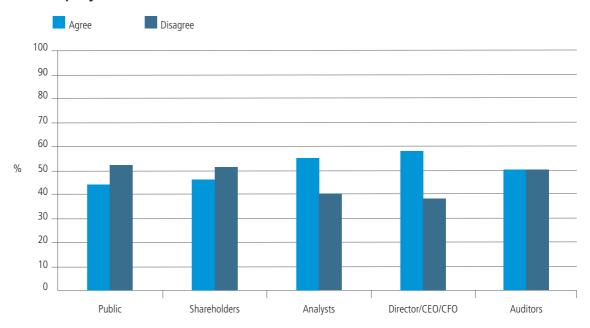
"I am now going to read out some statements about companies. As I do, could you tell me for each whether you agree a lot or a little or disagree a little or a lot..."

		Total Sample	Total Public	Shareholders	Analysts, Advisors & Brokers	Directors/ CEOs/CFOs	Auditors
		(700)	(300)	(166)	(150)	(200)	(50)
		%	%	%	%	%	%
A. A company exists only to build	А	49	42	43	52	58	48
shareholder value	D	50	56	57	48	42	52
B. Australian company directors	А	51	44	46	55	58	50
adequately balance the financial performance of the company with its social and environmental concerns	D	45	52	51	40	38	50
C. Stakeholders have adequate	А	55	52	43	61	55	50
means to influence the social and environmental practices of companies	D	44	45	54	39	45	46
D. Better management of	А	86	86	86	87	83	86
a company's social and environmental concerns benefits shareholders	D	13	12	12	11	16	14
E. Financial performance is more	А	43	38	34	43	53	38
important than social and environmental concerns	D	54	59	62	54	45	58
F. The interests of the shareholders	А	78	86	87	73	66	90
and other stakeholders should be of equal importance to the company	D	21	13	13	24	34	10

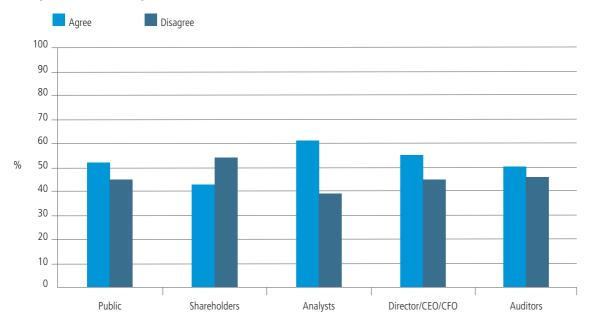
5A. A company exists only to build shareholder value



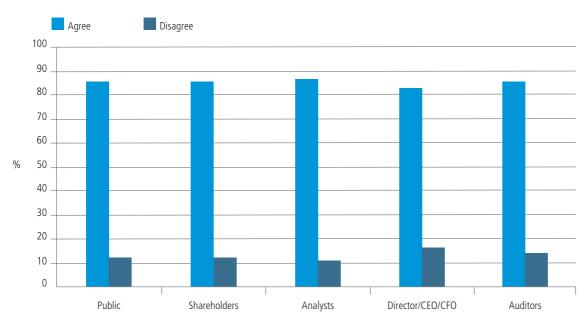
5B. Australian company directors adequately balance the financial performance of the company with its social and envionmental concerns



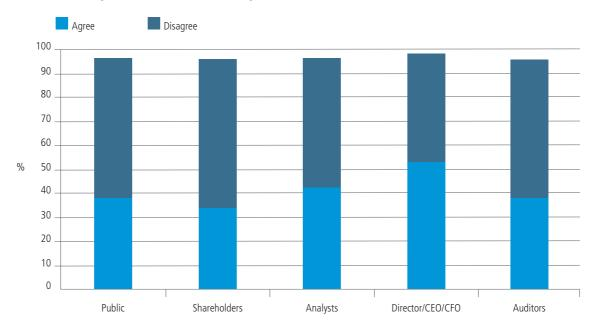
5C. Stakeholders have adequate means to influence the social and environmental practices of companies



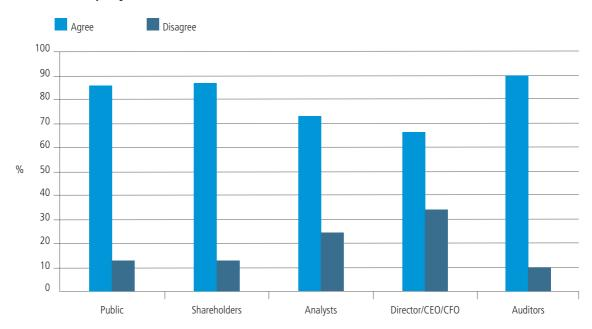
5D. Better management of a company's social and environmental concerns benefits shareholders



5E. Financial performance is more important that social and environmental concerns



5F. The interests of shareholders and other stakeholders should be of equal importance to a company



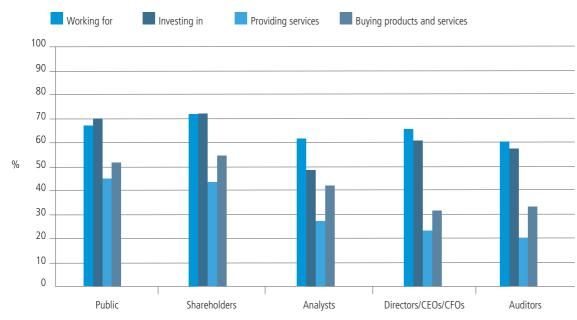
QUESTION 6A: IMPACT OF ENVIRONMENTAL REPUTATION ON EMPLOYMENT, INVESTMENT AND CONSUMER **DECISION MAKING**

"If a company has an unfavourable environmental reputation, would this discourage you a lot, a little or not at all from...?"

	Total Sample	Total Public	Shareholders	Analysts, Advisors & Brokers	Directors/ CEOs/CFOs	Auditors
	(700)	(300)	(166)	(150)	(200)	(50)
	%	%	%	%	%	%
Working for the company						
Discourage a lot	65	67	72	61	66	60
Discourage a little	28	26	21	30	27	36
Not at all discouraged	6	6	6	8	6	4
Investing in the company						
Discourage a lot	62	70	72	49	61	56
Discourage a little	30	22	19	40	34	32
Not at all discouraged	8	8	9	11	6	10
Providing services or supplie	s to the compan	у				
Discourage a lot	33	44	43	27	23	20
Discourage a little	45	40	41	44	49	58
Not at all discouraged	21	14	14	26	28	20
Buying the company's produc	cts or services					
Discourage a lot	44	52	55	43	33	42
Discourage a little	42	37	36	41	50	42
Not at all discouraged	14	11	9	17	17	14

Notes: Don't knows not shown.

6A. Discouraged A LOT by unfavourable environmental reputation



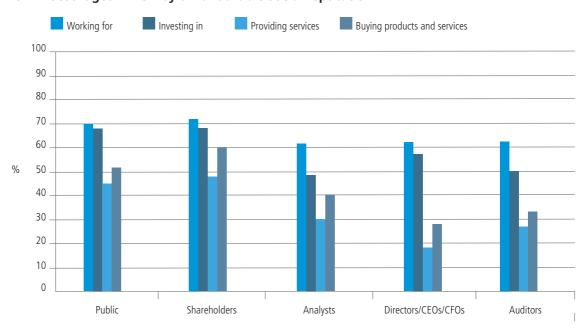
QUESTION 6B: IMPACT OF SOCIAL REPUTATION ON EMPLOYMENT, INVESTMENT AND CONSUMER DECISION MAKING

"If a company has an unfavourable social reputation, would this discourage you a lot, a little or not at all from...?"

	Total Sample	Total Public	Shareholders	Analysts, Advisors & Brokers	Directors/ CEOs/CFOs	Auditors
	(700)	(300)	(166)	(150)	(200)	(50)
	%	%	%	%	%	%
Working for the company						
Discourage a lot	66	70	72	62	63	62
Discourage a little	29	25	24	31	31	34
Not at all discouraged	5	5	4	6	5	4
Investing in the company						
Discourage a lot	56	68	67	47	46	50
Discourage a little	36	26	25	43	46	42
Not at all discouraged	8	6	7	10	9	8
Providing services or supplie	s to the compar	ıy				
Discourage a lot	36	47	48	30	26	26
Discourage a little	45	38	38	50	51	54
Not at all discouraged	18	14	12	19	24	18
Buying the company's produ	cts and services					
Discourage a lot	46	55	60	40	37	44
Discourage a little	42	34	30	49	46	46
Not at all discouraged	12	10	9	11	17	8

Notes: Don't knows not shown.

6B. Discouraged A LOT by unfavourable social reputation



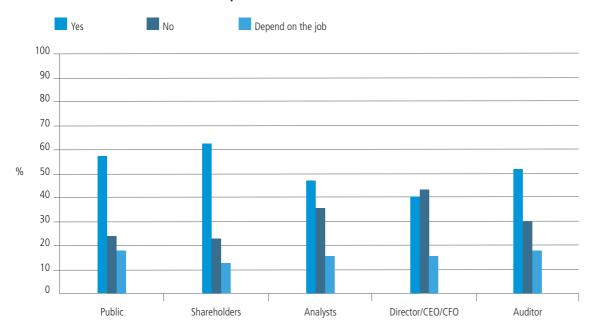
QUESTION 7A: IMPACT ON SALARY EXPECTATIONS

"Would you be willing to accept a lower wage I salary to work for a company with an excellent social and environmental reputation?"

	Total Sample	Total Public	Shareholders	Analysts, Advisors & Brokers	Directors/ CEOs/CFOs	Auditors
	(700)	(300)	(166)	(150)	(200)	(50)
	%	%	%	%	%	%
Yes	50	57	62	47	40	52
No	32	24	23	36	43	30
Would depend on the job	17	18	13	16	16	18
Don't know	1	1	2	1	2	_

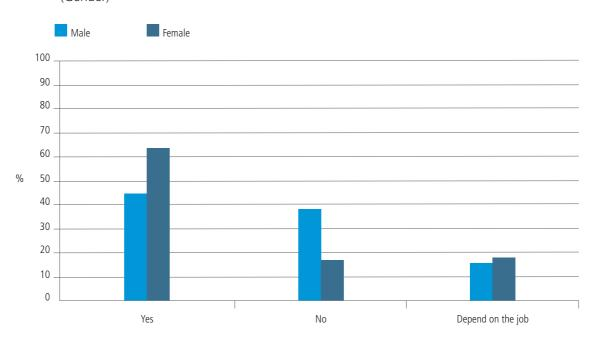
			Age Group							
		18-24 25-35 35-44 45-54 55								
	Male	Female	(17)	(94)	(200)	(197)	(192)			
	%	%	%	%	%	%	%			
Yes	45	64	47	39	56	49	49			
No	38	17	24	37	31	34	31			
Would depend on the job	16	18	29	22	13	17	17			
Don't know	1	1		1	1		6			

7A(i). Willing to accept a lower wage or salary to work for a company with an excellent social and environmental reputation

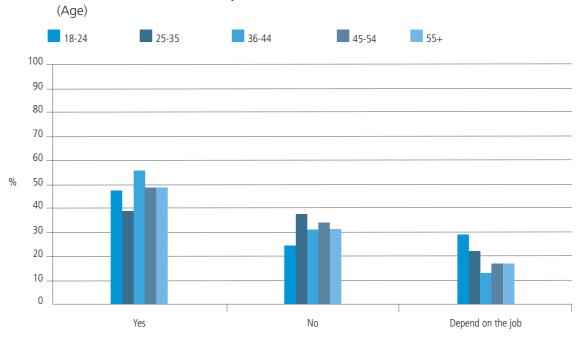


7A(ii). Willing to accept a lower wage or salary to work for a company with an excellent social and environmental reputation

(Gender)



7A(iii). Willing to accept a lower wage or salary to work for a company with an excellent social and environmental reputation



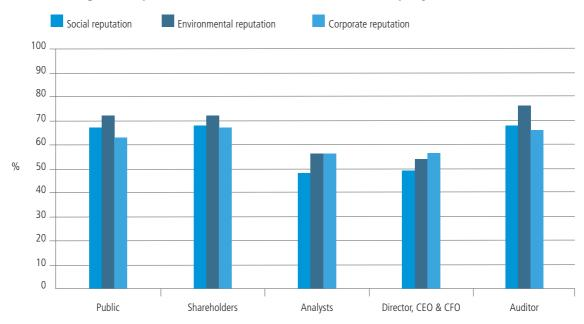
QUESTION 7B: IMPACT ON INVESTMENT EXPECTATIONS

"Would you be willing to accept a lower investment return from a company with...?"

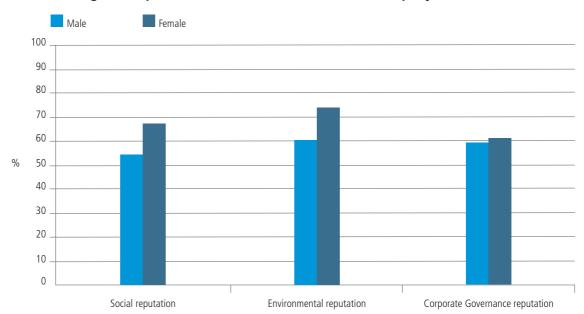
	Total Sample	Total Public	Shareholders	Analysts, Advisors & Brokers	Directors/ CEOs/CFOs	Auditors
	(700)	(300)	(166)	(150)	(200)	(50)
	%	%	%	%	%	%
An excellent social reputation	n					
Yes	58	67	68	48	49	68
No	39	29	29	49	48	30
Don't know	4	4	3	3	4	2
An excellent environmental	reputation					
Yes	64	72	72	56	54	76
No	34	26	26	41	43	22
Don't know	3	2	2	3	4	2
An excellent reputation for o	orporate govern	nance				
Yes	59	63	67	56	56	66
No	37	33	30	40	42	32
Don't know	4	5	3	4	3	2

			Age Group				
			18-24	25-35	35-44	45-54	55+
	Male	Female	(17)	(94)	(200)	(197)	(192)
	%	%	%	%	%	%	%
An excellent social reputa	tion						
Yes	54	67	29	55	62	59	56
No	42	28	71	43	36	37	39
Don't know	3	5		2	2	5	5
An excellent environmenta	al reputation						
Yes	60	74	65	56	70	65	59
No	38	22	35	44	29	31	36
Don't know	2	4			2	3	5
An excellent reputation for corporate governance							
Yes	59	61	41	55	58	60	64
No	38	33	53	41	39	37	31
Don't know	3	7	6	3	3	4	5

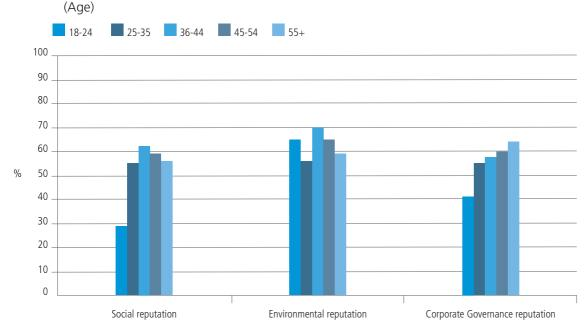
7B(i). Willing to accept a lower investment return from a company with an excellent...



7B(ii). Willing to accept a lower investment return from a company with an excellent...



7B(iii). Willing to accept a lower investment return from a company with an excellent...

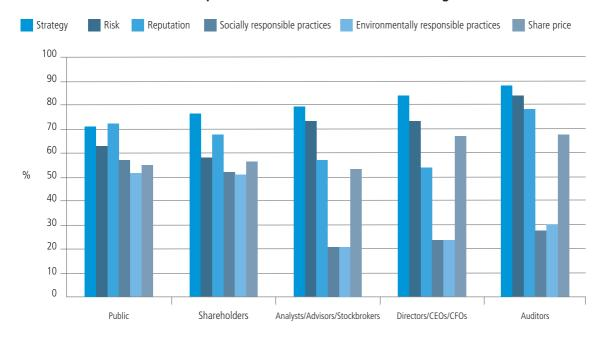


QUESTION 8A: IMPACT OF SOCIAL AND ENVIRONMENTAL FACTORS ON INVESTMENT DECISION MAKING?

"When considering an investment opportunity, how important are the following factors that I will read out. Would you tell me if they are very important, somewhat important, not very or not at all important?"

	Total Sample	Total Public	Shareholders	Analysts, Advisors & Brokers	Directors/ CEOs/CFOs	Auditors
	(700)	(300)	(166)	(150)	(200)	(50)
	%	%	%	%	%	%
The strategy of th	ie company					
Very	78	71	77	79	84	88
Somewhat	20	25	20	19	16	8
Not very	1	1	1	1	1	2
Total positive	99	97	98	99	101	98
Not at all	1	2	2	1	_	2
The degree of risk	<					
Very	69	63	58	73	73	84
Somewhat	27	32	37	23	24	14
Not very	2	3	3	1	2	2
Total positive	98	98	98	97	99	100
Not at all	1	2	1	2	1	-
The reputation of	the company					
Very	64	72	69	57	54	78
Somewhat	32	24	28	39	41	18
Not very	3	1	_	3	5	2
Total positive	99	97	97	99	100	98
Not at all	1	2	2	1	_	-
Commitment to s	ocially responsible p	ractices				
Very	37	57	53	21	24	28
Somewhat	53	37	42	65	65	64
Not very	6	3	3	9	9	6
Total positive	96	97	98	95	98	98
Not at all	3	2	2	4	4	2
Commitment to e	nvironmentally resp	onsible practices				
Very	36	52	51	21	24	30
Somewhat	54	43	46	61	64	60
Not very	8	3	2	16	9	10
Total positive	98	98	99	98	97	100
Not at all	2	2	1	3	4	_
The share price						
Very	59	55	57	53	67	68
Somewhat	30	32	30	34	26	28
Not very	6	7	7	5	4	4
Total positive	95	94	94	92	97	100
Not at all	4	5	5	7	3	-

8A. Factors that are VERY important to investment decision making



QUESTION 8B: OTHER FACTORS INFLUENCING INVESTMENT **DECISION MAKING**

"Is there any other factor, not on that list, that you would consider important?"

	Total Sample	Total Public	Shareholders	Analysts, Advisors & Brokers	Directors/ CEOs/CFOs	Auditors
	(700)	(300)	(166)	(150)	(200)	(50)
	%	%	%	%	%	%
Dividends / returns	10	7	10	12	16	6
Management	8	3	4	13	12	12
Past performance / history	6	2	2	10	8	8
General forecasting / future prospects	4	3	5	5	5	8
Industry that company business is in	4	2	4	5	5	2
Strength / stability of company	3	2	2	5	4	_
Treatment of employees	3	3	3	1	4	_

Note: 1. Results below 3% not shown.

QUESTION 9: TERMINOLOGY

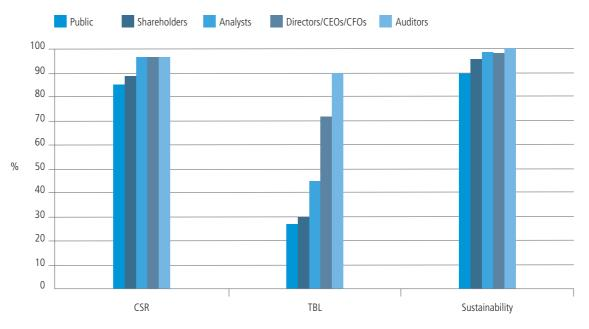
Question 9a: "Are you aware of the following term?"

Question 9b: "Do you believe these terms all mean the same thing?"

	Total Sample	Total Public	Shareholders	Analysts, Advisors & Brokers	Directors/ CEOs/CFOs	Auditors		
	(700)	(300)	(166)	(150)	(200)	(50)		
	%	%	%	%	%	%		
Corporate Social Responsibil	ity							
Yes	92	85	89	97	97	97		
No	8	15	11	3	3	4		
Triple Bottom Line Reporting	Triple Bottom Line Reporting							
Yes	48	27	30	45	72	90		
No	52	73	70	55	29	10		
Sustainability								
Yes	95	90	96	99	98	100		
No	5	10	4	1	3	_		
Q.9B Believe these terms mean the same thing								
Yes	16	17	14	13	16	28		
No	74	73	75	75	75	66		
Don't know	10	10	11	12	10	6		

Note: 1. Don't knows not shown for Q.9a.

9. Are you aware of the following terms?

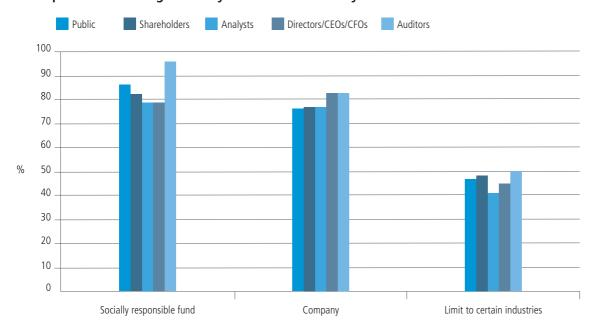


QUESTION 10: HOW DO YOU MAKE A SOCIALLY AND ENVIRONMENTALLY SOUND INVESTMENT?

"If you were looking to invest in a business that adopted socially and environmentally responsible practices, would you...?"

	Total Sample	Total Public	Shareholders	Analysts, Advisors & Brokers	Directors/ CEOs/CFOs	Auditors	
	(700)	(300)	(166)	(150)	(200)	(50)	
	%	%	%	%	%	%	
Invest in a socially responsib	le fund						
Yes	83	86	82	79	79	96	
No	12	12	16	16	13	4	
Don't know	4	2	2	5	9	-	
Invest in a specific company							
Yes	79	76	77	77	83	80	
No	18	20	20	19	14	16	
Don't know	4	4	3	4	4	4	
Limit your investment to certain industries only							
Yes	46	47	48	41	45	50	
No	53	51	52	56	55	48	
Don't know	1	2	1	3	_	2	

10. Options for making a socially and environmentally sound investment



QUESTION 11: SOURCES OF SOCIAL AND ENVIRONMENTAL INVESTMENT **INFORMATION**

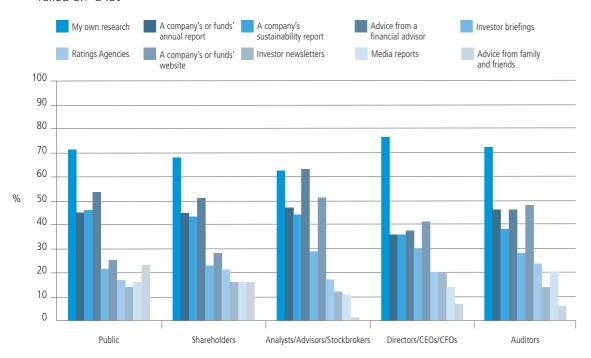
"I am going to read out a number of sources of information you may consider if you were choosing a socially and environmentally responsible company, fund or industry to invest in. As I read each out, would you tell me if you would rely a lot, a little or not at all on these sources?"

	Total Sample	Total Public	Shareholders	Analysts, Advisors & Brokers	Directors/ CEOs/CFOs	Auditors
	(700)	(300)	(166)	(150)	(200)	(50)
	%	%	%	%	%	%
My own research						
A lot	71	71	67	62	76	72
A little	27	26	29	35	24	28
Total positive	98	97	96	97	100	100
Not at all	2	3	4	3	_	_
A company's or fun	ds' annual repor	t				
A lot	43	45	44	47	36	46
A little	51	47	46	47	59	52
Total positive	94	82	90	93	95	98
Not at all	6	8	10	7	6	2
A company's sustain	nability report					
A lot	42	46	43	44	36	38
A little	50	45	44	45	59	54
Total positive	92	91	87	89	95	92
Not at all	7	8	11	9	6	6
Advice from a finan	icial advisor					
A lot	50	53	51	63	37	46
A little	37	36	37	25	48	40
Total positive	88	90	89	87	85	86
Not at all	12	10	11	11	15	14
Investor briefings		<u>'</u>	'	'	'	
A lot	26	21	23	29	30	28
A little	58	55	52	63	58	58
Total positive	83	76	75	92	88	86
Not at all	_	_	_	_	_	_
Ratings agencies						
A lot	37	25	29	51	41	48
A little	47	52	49	40	46	40
Total positive	83	77	78	91	86	88
Not at all	15	21	20	9	14	10
A company's or fun	d's website					
A lot	18	17	21	17	20	24
A little	63	59	54	67	65	68
Total positive	81	76	75	84	85	92
Not at all	18	24	25	16	15	8
Investor newsletter	's					
A lot	15	14	16	12	20	14
A little	63	60	57	71	64	58
Total positive	79	74	73	83	84	72
Not at all	21	25	27	17	16	28
Media reports						
A lot	14	16	16	11	14	20
A little	64	59	61	65	69	68
Total positive	78	75	78	75	83	88
Not at all	21	24	22	25	18	10

	Total Sample	Total Public	Shareholders	Analysts, Advisors & Brokers	Directors/ CEOs/CFOs	Auditors
	(700)	(300)	(166)	(150)	(200)	(50)
	%	%	%	%	%	%
Advice from friends and family						
A lot	13	23	16	1	7	6
A little	59	61	66	43	67	70
Total positive	72	84	81	45	73	76
Not at all	28	16	19	55	27	22

11. Sources of social and environmental investment information

relied on 'a lot'



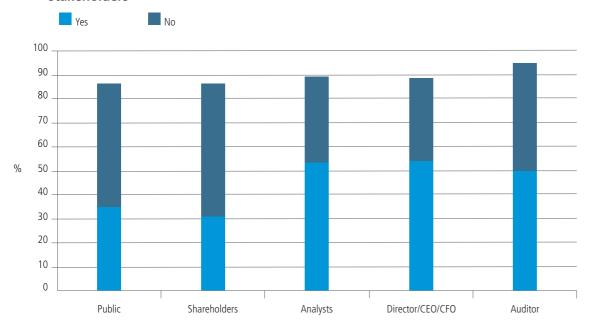
QUESTION 12: PERSPECTIVES ON SOCIAL AND ENVIRONMENTAL PRACTICES AND REPORTING BY AUSTRALIAN COMPANIES

"Finally, I am now going to read out some statements others have made about companies. As I do, please tell me, for each statement, whether you agree strongly, agree a little, neither agree nor disagree or disagree a little or strongly?"

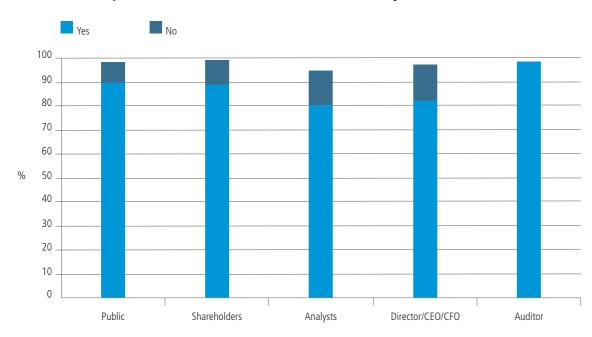
		Total Sample	Total Public	Shareholders	Analysts, Advisors & Brokers	Directors/ CEOs/CFOs	Auditors
		(700)	(300)	(166)	(150)	(200)	(50)
		%	%	%	%	%	%
A. Australian company directors have	Α	45	35	31	53	54	50
adequate regard for the interests of all stakeholders	D	43	51	55	36	34	44
B. Institutional investors should	Α	86	90	89	80	82	98
encourage better social and environmental practices from companies on behalf of the Australian community	D	10	8	10	14	15	-
C. Companies would be more	Α	92	96	94	89	88	94
sensitive to their social and environmental impacts if they were required to report on them	D	6	3	5	9	8	6
D. Companies' social and	Α	83	86	88	84	77	92
environmental information is only worthwhile if it is subject to independent audit	D	13	9	8	14	19	6
E. The Government should mandate	А	73	88	86	63	53	88
the reporting of companies' social and environmental practices	D	22	9	11	32	38	2
F. Small companies should be	Α	54	71	69	44	40	34
subject to the same social and environmental reporting requirements as large companies	D	40	25	28	49	55	46
G. Australian companies are better	Α	36	33	27	42	36	40
corporate citizens than overseas companies	D	18	23	25	13	17	10
H. Australia's current environmental	Α	48	41	37	51	58	50
and labour laws adequately regulate the activities of Australian companies	D	35	39	40	35	29	38
I. Companies social and	А	54	60	60	51	51	40
environmental reporting is just a public relations exercise	D	38	29	30	41	45	52

Note: A = Total Agree; D = Total Disagree.

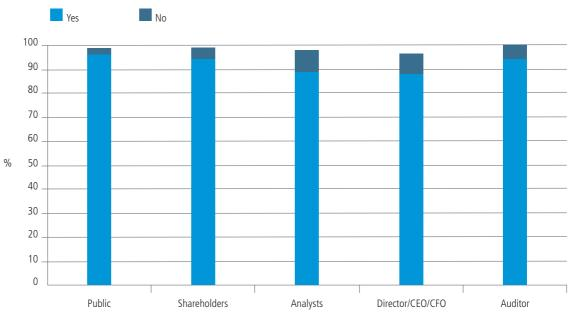
12A. Australian company directors have adequate regard for the interests of all stakeholders



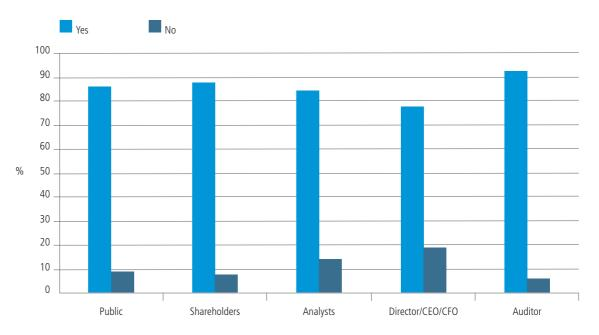
12B. Institutional investors should encourage better social and environmental practices from companies on behalf of the Australian community



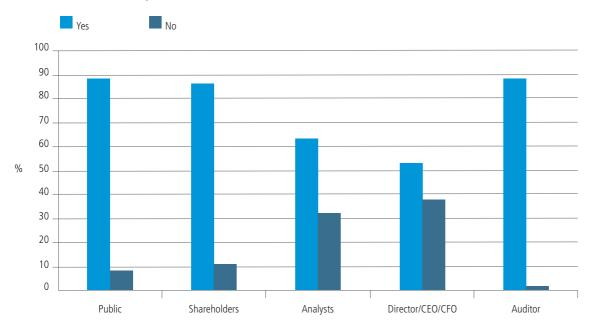
12C. Australian companies would be more sensitive to their social and environmental impacts if they were required to report on them



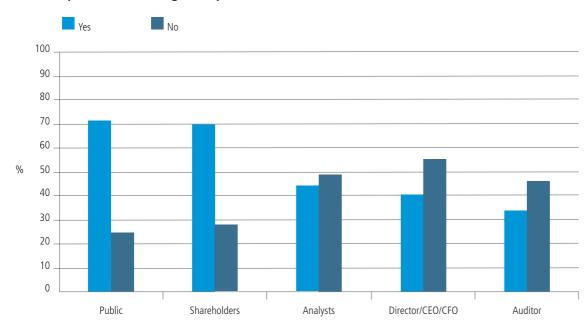
12D. Companies' social and environmental information is only worthwhile if it is subject to independent audit



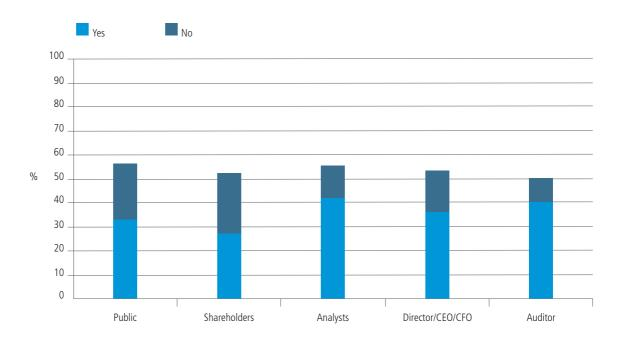
12E. The Government should mandate the reporting of companies' social and environmental practices



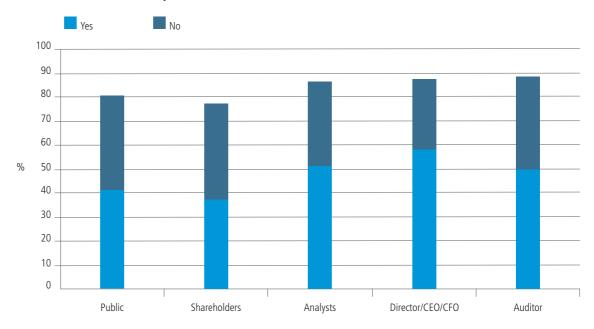
12F. Small companies should be subject to the same social and environmental reporting requirements as large companies



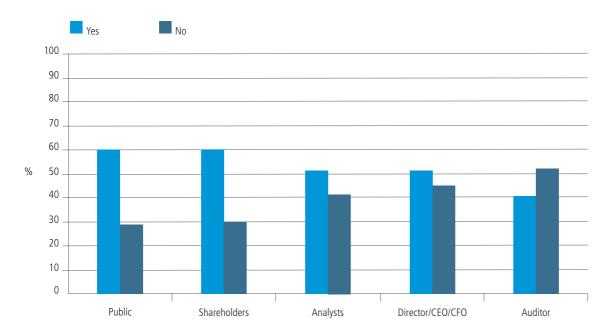
12G. Australian companies are better corporate citizens than overseas companies



12H. Australia's current environmental and labour laws adequately regulate the activities of Australian companies



121. Companies' social and environmental reporting is just a public relations exercise



DETAILED ANALYSIS OF SAMPLES

	Total Public (300) %
Gender	Total Public (500) %
Male	171
Female	129
	129
Age 18-24 years	14
25-34 years	45
35-44 years	81
45-54 years	66
55+ years	94
Employment Status	50
Self-employed	50
Employed full-time	139
Employed part-time	31
Home duties	9
Retired on a pension	27
Self-funded retiree	30
A student	8
Not employed at the moment	6
Occupation	
Middle/upper white collar	35
Lower white collar	100
Semi/skilled blue collar	40
Unskilled blue collar	45
Managerial Status	
Owner or chief executive	42
Senior Manager	26
In managerial position	45
An employee	107
Education	
Secondary not complete	19
Secondary complete	66
Trade qualification	31
Vocational or other qualification	30
Tertiary qualification	153
Hold share market investments	
Directly	83
As part of Managed Fund	56
In superannuation you fully control	44
All the above	18
None of the above	137
Location	
Melbourne	80
Sydney	80
Brisbane	60
Adelaide	40
Perth	40

Note: Don't knows and refusals not shown.

DETAILED ANALYSIS OF FINANCE PROFESSIONALS SAMPLES

	Financial Advisers, Analysts and Stockbrokers (150) %
Gender	
Male	129
Female	21
Age	
18-24 years	2
25-34 years	28
35-44 years	51
45-54 years	39
55+ years	30
Location	
Melbourne	45
Sydney	45
Brisbane	20
Adelaide	20
Perth	20

	Divertors CEOs and CEOs (Auditors (2EO) 9/
	Directors, CEOs and CFOs / Auditors (250) %
Gender	
Male	225
Female	25
Age	
18-24 years	1
25-34 years	21
35-44 years	68
45-54 years	92
55+ years	68
Location	
Melbourne	75
Sydney	75
Brisbane	50
Adelaide	25
Perth	25

CPA Australia

ABN 64 008 392 452

www.cpaaustralia.com.au

T 1300 73 73 73

National Office

CPA Centre Level 28, 385 Bourke Street

Melbourne, VIC 3000

Australian Capital Territory

T +612 6267 8585

New South Wales

T +612 9375 6200

Northern Territory

T +618 8981 2116

Queensland

T +617 3100 0100

South Australia

T +618 8232 3188

Tasmania

T +613 6281 8701

Victoria

T +613 9606 9606

Western Australia

T +618 9481 5944

China

Beijing

T +86 10 6641 7799

Shanghai

T +86 21 5292 5500 (ext 269)

Guangzhou

T +86 20 8335 5911 (ext 217)

Europe

T +44 20 7240 8266

Fiji

T +679 336 3968

Hong Kong China

T +852 2891 3312

Indonesia

T +62 21 726 2227

Malaysia

T +603 2698 8412

New Zealand

T +649 363 2775

Papua New Guinea

T +675 321 3644

Singapore

T +65 6836 1233

