PARLIAMENT HOUSE CANBERRA A.C.T. 2600 TEL: (02) 6277 3350 FAX: (02) 6277 3199

E-mail: clerk.sen@aph.gov.au

rc.let.17693

CLERK OF THE SENATE

17 May 2011

Ms Christine McDonald Secretary Finance and Public Administration Legislation Committee Parliament House CANBERRA ACT 2600

Dear Ms McDonald

ESTIMATES HEARING 23 MAY 2011 - DEPARTMENT OF THE SENATE

It has been a practice in the past to provide the Committee with regular updates about the costs and volume of activity of Senate Committees.

Please see attached information, tables and statistics of recent Committee activity, in the same format as previously provided for ease of comparison.

Yours sincerely

(Rosemary Laing)

SENATE COMMITTEE ACTIVITIES

REPORT TO THE FINANCE AND PUBLIC ADMINISTRATION LEGISLATION COMMITTEE – ESTIMATES MAY 2011

RECENT TRENDS

The following data shows trends and comparisons in the activities of Senate committees:

- The 42nd parliament experienced an increase in the total number of matters referred to committees, increasing from 234 in the 41st to 309 in the 42nd. So far in the 43rd Parliament (at 12 May 2011) there have been 83 matters referred to Senate standing committees. This compares to 68 matters referred after a similar period in the 42nd parliament and 56 in the 41st parliament
- The 42nd parliament also experienced an increase in the total number of committee reports tabled, rising from 396 in the 41st to 493 in the 42nd. Committee reports tabled thus far in the 43rd Parliament (at 12 May 2011) total 111. This compares to 101 reports tabled after a similar period in the 42nd parliament and 85 in the 41st parliament
- The busiest committees at any one time during the 42nd parliament were Economics (maximum of 14 references at one time) and Community Affairs (maximum of 14 references at one time). In the 43rd parliament, the Legal and Constitutional Affairs Committees have dealt with a maximum of 12 references at one time (in November 2010 and currently).
- So far in 2011, the Economics Committees have tabled 12 reports, the Legal and Constitutional Affairs Committees have tabled 10 reports and the Environment and Communications Committees have tabled 8 reports
- Currently, four select committees administered by the Senate are in operation (three Senate select committees and one joint select committee).

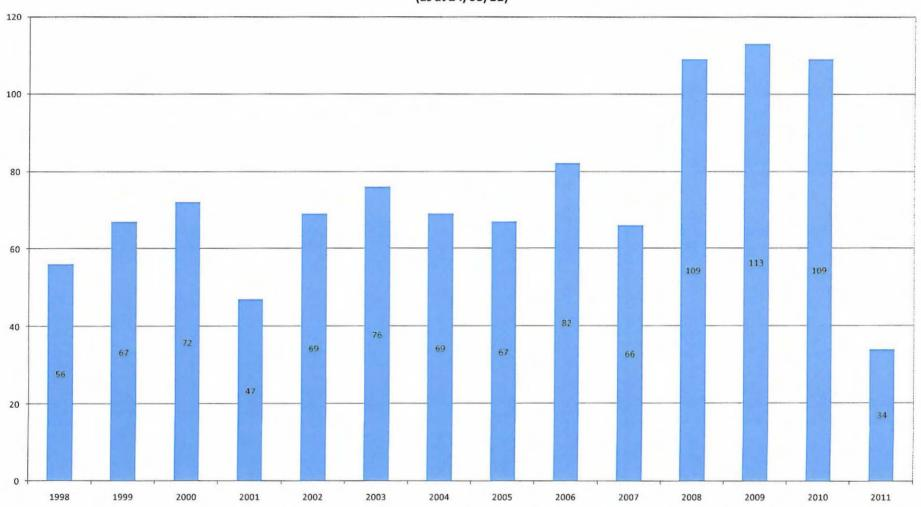
Staffing: the committee office FTE staffing level as at May 2011 is 57.

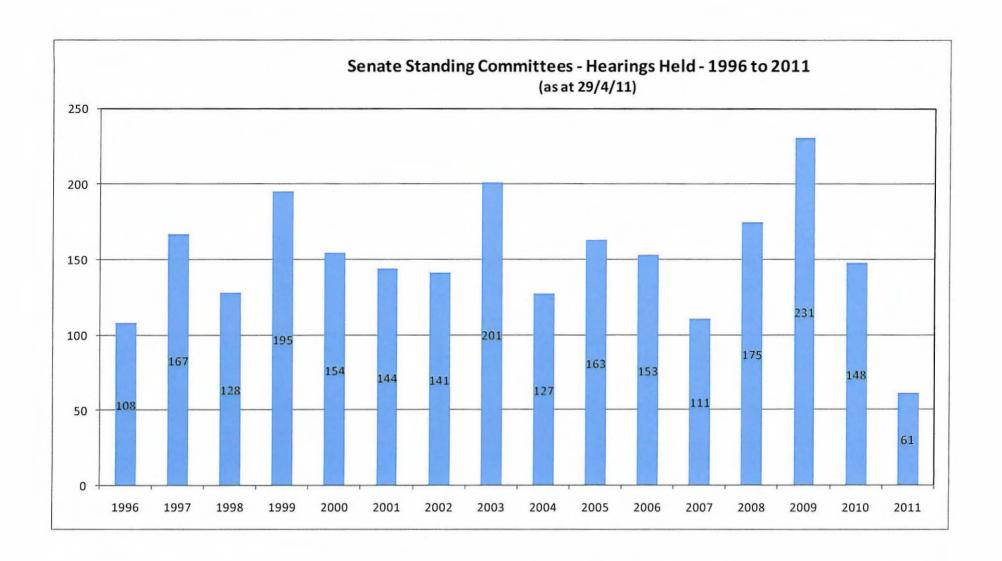
Recruitment: recruitment for all levels continues as required in the Committee Office to account for internal promotion, discretionary leave and related non-ongoing recruitment, retirement and resignation.

Budget 2010-11: operational costs for the Committee Office are not expected to exceed its allocation of \$6.5m.

Accessibility of on-line material to the vision impaired: the Environment and Communications References Committee has commenced a trial to convert to HTML a selection of submissions received by the committee for its inquiry into the status, health and sustainability of Australia's Koala population (report due 1 June 2011). The first batch of five submissions was sent and converted to HTML by Vision Australia in February. Four more have since been converted as well. The nine PDF submissions (or 31 pages) cost approx \$1000 to convert, at a rate of \$32.87 per page. Web traffic for these pages has been minimal. Feedback from interested groups has been sought. A final report on the trial will be provided to the Clerk at the conclusion of the 'koalas' inquiry.

Senate Standing Committees - Number of References 1998 to 2011 (as at 24/03/11)





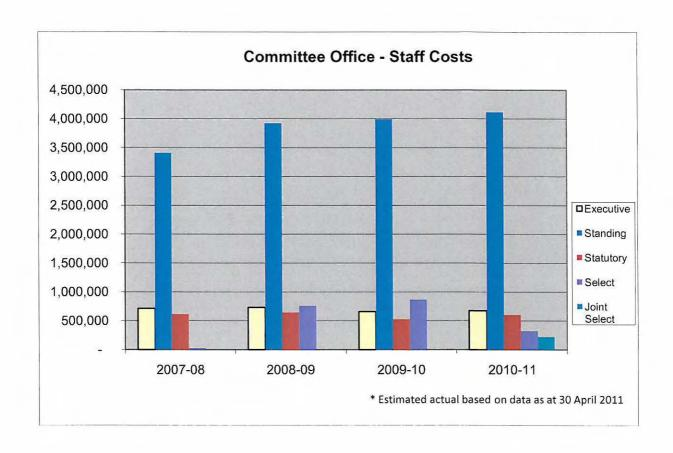
SUMMARY COMPARISON OF COMMITTEE COSTS BY CATEGORY - STANDING, SELECT AND JOINT COMMITTEES - 2007-08 TO 2010-11

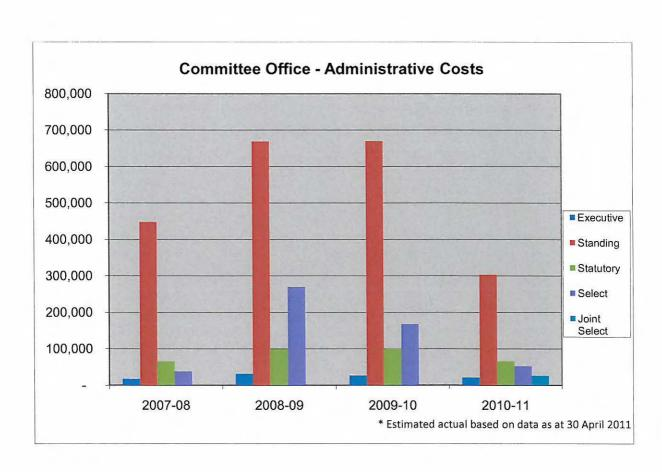
Expenses	2007-08	2008-09	2009-10	2010-11*
Executive				
Staff Costs	714,464	730,947	659,811	676,390
Administrative Costs	17,157	31,330	26,418	21,479
Total Expenses	731,621	762,277	686,228	697,869
Standing				
Staff Costs	3,407,126	3,923,416	3,992,496	4,115,347
Administrative Costs	447,673	668,702	669,917	303,551
Total Expenses	3,854,799	4,592,119	4,662,413	4,418,898
Statutory				
Staff Costs	615,606	644,454	525,235	603,721
Administrative Costs	65,186	99,420	100,171	65,731
Total Expenses	680,792	743,874	625,407	669,453
Select				
Staff Costs	25,532	758,461	867,248	323,357
Administrative Costs	38,237	269,857	167,829	52,387
Total Expenses	63,770	1,028,318	1,035,077	375,745
Joint Select				
Staff Costs	-	-	-	220,807
Administrative Costs	-	-	-	26,083
Total Expenses	-	7	-	246,890
Total Program Expense	5,330,982	7,126,588	7,009,125	6,408,855

^{*} Estimated actual to 30 June 2011 calculated at 30 April 2011

Staff costs - the salaries of Senate staff working within the secretariat.

Administrative costs – includes advertising inquiries, refreshments at hearings, hire of hearing venues, flights and aircraft charters to attend hearings, printing etc.





SUMMARY COMPARISON OF COMMITTEE COSTS BY INDIVIDUAL COMMITTEE – 2007-08 TO 2010-11

Standing Committees	2007-08	2008-09	2009-10	2010-11*
Standing Committees				
Community Affairs				
Staff costs	489,755	525,651	536,769	573,804
Administrative costs	97,406	111,546	115,247	46,120
Economics				
Staff costs	410,767	555,361	565,300	658,814
Administrative costs	60,158	111,257	110,497	51,600
Education, Employment and V	Vorkplace Relation	8		
Staff costs	408,032	482,181	439,807	405,456
Administrative costs	54,709	86,450	64,630	24,638
				2007/10
Environment and Communica				
Staff costs	394,281	356,511	529,487	520,675
Administrative costs	52,004	82,848	61,272	41,818
Finance and Public Administra	ation			
Staff costs	372,210	453,016	420,888	395,243
Administrative costs	47,858	71,230	60,047	17,988
Foreign Affairs, Defence and T	Γrade			
Staff costs	458,756	478,792	493,891	444,214
Administrative costs	39,994	47,669	52,654	29,326
Legal and Constitutional Affai	ine			
Staff costs	449,170	604,366	600,090	665,519
Administrative costs	50,624	66,976	98,322	44,054
				,
Rural Affairs and Transport				
Staff costs	424,154	467,538	406,264	451,622
Administrative costs	44,921	90,726	107,246	48,00
Statutory Committees				
Joint Comm on Corporations	and Financial Serv	rices		
Staff costs	266,934	313,276	240,863	260,473
Administrative costs	29,641	31,358	46,502	26,892
Law Enforcement/Aust Comm	1 for Law Enforcer	nent Integrity		
Staff costs	348,672	331,178	284,372	343,24
Administrative costs	35,545	68,062	53,670	38,840

Llas Camarita	2007-08	2008-09	2009-10	2010-11*
Select Committees				
Agricultural and Related Industri Staff costs	346	63,754	146,829	40,910
Administrative costs	12,815	21,061	29,732	10,893
Administrative costs	12,013	21,001	29,132	10,693
State Government Financial Man				
Staff costs	578	348	-	
Administrative costs	10,627	7,376	-	-
Scrutiny of New Taxes				
Staff costs		-	-	57,219
Administrative costs	-	-	-	11,488
Housing Affordability in Australi	a			
Staff costs	23,042	1,959	-	
Administrative costs	13,597	4,027	-	
Regional & Remote Indigenous C	ommunities Sel	ect Committee		
Staff costs	1,567	220,945	284,081	98,38
Administrative costs	1,198	79,925	59,819	4,09
Reform of the Australian Federat	ion			
Staff costs	-	-:	3,746	43,43
Administrative costs	-	-	53	9,56
Fuel & Energy				
Staff costs	-	255,246	296,814	83,41
Administrative costs	-	79,652	30,468	16,32
National Broadband Network				
Staff costs	-	172,174	137,092	
Administrative costs	-	41,340	38,158	1
Select Committee on Men's Healt	th			
Staff costs	_	29,268	-395	
Administrative costs	-	11,258	461	
Select Committee on Climate Pol	icv			
Staff costs	-	14,767	-919	
Administrative costs		25,218	9,138	
oint Select Committees				
Gambling Reform				
Staff costs	_	-	1	220,80
Administrative costs		- 2	_	26,08

	2007-08	2008-09	2009-10	2010-11*
Christmas Island Tragedy				
Staff costs	-		a=	N=
Administrative costs	-	:=	-	
Committees Executive	731,621	762,277	686,228	697,869
Total Committees	5,330,982	7,126,588	7,009,125	6,408,855

^{*} Estimated actual to 30 June 2011 calculated at 30 April 2011

Staff costs - the salaries of Senate staff working within the secretariat.

Administrative costs – includes advertising inquiries, refreshments at hearings, hire of hearing venues, flights and aircraft charters to attend hearings, printing etc.

