



Telephone: 02 6155 1303

Fax: 02 6155 1349

December 2008

Committee Secretary
Joint Committee of Public Accounts and Audit
PO Box 6021, Parliament House
CANBERRA ACT 2600

Dear Committee Secretary

I am writing in relation to Centrelink's appearance at the Committee hearing of 12 November 2008 into the review of the Australian National Audit Office (ANAO) Audit Report:

• 42 of 2007-2008 Management of Customer Debt (Human Services Portfolio).

At the hearing Centrelink took a number of questions on notice. The summary of responses to these questions is at Attachment A. Attachments B to \underline{E} provide more detailed tables of information for the Committee.

I trust this information is helpful to the Committee. If you require more information please contact:

- Peter Cotterill on the above number or
- Gary Rees on (02) 61551270.

Yours sincerely

Carolyn Hogg Deputy Chief Executive Officer Centrelink

RESPONSES TO QUESTIONS AT HEARING

Page 4 – Breakdown of debt base by payment type.

Please see the table at Attachment B. Note that total debt includes all Centrelink debt; 'benchmark' debt excludes debt from Family Allowance reconciliation payments. The ANAO audit on Centrelink customer debts *only* considered 'benchmark' debt. 'Benchmark' debt includes 'lump sum' one-off payments.

Page 4 – Number and percentage of the overall debt base (broken down into each category) that are lump sum debts.

In the 2007-8 Financial Year, \$3.1m was raised for debts from 'lump sum' payments. This represents 0.17% of the total Centrelink debt raised for the financial year. The amount owing from 'lump sum' payments at 30 June 2008 was \$1.7m, which represents 0.07% of the total Centrelink debt base. Comprehensive debt data for previous financial years is not available.

Family Tax Benefit (FTB) A and B and Child Care Benefit may also be paid in 'lump sums', but these are a customer's regular fortnightly entitlements rolled in a single annual payment at the customer's request. Any debt from this entitlement would not be recorded as a 'lump sum' debt.

Page 5 – What is the average time that elapses between an overpayment start date and the debtor being notified of their debt

For non-automated benchmark debt in 2007-8, the average (mean) time from when a debt is identified to the date a debtor is notified of that debt is 17 days.

Research into non-automated benchmark debt has also established that for 2007-8

- Mean* number of days from the start of an inaccuracy* resulting in a debt to notifying a debtor of that debt = 173.5 days
- Median* number of days from the start of an inaccuracy* resulting in a debt to notifying a debtor of that debt
 = 33 days

Page 6 – Breakdown of debt over 4 years in age, including recovery of that debt.

Please see the table at attachment C. Data shows 65% of Centrelink 'benchmarked' debt over 4 years old is under recovery.

Page 7 – Have past lump sum bonuses been used to recover debts, and if so, which ones?

No lump sum one-off payments made by Centrelink since 2002 have been withheld to recover Centrelink debts. The exception to this is where a customer directly contacts Centrelink to request that this occurs.

^{*}Where mean is the average of all values and median is the middle value of all numbers.

[#] The start of the inaccuracy can be earlier than the date Centrelink detected the debt.

Page 9 – How many real estate valuations does Centrelink conduct?

In the last financial year, Centrelink has undertaken the following valuations through the Australian Valuation Office (AVO):

Year	Non-visual Assessments	Roadside Assessments	Full valuation Assessment	TOTAL
2007-08	19,517 (26%)	54,336 (72%)	1,181 (2%)	75,034

Note that a customer's own home is generally exempt as an asset and would not be subject to a valuation.

Page 12-13 – How is Centrelink identifying and adopting new and better work practices?

Centrelink is analysing Random Sample Survey data to identify incorrect payments and practices. New and better work practices are then developed to address the issue(s). Outcomes will be measured against future Random Sample Survey results.

Page 15 – What are the causes of Age Pension debts over \$20,000?

Please see the paper provided to you by the Department of Families, Housing, Community Services and Indigenous Affairs (FaHCSIA) that contains this information.

Page 16 – Breakdown of the debts waived, by reason.

\$67m of Centrelink debt was waived in 2007-8. Please see Attachment D for a detailed break down of the reasons. Waiving either all or part of a debt is a permanent bar to recovery.

Page 17 – Breakdown of the debts written off under Section 1236 of the Social Security Act 1991, by reason.

A write off under the Social Security Law refers in practice to either *temporarily* suspending recovery e.g. until a customer's current address is found, or ceasing recovery *permanently* e.g. a customer is deceased and there is no estate. Debts referred to mercantile agents for recovery are included as temporarily written-off debts as Centrelink is not attempting to recover the debt at this point. \$491m of Centrelink debt was *temporarily* written off and \$24m permanently written off for the 2007-8 financial year. Please see Attachment D for a full break down of figures.

Page 21 – What is the current value of outstanding customer debt, and the number of Centrelink customers with outstanding debt?

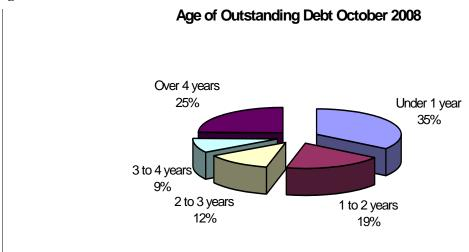
Please see Attachment E

ATTACHMENT B

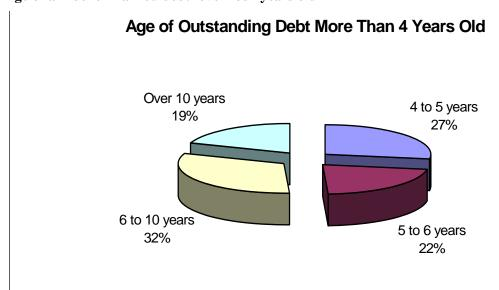
Outstanding Debt by Payment Group				
Customer Payment Group	Outstanding 1 JULY 2007		Outstanding 30 JUNE 2008	
	No. Debts	Balance (\$m)	No. Debts	Balance (\$m)
TOTAL DEBT	1,252,716	2,107.5	1,238,721	2,267.6
Benchmark Debt (as per ANAO audit)	959,453	1,402.0	968,718	1,522.9
Age Pension	28,356	84.9	29,723	95.8
Age Pension Related Payments	691	2.5	627	2.3
Disability Support & Sickness Allowance	61,118	164.3	66,055	178.2
Disability & Sickness Related Payments	16,585	39.0	18,352	42.2
Newstart Allowance	372,495	342.9	368,008	354.5
Newstart Related Payments	7,102	26.8	5,518	25.3
Youth Jobseeker	43,646	30.6	47,303	28.8
Youth Student, Apprentice & Austudy	112,925	161.8	104,664	160.4
Abstudy	18,149	26.6	17,070	25.4
Assistance to Isolated Children	644	0.5	617	0.5
Youth & Student Related Payments	7,225	6.3	6,035	5.3
Family Tax Benefit	96,673	55.1	102,334	60.4
Childcare Assistance	1,053	14.1	1,033	14.4
Family Related Payments	5,575	13.6	4,452	12.7
FAO Reconciliation	293,263	705.5	270,003	744.6
Parenting Payment	174,282	358.6	184,636	443.2
Parenting Related Payments	4,744	42.0	4,003	39.4
Special Circumstance	6,227	25.0	6,172	26.0
Recovered on Behalf of Other Agencies	1,770	5.8	1,934	6.6
Other	193	1.8	182	1.6

Source: Debt Management Information System (DMIS)

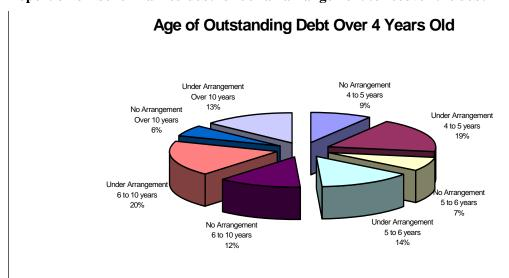
Age of all 'benchmarked' debt



Age of all 'benchmarked debt' over four years old



Proportion of 'benchmarked debt' under an arrangement to recover the debt



ATTACHMENT D

Waiver Reasons Period 01 JUL 2007 to 30 JUN 2008				
Waiver Reason \$\$ Value Number				
Notional Entitlement to Family Allowance	9	1		
Underestimate of Assets	294,903	500		
Extreme and Unusual Circumstances	9,478,613	2,946		
Judgement Interest	82	1		
Penalty Interest	1,218	2		
Discount Present Value	318,454	109		
Administrative Appeals Tribunal Settlement	814,761	415		
Notional Entitlement to Parenting	27,611	16		
Less than Fifty Dollars; not cost effective to recover	14,108,881	866,899		
System Error	5,639,636	8,594		
Clerical Error	34,352,080	32,368		
FTB Transitional Waiver	880,732	1,314		
Child Care Transitional Waiver	885,507	2,264		
Class of Debts (Instrument 1237AB)	192,084	20		
Waiver under the Financial Mgt Act	3,440	5		
Other	3,403	1		
All Reasons	67,001,413	915,455		

Source: Debt Management Information System (DMIS)

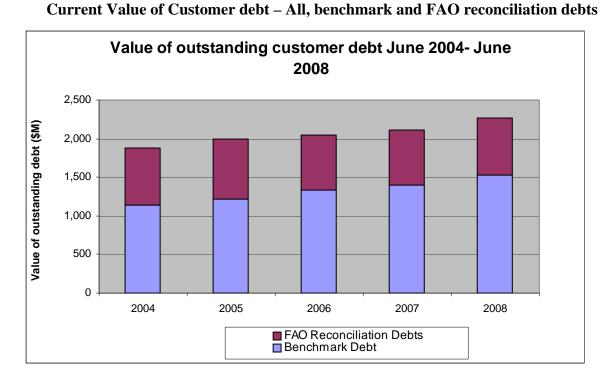
Permanent Write-Off Reasons Period 01 JUL 2007 to 30 JUN 2008				
Write-off Reason	\$\$ Value	Number		
Outcome of Review	16,669	1		
Written off at Data Conversion	1,538	1		
Deceased – None or Insufficient Estate	14,488,208	9,049		
Irrecoverable at Law	1,726,744	112		
Statute Barred	3,951,615	11,458		
Bankruptcy Discharged	3,973,687	2,152		
All Reasons	23,798,459	22,773		

Source: Debt Management Information System (DMIS)

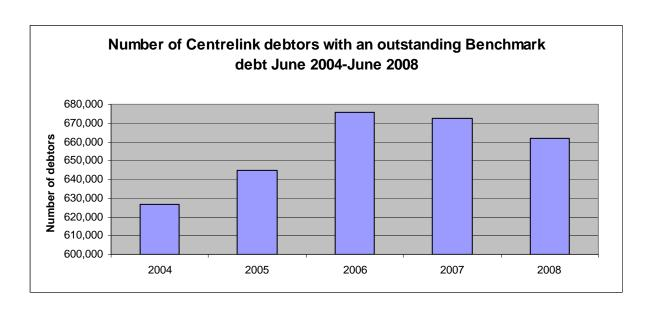
Temporary Write-Off Reasons Period 01 JUL 2007 to 30 JUN 2008				
Write-off Reason	\$\$ Value	Number		
Whereabouts Unknown (may include manual referral to Mercantile Agents)	10,615,446	3,054		
Not Cost Effective (may include manual referral to Mercantile Agents)	119,294,760	149,731		
In Prison	11,368,053	7,199		
Bankruptcy	7,728,591	2,193		
Short-Term Hardship	20,634,688	13,040		
Outcome of Review	8,362,819	1,549		
Debtor Overseas	2,878,262	893		
Debtor Deceased	3,996,776	1,186		
Automatic Referral to Mercantile Agents	295,544,917	195,274		
Non-Lodger Separated	9,777,027	1,661		
Overseas Appeal	14,070	6		
Proceeds of Crime	562,206	17		
Other	263,783	128		
All Reasons	491,041,394	375,931		

Source: Debt Management Information System (DMIS)

ATTACHMENT E



Number of Centrelink debtors with a 'benchmark' debt



Source: Centrelink Debt Management Information System