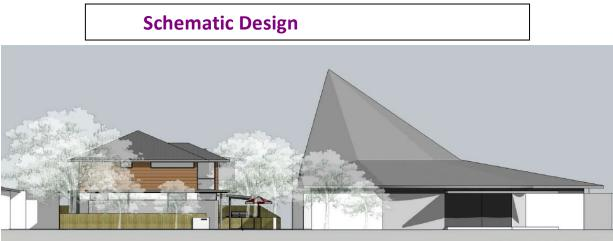
Attachment 1 CLA Cloverleaf Model Project



Accommodation for people with disabilities and the NDIS Submission 11 - Attachment 1

Page | 1



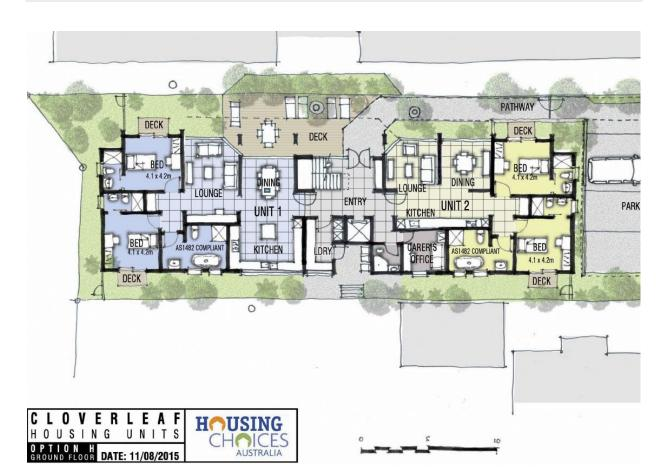
EAST (STREET) ELEVATION



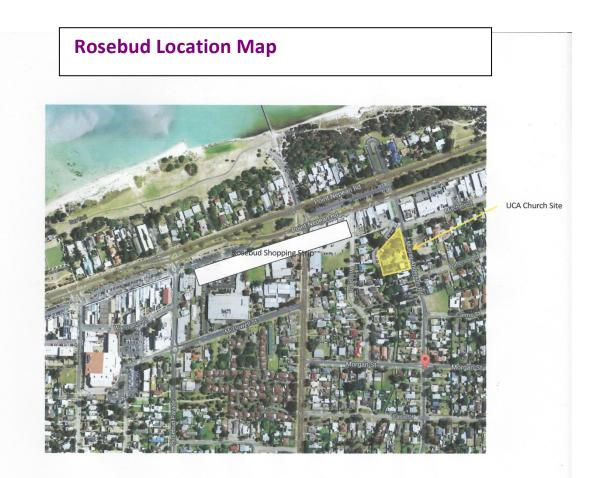


Accommodation for people with disabilities and the NDIS Submission 11 - Attachment 1

Page | 2







CLOVERLEAF

Home is Community

Community response to the crisis facing aging carers

End of Document