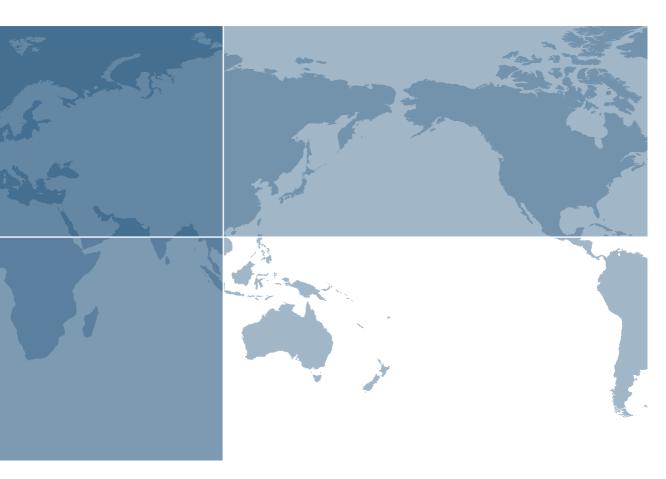
DEPARTMENT OF FOREIGN AFFAIRS AND TRADE

ANNUAL REPORT 09 10



ISSN 1032-2019 ISBN 978-1-921612-38-1 (volume 1) ISBN 978-1-921612-39-8 (volume 2) ISBN 978-1-921612-40-4 (two-volume set) ISBN 978-1-921612-41-1 (volume 1 online) ISBN 978-1-921612-42-8 (volume 2 online)

© Commonwealth of Australia 2010

Copyright information

This work is copyright. Apart from any use as permitted under the *Copyright Act 1968*, no part may be reproduced by any process without prior written permission from the Commonwealth.

Requests and inquiries concerning reproduction and rights should be addressed to the Commonwealth Copyright Administration, Attorney-General's Department, National Circuit, Barton ACT 2600, or posted at http://www.ag.gov.au/cca.

Acknowledgments

Executive Editor Lara Nassau
Coordinating Editor Eric Spry
Assistant Editor Stephen Dietz

Editorial Consultant Longueville Media/Jo Marshall

Indexer Michael Harrington

Internet websites

http://www.dfat.gov.au/dept/annual_reports http://www.ausaid.gov.au/publications

Contact

Inquiries about the annual report are welcome and should be directed to:

Director, Corporate Planning Section Executive, Planning and Evaluation Branch Department of Foreign Affairs and Trade R G Casey Building, John McEwen Crescent Barton ACT 0221

Phone 02 6261 3299 Fax 02 6261 3541

Email editor.annualreport@dfat.gov.au

Design and typesetting by ZOO Advertising

Printing by Blue Star Print



Australian Government

Department of Foreign Affairs and Trade

Secretary

Telephone: 02 6261 2472 Facsimile: 02 6273 2081

23 September 2010

The Hon Kevin Rudd MP Minister for Foreign Affairs

The Hon Dr Craig Emerson MP Minister for Trade

Dear Minister

It is my pleasure to present to you the Annual Report of the Department of Foreign Affairs and Trade for the financial year 2009-10.

The report has been prepared pursuant to section 63 of the Public Service Act 1999 and in accordance with the Requirements for Annual Reports as approved by the Joint Committee of Public Accounts and Audit. Subsection 63(1) of the Public Service Act 1999 requires that, after the end of the financial year, the Secretary of a department must give a report to ministers on the department's activities for presentation to the Parliament.

The report has again been divided into two volumes. Volume 1 is the report of the Department of Foreign Affairs and Trade (DFAT) proper and Volume 2 is the report of AusAID (Australian Agency for International Development). This division reflects the distinctive nature of the work of the two organisations and assists readers to locate more readily the information they seek.

In presenting the Annual Report, I take the opportunity to acknowledge my predecessor, Mr Michael L'Estrange, who left the Department on 21 August 2009 and Ms Gillian Bird, who acted as Secretary between 22 August 2009 and 12 January 2010. I also acknowledge the Hon Mr Stephen Smith MP, Minister for Foreign Affairs and the Hon Mr Simon Crean MP, the Minister for Trade, during the reporting period. I also thank my colleagues in DFAT and AusAID for their professionalism and dedication in advancing Australia's international interests over the past year.

Yours sincerely

Dennis Richardson

CONTENTS (VOLUME 1)

Letter of transmittal	iii
Guide to the report	viii
Section 1: Overviews	1
Secretary's Review	3
Departmental overview	11
Section 2: Performance reporting	19
Outcome 1: The advancement of Australia's international strategic, security and economic interests including through bilateral, regional and multilateral engagement on Australian Government foreign and trade policy priorities	20
Program 1.1: Foreign Affairs and Trade operations	22
Program management (advocacy and protection of Australia's interests)	26
1.1.1 North Asia	26
1.1.2 South-East Asia	35
1.1.3 Americas	43
1.1.4 Europe	52
1.1.5 South and West Asia, Middle East and Africa	61
1.1.6 Pacific	72
1.1.7 Bilateral, regional and multilateral trade negotiations	80
1.1.8 trade development and policy coordination	92
1.1.9 International organisations, legal and environment	100
1.1.10 Security, nuclear disarmament and non-proliferation	110
Program management (services to other agencies)	117
1.1.11 Services to other agencies in Australia and overseas (including Parliament, state representatives, business and other organisations)	117
Program management (services to diplomatic and consular representatives)	122
1.1.12 Services to diplomatic and consular representatives in Australia	122
Program management (public information services and public diplomacy)	125
1.1.13 Public information services and public diplomacy	125
Program 1.2: Payments to international organisations	143
Administered item: Payments to international organisations	143
Program 1.3: Public information services and public diplomacy Administered items:	144
Shanghai World Expo (Special Account)	144
Australia Network	144
International relations grants	144

Pr	ogram 1.4: Other administered items	146
	ministered items:	
	yments to CAC Act bodies—EFIC	146
Ot	ner	146
se	tcome 2: The protection and welfare of Australians abroad and access to cure international travel documentation through timely and responsive travel vice and consular and passport services in Australia and overseas	148
		150
	ogram 2.1: Consular services (departmental) ogram management (consular)	151
Pr	ogram 2.2: Passport services (departmental)	163
	ogram management (APO)	164
	ogram 2.3: Consular services (administered) ministered item:	169
Со	nsular services (TELs and CES)	170
	ogram 2.4: Passport services (administered) ministered item:	171
Sp	ecial Appropriation FMA Act, 1997 s28 (A)1	171
the	tcome 3: A secure Australian Government presence overseas through e provision of security services and information and communications chnology infrastructure, and the management of the Commonwealth's overseas used estate	172
	ogram 3.1: Other departmental	174
	ogram management (security and IT)	175
		181
	ogram 3.2: Overseas property ecial account, Overseas Property Account—Finance determination 2002–01 (D)	182
Se	ection 3: Corporate management and accountability	187
Ov	erview	189
Со	rporate governance	189
	ternal scrutiny	194
	anagement of human resources	198
Ma	anagement of financial resources	204
Se	ection 4: Appendices	209
1	Ministerial responsibilities	211
2	Staffing overview	213
3	Agency resource statement and outcome resource summaries	220
4	Occupational health and safety	224
5	Freedom of information	226
6	Inquiries by parliamentary committees	237
7	Matters before courts and administrative tribunals	240

DFAT ANNUAL REPORT 2009-2010

8 Ecolog	ically sustainable developmentand environmental performance	243
9 Purchaser–provider arrangements		
10 Advertising and market research		
11 Grants	and contributions	249
12 Consul	tancy services	252
13 List of	sponsors	255
14 Summa	ary of the overseas network	259
Section	5: Financial statements	267
Independe	nt auditor's report	269
Statement	by the Chief Executive and Chief Finance Officer	271
Financial s	statements	272
Notes to a	nd forming part of the financial statements	285
Section	6: Glossaries and indexes	353
Glossary	of terms	354
Glossary of acronyms and abbreviations		356
List of req	uirements	360
Index		363
List of Fig	ures	
Figure 1.	Executive structure	13
Figure 2.	Location of Australia-based staff	14
Figure 3.	Outcomes and programs framework	15
Figure 4.	Portfolio outcomes structure	16
Figure 5.	Australia's trade in goods and services with Japan	28
Figure 6.	Australia's trade in goods and services with China	31
Figure 7.	Australia's trade in goods and services with Taiwan	31
Figure 8.	Australia's trade in goods and services with the Republic of Korea	32
Figure 9.	Australia's trade in goods and services with ASEAN	42
Figure 10.	Australia's trade in goods and services with the United States	43
Figure 11.	Australia's trade in goods and services with the European Union	53
	Australia's trade in goods and services with New Zealand	74
•	Direction of Australia's exports	81
Figure 14.	Travel documents issued	166

List of Tables

Table 1.	Transition from outcomes and outputs to an outcomes and programs framework	х
Table 2.	Australia's trade in goods and services with North Asian economies	27
Table 3.	Australia's trade in goods and services with South-East Asia	36
Table 4.	Australia's trade in goods and services with the Americas	49
Table 5.	Australia's trade in goods and services with Europe	60
Table 6.	Australia's trade in goods and services with countries in South Asia and the GCC	62
Table 7.	Requests processed under the Freedom of Information Act 1982	139
Table 8.	Requests assessed under the Archives Act 1983	140
Table 9.	Consular services provided to Australian travellers	162
Table 10.	Employees by classification, gender and location	213
Table 11.	Ongoing and non-ongoing employees, full-time and part-time	214
Table 12.	Employees by categories of employment	214
Table 13.	Senior executive service by level and location	214
Table 14.	Senior executive service by gender	215
Table 15.	Senior executive service: gains and losses during the year	215
Table 16.	Senior executive service: inter-agency mobility during the year	215
Table 17.	Employees by location and gender	216
Table 18.	Employees covered by the Collective Agreement, Australian Workplace Agreements and Section 24(1) Determinations under the	
	Public Service Act 1999	217
Table 19.	Performance bonus payments by level 2008–09	218
Table 20.	Performance bonus payments by level 2009–10	219
Table 21.	Agency resource statement 2009–10	220
Table 22.	Expenses and resources for outcome 1	221
Table 23.	Expenses and resources for outcome 2	222
Table 24.	Expenses and resources for outcome 3	223
Table 25.	Occupational health and safety statistics	225
Table 26.	Advertising and market research	248
Table 27.	Grants programs	249
Table 28.	Contributions to international organisations and peacekeeping operations	250
Table 29.	Consultancy services contracts	252
Table 30.	List of sponsors	255
Table 31.	Embassies, high commissions, consulates and multilateral missions	259
Table 32.	Consulates managed by Austrade	262
Table 33.	Consulates headed by honorary consuls	262
Table 34.	Places where Canada provides consular services to	
	Australian citizens	264
Table 35.	Places where Australia provides consular services to Canadian citizens	265

GUIDE TO THE REPORT

This is the Secretary's report to the Minister for Foreign Affairs and Trade on the performance of the Department of Foreign Affairs and Trade (Volume 1) and AusAID (Volume 2) during the financial year 2009–10. The report is prepared in accordance with the Department of the Prime Minister and Cabinet's *Requirements for Annual Reports*, as approved on behalf of the Parliament by the Joint Committee of Public Accounts and Audit on 23 June 2010.

Information and statistics, unless otherwise indicated, cover the financial year 2009–10, or relate to the situation as at 30 June 2010. All dollars are Australian unless otherwise specified.

GUIDE TO VOLUME 1

The report of the Department of Foreign Affairs and Trade (Volume 1) uses the same outcome–program structure as outlined in the *Portfolio Budget Statements 2009–10* for the foreign affairs and trade portfolio. This structure contains a number of changes from that used in 2008–09 following the transition from reporting on an outcomes and outputs framework to reporting on an outcomes and programs framework introduced in the 2009–10 Budget. The structure also incorporates revisions made to outcome statements under the Operation Sunlight Outcome Statements Review.

Table 1 on pages x–xi provides details of the transition from reporting in the 2008–09 financial year to reporting under the new structure.

The report includes a review of the department's performance in 2009–10 in relation to the deliverables and key performance indicators of its programs and their effectiveness in achieving planned outcomes. Readers will find the relevant objectives, deliverables and key performance indicators listed at the beginning of each program. Quantity measures have been included in reporting against some programs in tabular form where the information contributes to the overall reporting of the department's effectiveness in achieving planned outcomes.

We have included trade statistics covering services as well as goods. The latest goods and services trade statistics relate to calendar year 2009. They are not part of the department's performance reporting but are included as background information for the benefit of readers.

Section 1 contains:

- the Secretary's review for 2009–10
- the departmental overview, including:
 - role and functions
 - organisational structure
 - senior executive structure
 - outcomes and programs framework
 - portfolio structure.

Section 2 contains the department's outcome–program performance information reporting. In line with the *Portfolio Budget Statements 2009–10*:

- performance is reported by departmental program
- reporting addresses all deliverables and key performance indicators.

Section 3 reports on enabling services that do not appear under the program structure. It includes reporting on corporate governance, external scrutiny and management of human and financial resources.

Section 4 includes appendixes providing reports required under specific legislation and other useful additional information.

Section 5 contains the audited financial statements for 2009–10.

Section 6 contains glossaries and indexes.

Further information

Publications Portfolio Budget Statements 2009–10 and 2010–11

Portfolio Additional Estimates Statements 2009–10

Website http://www.dfat.gov.au

TABLE 1. TRANSITION FROM OUTCOMES AND OUTPUTS TO AN OUTCOMES AND PROGRAMS FRAMEWORK

2008-09 Financial year

Outcome 1: Australia's national interests protected and advanced through contributions to international security, national economic and trade performance and global cooperation.

Output 1.1: Protection and advocacy of Australia's international interests through the provision of policy advice to ministers and overseas diplomatic activity

Administered Items:	
Payments to CAC Act Bodies—EFIC	P 1.4
Other	P 1.4
Payments to International	
Organisations	P 1.2
Departmental Outputs:	
Program Management	P 1.1

Output 1.2: Secure government communications and security of overseas missions

Departmental Outputs:

Program Management P 3.2

Output 1.3: Services to other agencies in Australia and overseas (including Parliament, state representatives, business and other organisations)

Departmental Outputs:
Program Management P 1.1

Output 1.4: Services to diplomatic and consular representatives in Australia

Administered Items:
Other P 1.4

Departmental Outputs:

P 1.1

Program Management

2009-10 Financial year

Outcome 1: The advancement of Australia's international strategic, security and economic interests including through bilateral, regional and multilateral engagement on Australian Government foreign and trade policy priorities.

Program 1.1: Other Departmental	
Program Support:	
Program Management	
(Advocacy and Protection of	
Australia's Interests)	0 1.1
Program Management	
(Services to Other Agencies)	0 1.3
Program Management	
(Services to Diplomatic/	
Consular Representatives)	0 1.4
Program Management	
(Public Information Services	
and Public Diplomacy)	0 3.1

Program 1.2: Payments to International Organisations	
Administered Items: Payments to International	
Organisations	0 1.1

Program 1.3: Public Information Services and Public Diplomacy (Administered)
Administered Items: Shanghai World Expo (Special Account) 0 3.1
Australia Network 0 3.1
International Relations Grants 0 3.1

Program 1.4: Other Administered	
Administered Items: Payments to CAC Act Bodies—EFIC	0 1.1
•	
Other	0 1.4

Outcome 2: Australians informed about and provided access to consular and passport services in Australia and overseas.

Output 2.1: Consular and passport services

Administered Items:

Consular Services P 2.3

Special Appropriation FMA Act,

1997 s28 (A)1 P 2.4

Departmental Outputs:

Program Management P 2.1 & P 2.2

Outcome 2: The protection and welfare of Australians abroad and access to secure international travel documentation through timely and responsive travel advice and consular and passport services in Australia and overseas.

Program 2.1: Consular services (Departmental)

Program Support:

Program Management (Consular) 0 2.1

Program 2.2: Passport services (Departmental)

Program Support:

Program Management (APO) 0 2.1

Program 2.3: Consular services (Administered)

Administered Items:

Consular Services (TELs/CES) 0 2.1

Program 2.4: Passport services (Administered)

Administered Items:

2009-10 (above).

Special Appropriation FMA Act, 1997 s28 (A)1

Note: Outcome 3 for 2008-09 has been

integrated into the new Outcome 1 for

0 2.1

Outcome 3: Public understanding in Australia and overseas of Australia's foreign and trade policy and a positive image of Australia internationally.

Output 3.1: Public information services and public diplomacy

Administered Items:

Shanghai World Expo (Special Account) P 1.3 Australia Network P 1.3

International Relations Grants Program P 1.3

Departmental Outputs:

Program Management P 1.1

See above Program 1.3

See above Program 1.1

Outcome 4: Efficient management of the Commonwealth overseas owned estate.

Output 4.1: Property Management

Departmental Outputs:

Special Account Overseas Property P 3.2 – Finance determination 2002-01 (D)

Output 4.2: Contract Management

Departmental Outputs:

Special Account Overseas Property P 3

- Finance determination 2002-01 (D)

P 3.2

Outcome 3: A secure Australian Government presence overseas through the provision of security services and information and communications technology infrastructure, and the management of the Commonwealth's overseas owned estate.

Program 3.1: Other Departmental

Program Support:

Program Management (Security and IT) 0 1.2

Program 3.2: Overseas Property

Program Support:

Special Account Overseas Property 0 4.1 – Finance determination 2002-01 (D) & 0 4.2

Below The Minister for Foreign Affairs, Mr Smith, with the Indian Minister for External Affairs, Mr Somanahalli Mallaiah Krishna (left), and the Chinese Foreign Minister, Mr Yang Jiechi (right), at the East Asia Summit Foreign Ministers' Informal Consultations in Phuket, Thailand on 22 July 2009. Photo: Sukree Sukplang / Reuters / Picture Media

Below The then Prime Minister, Mr Rudd, at a press conference with United States Secretary of State, Mrs Hillary Rodham Clinton, at the State Department on 30 November 2009. Photo: Alex Wong / Getty Images News





Opposite The then Minister for Trade, Mr Crean, at a press conference with the Singaporean Minister for Trade and Industry, Mr Lim Hng Kiang, during a visit to Singapore for the APEC Ministers Responsible for Trade Meeting in July 2009.

Photo: Courtesy of Andrew West/Australian Trade Commission, Singapore



OVERVIEWS SECTION 1







OVERVIEWS

Secretary's review

Departmental overview



The Secretary, Mr Dennis Richardson AO. Photo: Michael Jensen

SECRETARY'S REVIEW

A fragile global economy and contractions in the gross domestic products of seven of Australia's top 10 trading partners provided a critical context for the Government's foreign and trade policy agenda over the last year.

The changing strategic landscape in East Asia, shaped by the rise of China, was a further important context for our work.

We pushed strongly through the G20, the World Trade Organization (WTO) and bilaterally for a coordinated global response to the economic crisis, to resist protectionist forces and to extend trade liberalisation. We continued to engage within multilateral forums on key issues, including counter-terrorism, non-proliferation, climate change and people smuggling. We engaged with partners on regional economic integration and regional architecture. We strengthened bilateral relations with regional partners and worked to enhance our engagement in Africa, Latin America and the Caribbean.

We continued to provide high-quality consular services to ever-increasing numbers of Australian travellers.

Enhancing key relationships

The department worked to enhance our strong relationship with the **United States (US)**, including on regional and global security, nuclear non-proliferation and promoting a coordinated response to the global economic crisis. We facilitated visits to Washington by the then Prime Minister, Mr Rudd, and the Minister for Foreign Affairs, Mr Smith, and hosted a senior US congressional staff delegation in Australia. The Australia-United States Ministerial Trade Talks, held in October 2009 in Washington, focused on multilateral and regional trade priorities, including the WTO Doha Round, the Trans-Pacific Partnership and Asia-Pacific Economic Cooperation (APEC).

We continued to work to further enhance our strong relationship with **Japan**. Mr Smith and the then Minister for Trade, Mr Crean, visited Japan and hosted a visit to Australia by Japanese Foreign Minister Mr Katsuya Okada. We advanced our bilateral strategic interests, including by concluding negotiations on cooperation between Australian and Japanese defence forces in areas such as peacekeeping and humanitarian assistance. Notwithstanding continuing differences on whaling, we coordinated closely with Japan on areas of mutual interest, such as climate change and disarmament. Our economic ties with Japan were strengthened through the inaugural Australia-Japan Trade and Economic Ministerial Dialogue. We continued negotiations on a free trade agreement.

Despite a number of bilateral challenges with **China**, we engaged constructively on key issues of common interest, including the international economy and the G20. A series of high-level visits to and from China, including by Chinese Executive Vice Premier, Mr Li Keqiang, and Vice President, Mr Xi Jinping, served to strengthen bilateral ties. We reinforced our already strong economic ties through the High-Level Economic Cooperation Dialogue and worked with Austrade to link Australian industry with opportunities in inland Chinese provinces. Negotiations with China on a comprehensive free trade agreement resumed after a long hiatus.

We worked to strengthen our economic and political relationship with the **Republic of Korea (ROK)** and to increase energy and resources exports. We continued negotiations on a free trade agreement. We strengthened strategic cooperation with the ROK through the conclusion of a revised bilateral agreement on enhanced global and security cooperation and worked cooperatively with the Department of Defence in responding to the sinking of the ROK navy vessel, the *Cheonan*.

Our strong ties with **Indonesia** were enhanced through the visit of Indonesian President, Dr Susilo Bambang Yudhoyono, in March 2010, during which he and Mr Rudd agreed that Australian and Indonesian leaders would meet annually, as would respective foreign and defence ministers. We continued to discuss an Economic Partnership Agreement and held two rounds of talks on consular issues. An Australia Indonesia Leadership Dialogue was established to foster education, media and business links.

We worked to strengthen relations with **Thailand**, including by advocating for further trade and investment liberalisation under the Thailand-Australia Free Trade Agreement.

We enhanced our close ties with **Singapore** on strategic and regional issues through the Singapore Australia Joint Ministerial Committee meeting and advanced bilateral economic cooperation by concluding the second review of the Singapore Australia Free Trade Agreement.

Our strong links with **Malaysia** were strengthened through the inaugural Australia Malaysia Foreign Ministers' Meeting, as well as through discussions on efforts to counter people smuggling and terrorism in the region.

We worked with the **Philippines** on counter-terrorism issues and held senior officials' mining talks.

We finalised the Comprehensive Partnership between Australia and **Vietnam** and advanced our bilateral economic interests, in particular in the areas of financial services, resources and infrastructure.

Our strong ties with **East Timor** were enhanced by the visit of East Timorese President, Dr José Ramos-Horta, to Australia in June 2010. In light of improved security, we decreased our deployment to the International Stabilisation Force. We reached agreement with East Timor for the development of the Kitan oil field in the Joint Petroleum Development Area. We continued discussions with East Timor on the development of the shared Greater Sunrise petroleum resource but have yet to resolve this issue.

We continued our efforts to promote political freedom in **Burma**. In October 2009, a DFAT official met Ms Aung San Suu Kyi – the first contact by an Australian official since 2003.

We strengthened our engagement with **Latin America and the Caribbean** through a program of ministerial visits to Argentina, Brazil, Chile, Cuba, Dominica, Mexico, Trinidad and Tobago and Uruguay and through the hosting of visits to Australia by the Foreign Ministers of Colombia and Cuba. Preparations to re-open our embassy in Peru later this year continued. We worked with the Department of Prime Minister and Cabinet to facilitate the signature of a Memorandum of Understanding establishing relations with the Caribbean Community (CARICOM) and further strengthened ties with CARICOM through Mr Smith's participation in the CARICOM Council for Foreign and Community Relations.

Following the entry into force of the Treaty of Lisbon, we supported Mr Smith's engagement with new **EU** leadership structures and advised the Government on the potential effect on our interests of the new powers acquired by the European Parliament. We led negotiations to strengthen the Australia-EU Partnership Framework. We worked to improve access to European markets through our hosting of the sixth Australia-EC Trade Policy Dialogue. We engaged with multilateral European organisations, including the Asia-Europe Meeting, and became an Asian Partner for Cooperation of the Organization for Security and Cooperation in Europe.

We reinforced enduring ties with the **United Kingdom (UK)** through two visits by Mr Smith and a visit by Mr Crean. We cooperated closely with the UK on G20 issues, our mutual commitment to Afghanistan as part of the ISAF mission and on climate change.

Ministerial and senior officials' talks with both **France** and **Germany** served to strengthen our relations with these key European partners.

We reinforced strong ties with New Zealand through two Closer Economic Relations (CER) Ministerial Meetings and a Foreign Ministers' meeting.

Despite damage to our bilateral relationship with **India** following the attacks on students in Australia, leaders agreed to elevate our bilateral relationship to the level of a strategic partnership. Through our Joint Declaration on Security and Cooperation, issued during Mr Rudd's visit to India, we committed to enhancing cooperation in areas of defence and security, economic engagement, energy, climate change, water resources and science. We supported an extensive program of ministerial visits to strengthen economic ties with India, our third-largest export market in 2009. Our public diplomacy efforts were directed at countering the negative impact of the student issue, but this is a long term project.

We facilitated the signing of a joint statement on cooperation with **Sri Lanka** on people smuggling.

The department broadened the Government's links with **Africa**. Mr Smith visited **South Africa** and agreed to annual bilateral foreign ministers meetings. We engaged with multilateral African organisations, including through a visit by Mr Smith to the headquarters of the Southern African Development Community in **Botswana** and through our announcement that we would open an embassy in Addis Ababa, **Ethiopia**, the headquarters of the African Union. We deepened economic ties through a visit by Mr Crean to South Africa, our largest trading partner in Africa. In collaboration with Austrade, we hosted major promotions in Perth and Cape Town of Australian mining expertise. We worked closely with AusAID to increase our development assistance to Africa. We continued to call for political reform in **Zimbabwe** and supported visits to Australia by reform-minded Zimbabwean ministers. As a member of the United Nations Peacebuilding Commission, we supported post-conflict reconstruction efforts in **Burundi** and **Sierra Leone**.

We worked to strengthen ties with the **Middle East** through senior officials' talks with **Egypt** and with the **Gulf Cooperation Council** and through the visits to Australia by the Foreign Minister of the **United Arab Emirates** and the Minister of Higher Education of **Saudi Arabia**.

We expanded our bilateral relationship with **Iraq** by implementing agreements in areas such as agriculture, education and border control and by holding inaugural senior officials' talks in Baghdad.

The department enhanced its cooperation with the **Pacific island countries** during Australia's term as Chair of the Pacific Islands Forum Leaders' meeting. We worked to strengthen development coordination in the region and Pacific policies on climate change.

Promoting trade and investment

We advanced Australian trade policy priorities through facilitating ministerial participation in key **multilateral economic forums**, including the G20, the WTO, the APEC forum and the Organisation for Economic Co-operation and Development (OECD).

To improve market access for Australian exporters, the department continued to work towards concluding the **WTO Doha Development Round** negotiations. We supported Mr Crean in his efforts, during a gathering of trade ministers in France and at the Cairns Group meeting in Uruguay, to build political will to resume negotiations.

The department coordinated an active schedule of bilateral and regional **free trade agreement (FTA)** negotiations, including with China, Japan, the Republic of Korea and Malaysia. Australia hosted the first negotiation round of the Trans-Pacific Partnership (a joint FTA with seven of our Asia-Pacific partners). We continued to work closely with other participants on the Pacific Agreement on Closer Economic Relations (PACER) Plus. We finalised a study with India on the feasibility of a bilateral FTA and oversaw the entry into force of the Agreement Establishing the ASEAN-Australia-New Zealand Free Trade Area.

The department worked to advance Australia's **export competitiveness**, including by working with Austrade to assist Australian businesses access foreign markets and by

working with the Export Finance and Insurance Corporation (EFIC) to facilitate access to trade finance for Australian exporters.

Strengthening multilateral and regional engagement

In support of the Government's policy of enhanced engagement with the multilateral system, we worked actively within the **United Nations** on key global challenges, including climate change, sustainable development issues, peace and security issues and human rights. We actively promoted Australia's candidacy for a seat on the UN Security Council for the 2013–14 term.

We continued to contribute to global efforts to combat **climate change** by supporting the Australian delegation to the UN Climate Change Conference in Copenhagen and working with the Department of Climate Change and Energy Efficiency to assist developing countries address climate change issues.

We worked to garner increased international support for **whale conservation** and provided legal advice to the Government on legal action against Japanese whaling in the International Court of Justice.

We supported participation by Mr Rudd and Mr Smith in the **Commonwealth Heads of Government Meeting (CHOGM)** in Trinidad and Tobago, a key outcome of which was the confirmation that Australia would host CHOGM in 2011. The Meeting will be held in Perth.

We worked to enhance our engagement with regional organisations. The **Asia Pacific community (APc) conference**, which the department hosted in December 2009, contributed to discussions on strengthening regional architecture. We worked to progress East Asian Summit priorities, including on economic integration and disaster response.

Enhancing national security

We continued our close cooperation with NATO in **Afghanistan**, including by working with other departments and agencies to provide additional diplomatic personnel to civil-military stabilisation efforts and by facilitating Mr Smith's participation, as well as that of Australia's Special Envoy for Afghanistan and Pakistan, at international meetings on Afghanistan.

With the aim of strengthening regional stability, we worked with other agencies to assist **Pakistan** with its defence, law enforcement and counter-terrorism capabilities and participated in the Friends of Democratic Pakistan group.

The department promoted **nuclear non-proliferation and disarmament**, a key Government objective, through our active participation in the Nuclear Non-Proliferation Treaty (NPT) Review Conference, the Conference on Disarmament (where Australia was one of the six Presidents) and the US-hosted Nuclear Security Summit. The final report of the International Commission on Nuclear Non-Proliferation and Disarmament (ICNND), commissioned by the Australian and Japanese Governments and presented in December 2009, advanced the nuclear policy debate and contributed to NPT Review Conference outcomes.

We chaired the Missile Technology Control Regime (MTCR), which worked to **prevent the proliferation of weapons of mass destruction** through the harmonisation of national export licences. We promoted the entry into force of the Comprehensive Nuclear-Test-Ban Treaty and assisted Mr Smith's participation in a CTBT conference in New York. We worked with AusAID on a new Mine Action Strategy, which will deliver \$100 million over the next five years to efforts to remove landmines, cluster munitions and other explosive remnants of war.

We urged **Iran** to comply with its international security obligations and urged the **Democratic People's Republic of Korea (DPRK)** to abandon its nuclear weapons program.

The department worked multilaterally, regionally and bilaterally to advance our **counter-terrorism** agenda, including by engaging APEC, the ASEAN Regional Forum and the Pacific Islands Forum to build regional counter-terrorism capacity and by working closely with Indonesia to counter violent extremism.

The department worked with regional partners in our effort to combat **people smuggling**. We coordinated a senior officials' meeting of the Bali Process Ad Hoc Group (aimed at developing regional responses to irregular migration in the Asia-Pacific) and assisted with the organisation of the Bali Process Workshop on Protection, Resettlement and Repatriation.

We continued to advance the Government's **national security** agenda and worked cooperatively with other departments on cyber, maritime and aviation security.

We enhanced dialogue on strategic issues with the US and Japan through Mr Smith's participation in the fifth **Trilateral Strategic Dialogue** Ministerial Meeting.

Enhancing consular and passport services

We continued to provide Australian travellers with high-quality consular service. We regularly updated our *smartraveller* public information campaign to assist Australians prepare for their travels. We continued to provide assistance to Australians overseas, including in geographically remote or politically unstable locations and in cases of natural disasters, accidents and international sporting events. We engaged in contingency consular planning for major events, such as the FIFA World Cup in South Africa.

Despite record demand for **passports**, we maintained an efficient passport service, with an average internal turnaround time for the production of travel documents of 4.1 days (well within the advertised commitment of ten working days). We increased resources dedicated to passport fraud and saw a corresponding increase in the number of fraud investigations.

Promoting a positive image of Australia

We worked to influence positively international opinion of Australia through an extensive public diplomacy program, involving visits by journalists, policy-makers, opinion-shapers and cultural leaders and through the production of public affairs material. We showcased Australian culture and industry through our participation in the Shanghai World Expo.

Portfolio agencies

Austrade advanced Australian trade and investment interests through the delivery of services to business, industry and governments. Austrade worked to enhance international competitiveness of industry by providing export and investment assistance. It also administered the Export Market Development Grants Scheme and worked with state and territory governments to attract foreign direct investment in key industries. During the year under review, Austrade worked closely with the Department of Employment, Education and Workplace Relations, and with the education sector, to prepare for the transfer of responsibility for international promotion of Australian education to Austrade from 1 July 2010.

In responding to the global recession, AusAID built partner country resilience and implemented targeted assistance programs. AusAID gave priority to generating employment and restoring growth; supporting delivery of basic services, such as health care and education; and protecting the vulnerable.

The Australian Government provided \$3.818 billion in Official Development Assistance (ODA) in 2009–10. Mr Smith reaffirmed the Government's commitment to increase ODA to 0.5 per cent of Gross National Income by 2015–16 to address poverty in the Asia-Pacific region and globally.

The Australian Centre for International Agricultural Research (ACIAR) worked towards poverty alleviation through food security research programs and projects, including major programs in eastern and southern Africa and the Pacific. ACIAR contributed to ongoing reform of the Consultative Group for International Agricultural Research (CGIAR), aimed at enhancing global agricultural productivity, and the management of increased investment in the CGIAR. ACIAR also worked on a number of joint initiatives with AusAID, including in Papua New Guinea, Indonesia, Cambodia and Pakistan.

Outlook

We will continue to support the Prime Minister, portfolio and other ministers in advancing the Government's foreign and trade policy agenda. We will manage our resources flexibly to meet changing priorities, although resource constraints continue to be a challenge.

The department will continue to advocate our interests multilaterally, including on issues such as the global economy and climate change. We will provide high-level support for the G20 through our overseas network. We will continue to support high-level advocacy of our UN Security Council candidacy for the 2013–14 term. We will maintain a focus on combating people smuggling, including through participation in the Bali Process on People Smuggling, Trafficking in Persons and Related Transnational Crime.

We will advance the Government's non-proliferation and disarmament agenda, including through promoting the outcomes of the Nuclear Non-Proliferation Treaty Review Conference and encouraging further ratifications of the Comprehensive Nuclear-Test-Ban Treaty. We will work with the United States and regional partners on counter-terrorism and other security issues.

The department will support efforts to progress the WTO Doha Round negotiations. We will continue to pursue trade liberalisation through multilateral, regional and bilateral forums and will continue to pursue outstanding FTA negotiations.

We will work to strengthen our relationship with the United States, including through the Australia–United States Ministerial consultations and bilateral visits. We will continue efforts to strengthen our strategic ties with key partners in North Asia and continue to enhance our strong links with South-East Asia. We will work to strengthen political, economic and strategic ties with key European partners and regional countries. The department will continue efforts to enhance our engagement with African, Latin American and Caribbean countries, including through the opening of embassies in Addis Ababa and Lima. We expect the numbers of Australians travelling overseas will continue to increase. The department will strengthen its consular preparedness and response capacity as a result. We also expect a growth in demand for passports and will work to continue to respond promptly to this demand, while increasing our vigilance on passport security.

Dennis Richardson

Secretary

DEPARTMENTAL OVERVIEW

Role and functions

The department is responsible for advancing the interests of Australia and Australians internationally. The department's staff in Canberra, in our state and territory offices and around the world work to achieve the department's three outcomes, outlined in our *Portfolio Budget Statements 2009–10* and presented in Figure 3 on page 15:

- the advancement of Australia's international strategic, security and economic interests including through bilateral, regional and multilateral engagement on Australian Government foreign and trade policy priorities
- the protection and welfare of Australians abroad and access to secure international travel documentation through timely and responsive travel advice and consular and passport services in Australia and overseas
- a secure Australian Government presence overseas through the provision of security services and information and communications technology infrastructure, and the management of the Commonwealth's overseas owned estate.

To support the achievement of these outcomes in a challenging international environment, the department deployed its staff and other resources in a targeted and flexible manner (see Section 3 for more information).



The Secretary and Deputy Secretaries of the Department of Foreign Affairs and Trade (as at 30 June 2010). L-R (seated) The Secretary, Mr Dennis Richardson AO, Deputy Secretary, Mr Ric Wells L-R (standing) Deputy Secretaries Mr Bruce Gosper, Dr Alan Thomas, Ms Gillian Bird Photo: Michael Jensen

Organisational structure

The Secretary and five deputy secretaries constitute the department's senior executive. Supported by a departmental executive, they manage the department and provide leadership on foreign and trade policy, consular and corporate issues. The senior executive shapes the values and culture of the department, promotes the highest professional standards of service to the Government and to Australia, and provides a fair and professionally rewarding working environment for staff.

The department's organisational structure is outlined in Figure 1. In Canberra, as at 30 June 2010, the department was made up of 14 divisions, as well as three branches, the Australian Passport Office, the Overseas Property Office, the Australian Safeguards and Non-Proliferation Office, the Shanghai World Expo 2010 Executive and the Australia Awards Secretariat.

The department manages an overseas network of 89 embassies, high commissions, consulates-general and multilateral missions (see Appendix 14 for more information). Each overseas post is attached to a parent division in Canberra. In addition to headquarters in Canberra, the department maintains offices in all Australian state and territory capital cities. These offices provide consular and passport services to the Australian community and liaison services to state and territory governments and Australian business. We also maintain a Passport Office in Newcastle and a Liaison Office on Thursday Island in the Torres Strait. Details of our offices in Australia are provided inside the back cover of this report.

The department also engages people overseas to act as honorary consuls. Honorary consuls provide consular assistance on behalf of the department to Australian travellers in locations where the Australian Government does not maintain other representation (see Appendix 14 for more information).

Australia Awards Secretariat (SAA)

Assistant Secretary

Jeff Roach

APEC Ambassador Deputy Secretary Ric Wells Dennis Richardson SECRETARY Deputy Secretary Bruce Gosper Deputy Secretary FIGURE 1. EXECUTIVE STRUCTURE (AS AT 30 JUNE 2010) Vacant **Deputy Secretary** Alan Thomas

Consular, Public Diplomacy and Parliamentary Affairs Division (CPD) International Organisations and First Assistant Secretary Richard Maude Policy Division (TED) First Assistant Secretary First Assistant Secretary **Europe Division (EUD)** Trade and Economic **Americas and Africa** Division (AAD) Bill Tweddell Paul Tighe First Assistant Secretary First Assistant Secretary First Assistant Secretary Free Trade Agreement **North Asia Division** Hamish McCormick Negotiations (OTN) **Graham Fletcher** Office of Trade Division (FTD) (NAD) First Assistant Secretary First Assistant Secretary Services Division (DID) International Security Diplomatic Security, Management and Counter-Terrorism Ambassador for Allan Mckinnon Division (ISD) Bill Paterson Information Peter Rowe **Executive, Planning and** Evaluation Branch (EXB) Protocol Branch (PRB) Policy Planning Branch Assistant Secretary Assistant Secretary David Engel Chief of Protocol Anne Moores Anne Plunkett (PLB)

First Assistant Secretary

Chris Moraitis

Legal Division (ILD)

First Assistant Secretary

Greg Moriarty

ASEAN Ambassador

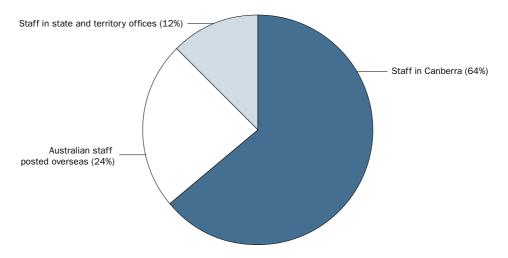
Gillian Bird

Deputy Secretary

UN Security Council Task Force (UTF) Ambassador for People Smuggling South-East Asia Division (SED) Senior Legal Adviser (SLA) First Assistant Secretary Hugh Borrowman Caroline Millar Richard Rowe James Larsen ssues First Assistant Secretary Pacific Division (PAD) **Australian Passport Executive Director** Jennifer Rawson Office (APO) Bob Nash Office and Services **Overseas Property** Special Negotiator Michael Mugliston **Executive Director** Jan Adams Peter Davin (0 0 0 and Middle East Division First Assistant Secretary **Australian Safeguards** South and West Asia and Non-Proliferation Deborah Stokes (SMD)



FIGURE 2. LOCATION OF AUSTRALIA-BASED STAFF



Structure of the Foreign Affairs and Trade Portfolio

The foreign affairs and trade portfolio supports the Minister for Foreign Affairs and Trade, the Parliamentary Secretary for International Development Assistance and the Parliamentary Secretary for Trade in the conduct of Australia's foreign and trade policy.

Six agencies make up the portfolio:

- Department of Foreign Affairs and Trade
- Australian Trade Commission (Austrade)
- AusAID (Australian Agency for International Development)
- Australian Centre for International Agricultural Research (ACIAR)
- Australian Secret Intelligence Service (ASIS)
- Export Finance and Insurance Corporation (EFIC).

Figure 4 outlines the portfolio structure and each agency's outcomes.

FIGURE 3. OUTCOMES AND PROGRAMS FRAMEWORK 2009-10

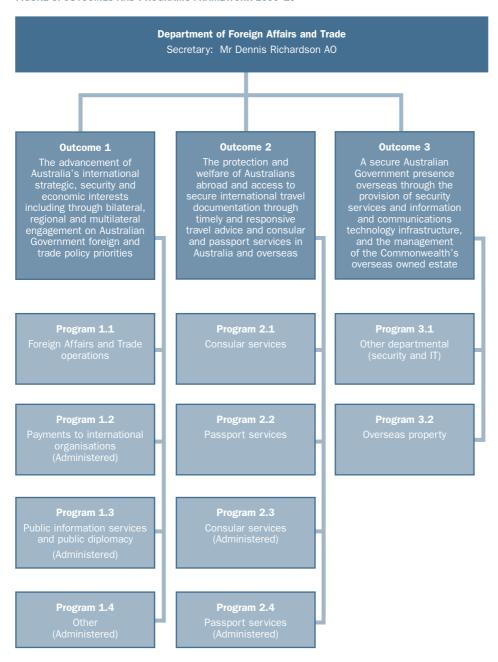


FIGURE 4. PORTFOLIO OUTCOMES STRUCTURE—FOREIGN AFFAIRS AND TRADE PORTFOLIO AS AT 30 JUNE 2010

Minister for Foreign Affairs and Trade The Hon. Stephen Smith MP

Parliamentary Secretary for International Development Assistance The Hon, Bob McMullan MP

Parliamentary Secretary for Trade The Hon. Anthony Byrne MP

Department of Foreign Affairs and Trade Secretary, Mr Dennis Richardson AO

Outcome 1: The advancement of Australia's international strategic, security and economic interests including through bilateral, regional and multilateral engagement on Australian Government foreign and trade policy priorities

Outcome 2: The protection and welfare of Australians abroad and access to secure international travel documentation through timely and responsive travel advice and consular and passport services in Australia and overseas

Outcome 3: A secure Australian Government presence overseas through the provision of security services and information and communications technology infrastructure, and the management of the Commonwealth's overseas owned estate

AusAID Director General, Mr Peter Baxter

Outcome 1: To assist developing countries to reduce poverty and achieve sustainable development, in line with Australia's national interest

Outcome 2: Australia's national interest advanced by implementing a partnership between Australia and Indonesia for reconstruction and development

Australian Centre for International Agricultural Research Chief Executive Officer, Dr Nick Austin

Outcome 1: Agriculture in developing countries and Australia is more productive and sustainable as a result of better technologies, practices, policies and systems

Australian Trade Commission Chief Executive Officer, Mr Peter Grev

Outcome 1: Advance Australia's trade and investment interests through information, advice and services to businesses, industry and governments

Outcome 2: The protection and welfare of Australians abroad through timely and responsive consular and passport services in specific locations overseas

Australian Secret Intelligence Service Director General, Mr Nick Warner PSM

Outcome 1: Enhance government understanding of the overseas environment affecting Australia's vital interests and take appropriate action, consistent with applicable legislation, to protect particular identified interests Below The then Minister for Trade, Mr Crean, with the Japanese Minister for Foreign Affairs, Mr Katsuya Okada, in Tokyo on 26 October 2009.

Below The then Deputy Prime Minister, now Prime Minister, Ms Gillard, with the Indian Prime Minister, Mr Manmohan Singh. Photo: B. Mathur / Reuters / Picture Media





Opposite The Minister for Foreign Affairs, Mr Smith, talking with the then Minister for Foreign Affairs of Indonesia, Dr N Hassan Wirajuda, in New York on 22 September 2009.

Photo: Tom Starkweather



PERFORMANCE REPORTING SECTION 2





OUTCOME 1

The advancement of Australia's international strategic, security and economic interests including through bilateral, regional and multilateral engagement on Australian Government foreign and trade policy priorities

Program 1.1: Foreign Affairs and Trade operations

Program support:

Program management (advocacy and protection of Australia's interests)

- 1.1.1 North Asia
- 1.1.2 South-East Asia
- 1.1.3 Americas
- 1.1.4 Europe
- 1.1.5 South and West Asia, Middle East and Africa
- 1.1.6 Pacific
- 1.1.7 Bilateral, regional and multilateral trade negotiations
- 1.1.8 Trade development and policy coordination
- 1.1.9 International organisations, legal and environment
- 1.1.10 Security, nuclear, disarmament and non-proliferation

Program management (services to other agencies)

1.1.11 Services to other agencies in Australia and overseas (including Parliament, state representatives, business and other organisations)

Program management (services to diplomatic and consular representatives)

1.1.12 Services to diplomatic and consular representatives in Australia

Program management (public information services and public diplomacy)

1.1.13 Public information services and public diplomacy

Program 1.2: Payments to international organisations

Administered item:

Payments to international organisations

Program 1.3: Public information services and public diplomacy

Administered items:

Shanghai World Expo (Special Account)

Australia Network

International relations grants

Program 1.4: Other administered

Administered items:

Payments to CAC Act bodies—EFIC

Other

OUTCOME PERFORMANCE INFORMATION

Outcome 1 strategy

This outcome reflects the department's primary responsibility for developing and implementing international policies on matters of security, trade and global cooperation that advance Australia's national interests. The majority of the department's financial and human resources are directed to the achievement of Outcome 1.

As highlighted in the strategic direction contained in the departmental overview in the 2009–10 Budget Statement, the department will advance a number of key strategies in support of the Government's national security agenda. These strategies are aimed at: promoting a more stable regional and global security environment; contributing to national prosperity by strengthening Australia's international trade competitiveness and export performance, and improving access to overseas markets for Australian exports through multilateral, regional and bilateral means; strengthening global cooperation in such areas as the environment, human rights and good governance; working multilaterally to address global challenges and to advance Australia's interests, including our bid for United Nations Security Council candidacy for the 2013–14 term; and enhancing international awareness and understanding of Australia's policies and society to the benefit of our foreign and trade policy goals.

As the lead agency managing Australia's external affairs, the department has a central role in the development and implementation of whole-of-government international policy. It provides leadership at Australian diplomatic missions overseas. It also manages and maintains Australia's diplomatic network, including the provision of services to other agencies represented overseas, and services to diplomatic and consular representatives in Australia.

PROGRAM 1.1: FOREIGN AFFAIRS AND TRADE OPERATIONS

Program 1.1 Objective

- To protect and advance the national interest through engaging in effective advocacy and overseas diplomatic activity which promote Australia's international political, security, economic and multilateral interests. To ensure the accurate and timely provision of policy advice to Ministers to meet the challenges of an evolving international environment.
- To protect and advance the national interest through a whole-of-government approach
 to foreign and trade policy, including leading the development and implementation of
 such policy, negotiating to reduce barriers to Australian trade and investment, providing
 leadership at overseas missions, and coordinating the overseas diplomatic network.
- To ensure the security and protect the dignity of the diplomatic and consular corps serving in Australia by delivering a quality service and upholding Australia's obligations under the Vienna Conventions.
- To project a positive and contemporary image of Australia, and to promote a clear understanding of the government's foreign and trade policies, through the delivery of high-quality and innovative public and cultural diplomacy programs.

Program 1.1 Deliverables

- A heightened role for Australia in promoting non-proliferation and disarmament of weapons of mass destruction and other arms control efforts, including through the International Commission on Nuclear Non-proliferation and Disarmament (ICNND).
- Effective coordination of whole-of-government approaches to counter-terrorism programs and activities outside Australia, particularly focusing on South-East Asia, and also in concert with broader multilateral efforts.
- Effective contribution to whole-of-government approaches in promoting stability and reconstruction in Afghanistan.
- Reinvigorated engagement with the United Nations (UN), and international support for Australia's election to the UN Security Council for the 2013–14 term.
- Effective whole-of-government efforts in bilateral and regional diplomacy to counter people smuggling, in particular by reinvigorating the Bali Process on People Smuggling and Trafficking.
- Effective advocacy to strengthen good governance and democracy, including advocacy of human rights.
- Provision of advice relating to compliance with international legal obligations, and an effective contribution to the development of a strong international framework.
- Effective contributions that advance Australia's climate change and environment objectives, including in relation to:
 - strategies for the post-2012 climate change negotiations
 - promotion of Australia's Carbon Pollution Reduction Scheme

- hosting the 35th Antarctic Treaty Consultative Meeting in 2012
- stemming illegal, unregulated and unreported fishing
- Japan's 'scientific whaling' program.
- Strong leadership in advancing Australia's multilateral trade and economic interests, including:
 - effective participation in the World Trade Organization (WTO), including progress toward an ambitious outcome in the Doha Round
 - strong leadership of the Cairns Group of agricultural exporting countries
 - effective contribution to resolving economic and trade policy issues through the G20 process.
- Effective leadership in advancing Australia's free trade agreement (FTA) agenda, including negotiating and implementing FTAs, and exploring opportunities for new FTAs.
- Further enhancing Australia's strong alliance with the United States by building on economic, strategic, defence and intelligence cooperation, and enhancing high-level political engagement, including through mechanisms such as the Australia–United States Ministerial Consultations (AUSMIN).
- Enhanced engagement with the European Union (EU) on a range of economic and security interests, and strengthened bilateral cooperation, in particular with the United Kingdom, on shared defence and security interests.
- · Continued strong relations with Canada.
- Strong relations with North Asia, including:
 - Japan through wide-ranging economic and security cooperation
 - China through wide-ranging political and economic engagement
 - the Republic of Korea through cooperation on economic and security issues.
- Strong relations with South Asia, particularly:
 - India through high-level political and economic engagement
 - Pakistan through counter-terrorism and law enforcement cooperation and development assistance.
- An advanced role for Australia in the Asia-Pacific, including by:
 - contributing effectively to Asia-Pacific Economic Cooperation (APEC) and other regional forums
 - enhancing the role of the East Asia Summit
 - encouraging consensus on an Asia Pacific community
 - building on regional economic and trade reform efforts.
- Enhanced regional cooperation and strengthened architecture in South-East Asia to meet emerging strategic and economic challenges, including by:
 - working with the Association of Southeast Asian Nations (ASEAN) on existing partnerships
 - supporting regional responses to terrorism, people smuggling and the global financial crisis
 - expanding our partnerships with Indonesia, Vietnam, Malaysia and Singapore.

- Enhanced engagement with Pacific island countries, including effective coordination of whole-of-government approaches to the Government's Enhanced Pacific Engagement Strategy, as well as through:
 - Pacific Partnerships for Development
 - Pacific Agreement on Closer Economic Relations (PACER) Plus trade and economic cooperation
 - encouraging an early return to democracy in Fiji
 - continuing the operations of the Australian Consulate-General in Nauru.
- Promoting political stability, economic growth and security in the region, including through program support and cooperation activities in:
 - East Timor
 - Solomon Islands through effective leadership of the Regional Assistance Mission to Solomon Islands (RAMSI).
- Further deepening our important and wide-ranging relationship with New Zealand.
- Stronger relations with the countries of Africa and the African Union through trade and investment, multilateral cooperation and high-level contact.
- Enhanced cooperation with Latin America and the Caribbean.
- Strong support for peace and stability in the Middle East, and advancing our trade and economic interests with the region.
- Closer engagement with the countries of the Gulf, including the Gulf Cooperation
 Council (GCC), including through negotiation of a free trade agreement with the GCC.
- High-quality public diplomacy, international media and cultural visit programs which
 promote an image of Australia and Australian government policies that are accurate,
 positive and contemporary.
- Effective consultation and liaison with, and provision of advice to, external clients on
 portfolio and whole-of-government issues, particularly trade issues. External clients
 include state and territory governments, industry and business representatives,
 non-government organisations (NGOs) and members of the public.
- Effective leadership of, and provision of advice and support to, other government
 agencies at overseas missions, in line with the Prime Minister's Directive on the
 Guidelines for the Management of the Australian Government Presence Overseas and
 service level agreements.
- Quality service and support by overseas missions to high-level Australian visitors and their delegations, including members of Parliament, state premiers, and senior officials.
- High-quality service and support to the diplomatic and consular corps serving in Australia, including with respect to the facilitation of accreditation and diplomatic visas, and the security and protection of the dignity of diplomatic missions and their personnel.

Program 1.1 Key performance indicators

- The department's delivery of policy advice to Ministers and high-level clients is well-judged, timely, accurate, well-coordinated, and in support of Australia's national interests.
- The department's advocacy, negotiation and liaison with stakeholders on Australia's
 political, security and economic interests is effective, collaborative and persuasive in
 encouraging an understanding of, and alignment towards, Australia's policy positions,
 and Australia's interests in these areas are advanced.
- The department's leadership in counter-terrorism and non-proliferation and disarmament efforts is effective, collaborative and persuasive, and contributes positively to regional and international outcomes that help ensure the security and prosperity of Australians.
- The department's work multilaterally to address global challenges and advance
 Australia's interests is effective, collaborative and persuasive, and contributes towards
 outcomes that promote peace and prosperity.
- The department assists in maintaining a high level of Australian compliance with international legal obligations through provision of appropriate advice, and the department's advocacy contributes positively toward the development of a strong international legal framework.
- The department's advancement of bilateral, regional and multilateral trade interests is effective, consultative and persuasive, and contributes positively to advancing Australia's trade interests, as well as towards improved market access and expanded trade and investment opportunities for Australia.
- The department's efforts to maintain and strengthen bilateral and regional relationships are effective and timely, delivering support for Australia's foreign and trade policy objectives, and increased linkages and opportunities for substantial engagement through both formal and informal channels.
- The department's delivery of public diplomacy, cultural and media programs is
 efficient, resourceful, well-targeted and accurate, and assists in the promotion of a
 contemporary and positive understanding of Australia and the Government's foreign
 and trade policies.
- Government agencies at overseas missions are satisfied with the level of DFAT service
 provided in accordance with the Prime Minister's Directive on the Guidelines for the
 Management of the Australian Government Presence Overseas and the relevant
 service level agreement in place.
- High-level Australian visitors overseas are satisfied with the level of logistic and administrative support provided by overseas missions (including with the timeliness and efficiency of support), with the depth of local knowledge and contacts, and the relevance of on-the-ground policy advice to their visit objectives.
- The diplomatic and consular corps posted or accredited to Australia is satisfied with the level of service provided, including in terms of responsiveness and timeliness in resolving issues and meeting Australia's obligations under the Vienna Conventions.

Program management (advocacy and protection of Australia's interests)

1.1.1 NORTH ASIA

Overview

North Asia is of considerable strategic and economic importance to Australia. Its markets account for over half of Australia's merchandise exports, and its continued stability and prosperity have direct implications for Australia's national interests.

During the year, the department further strengthened Australia's ties with North Asia and promoted the Government's political, economic and strategic goals in the region. We supported visits to China, Japan and the Republic of Korea (ROK) by the Minister for Foreign Affairs, Mr Smith, and the then Minister for Trade, Mr Crean. We hosted a visit to Australia by Japan's Foreign Minister and assisted with visits by China's Vice-President and Executive Vice-Premier.

We promoted Australia's economic interests through ongoing negotiations of free trade agreements (FTAs) with China, Japan and the ROK and support for the Australian pavilion at the Shanghai World Expo 2010.



The then Minister for Trade, Mr Crean, meeting with the Minister of Economy, Trade and Industry of Japan, Mr Masayuki Naoshima, at the Australia-Japan Trade and Economic Ministerial Dialogue in Tokyo on 27 October 2009.

TABLE 2. AUSTRALIA'S TRADE IN GOODS AND SERVICES WITH NORTH ASIAN ECONOMIES (a)

	Exports	Exports		Imports	Imports	
			Trend growth			Trend growth
	2008	2009	2004-2009	2008	2009	2004-2009
Goods and services	\$m	\$m	%	\$m	\$m	%
Japan	53,129	40,389	11.6	22,783	18,821	2.0
China	37,123	47,991	27.3	36,870	37,252	15.2
Republic of Korea	20,248	17,467	12.8	7,013	6,948	5.9
Taiwan	8,754	7,086	9.7	4,761	3,606	1.1
Hong Kong, China	4,659	4,601	1.5	3,504	3,075	2.8
Other (b)	60	72	3.0	20	17	-3.4
Total North Asia	123,973	117,606	15.8	74,951	69,719	8.3

⁽a) Goods data on a recorded trade basis, services data on a balance of payments basis.

Based on DFAT STARS database and ABS catalogue 5368.0.55.004.

Japan

The department helped strengthen Australia's comprehensive economic, security and strategic partnership with Japan. We led the implementation of activities under the 2007 Australia–Japan *Joint Declaration on Security Cooperation* (JDSC) and forged a bilateral agreement on a revised Action Plan that sets new objectives under the JDSC. We also contributed to bilateral negotiations that resulted in the signing of an Acquisition and Cross-Servicing Agreement (ACSA). This will enable closer cooperation between Australian and Japanese defence forces in international operations, such as peacekeeping, humanitarian assistance and disaster relief.

We supported high-level visits to Japan, advancing Australia's strategic interests. These included a visit to Tokyo in December 2009 by the then Prime Minister, Mr Rudd, to discuss climate change, security cooperation, and nuclear non-proliferation and disarmament. We supported a visit to Japan in May 2010 by Mr Smith and the Minister for Defence, Senator Faulkner, including to attend the third Australia–Japan '2+2' meeting of foreign and defence ministers at which the ACSA was signed. In February 2010, the department organised a Guest-of-Government visit to Australia by Japan's Foreign Minister, Mr Katsuya Okada, during which Mr Smith and Mr Okada released a joint statement reaffirming Japan and Australia's commitment to strengthening nuclear security in the Asia-Pacific.

The department supported Mr Crean in co-chairing with his Japanese counterpart, Mr Masayuki Naoshima, the inaugural Australia–Japan Trade and Economic Ministerial Dialogue in Tokyo in October 2009. We also supported Mr Crean's visit to Japan in June 2010, to attend an APEC meeting in Sapporo and conduct bilateral meetings in Tokyo. The department led three negotiating rounds with Japan on a comprehensive FTA (see sub-program 1.1.7). We worked to ensure our differences on whaling did not disrupt the broader relationship.

⁽b) Goods data only. Services data is not published by the ABS for these countries.

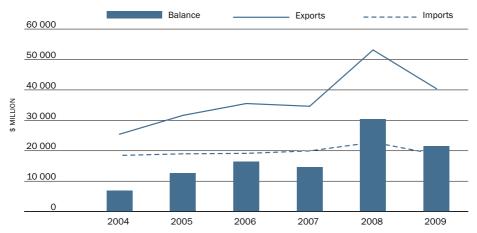


The Minister for Foreign Affairs, Mr Smith, meeting the Japanese Minister for Foreign Affairs, Mr Katsuya Okada, in Tokyo on 19 May 2010.

Japan was Australia's second-largest trading partner in 2009 and our largest export market for coal, LNG, copper ores and concentrates, beef, dairy products and cereals other than wheat. Japan was our third-largest source of foreign investment in 2009.

We organised the sixth Australia–Japan Conference, held in Canberra in February 2010, bringing together senior representatives from politics, business, academia and the media to explore new ideas to advance the bilateral relationship. We also provided secretariat support for the Australia–Japan Foundation (see sub-program 1.1.13).

FIGURE 5. AUSTRALIA'S TRADE IN GOODS AND SERVICES WITH JAPAN (a)



(a) Goods data on a recorded trade basis, services data on a balance of payments basis. Based on DFAT STARS database and ABS catalogue 5368.0.55.004.

China

Following a period of political tension in mid-2009 prompted by a series of bilateral irritants, the department helped re-establish a constructive relationship with China, based on a frank appreciation of shared interests and mutual respect. Economic links were strengthened and diversified. We continued to engage China on key international issues including the G20 and the recovery of the international economy, climate change and ongoing efforts to conclude the World Trade Organization (WTO) Doha Round. We also made targeted representations on human rights.

In support of these efforts, the department facilitated a series of high-level visits to China, including those by the Governor-General, Mr Smith, Mr Crean and parliamentary delegations led by the Speaker of the House of Representatives, Mr Jenkins, and the President of the Senate, Senator Hogg. A keynote address in October 2009 at the Australian National University by Mr Smith on Australia's relations with China opened the way for a successful visit to Australia by Executive Vice-Premier Li Keqiang later that month. Vice-President Xi Jinping's visit to Australia in June 2010 affirmed the positive trend in relations.

Australia's trade and investment relationship with China continued to grow strongly. China was Australia's largest two-way trading partner in 2009, with total trade in goods and services valued at \$85.2 billion, an increase of 15.2 per cent over the previous year. This was underpinned by strong growth in our exports of resources and energy. Australian exports of iron ore to China grew by 22 per cent in 2009 and coal exports increased by over 1000 per cent, making this our second-largest export commodity, after iron ore. China became our second-largest source of foreign investment proposals during the year, heavily weighted towards mining.



The then Minister for Trade, Mr Crean, leading economic talks with China in Beijing on 17 May 2010. Photo: Courtesy of China's National Development and Reform Commission

We worked closely with other agencies and industry to support our commercial relationship with China. The annual High-Level Economic Cooperation Dialogue, co-chaired by Mr Crean in Beijing in May 2010, focused on investment, resources and energy and climate change issues. With Austrade, we led the Government's second-track commercial diplomacy initiative to match Australian industry strengths in automotives, agribusiness, clean energy and sustainable urban planning with opportunities in China's fast growing inland provinces. We continued to pursue a high-quality and comprehensive FTA with China (see sub-program 1.1.7).

With our support, the inaugural CEO Roundtable in June 2010 saw 25 top business leaders from Australia and China consider ways to strengthen business ties. The Australia—China Economic and Trade Forum, also in June 2010, brought together 500 business people on both sides to discuss trade and investment. We again supported the Australia—China Business Council Networking Day, held at Parliament House in March 2010, where ministers set out the Government's priorities in economic relations with China.

With strong input from the business and arts communities, we led Australia's engagement at the Shanghai World Expo 2010. The Expo opened on 1 May 2010 for six months. We expect to receive over seven million visitors to our pavilion.

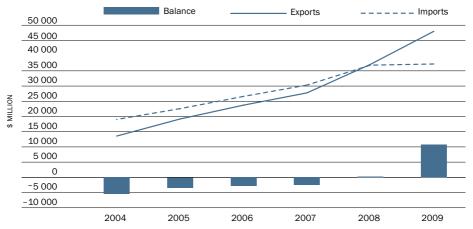
Under the Special Visits Program, we hosted a visit by the Mayor of Foshan in Guangdong Province, highlighting Australian capabilities in financial services and clean energy. We also helped arrange a visit by five Chinese journalists under the International Media Visits Program. This focused on the resources and investment relationship, and generated a volume of informed and balanced reporting.



The then Deputy Prime Minister, now Prime Minister, Ms Gillard, welcoming the Chinese Executive Vice-Premier, Mr Li Keqiang, to a bilateral meeting in Sydney on 30 October 2009. Photo: Pool / Getty Images News

In June 2010, the launch of the Year of Australian Culture in China set the stage for reinforcing people-to-people links and showcasing Australian culture in China over the coming year. We provided secretariat support to the Australia–China Council (see sub-program 1.1.13).

FIGURE 6. AUSTRALIA'S TRADE IN GOODS AND SERVICES WITH CHINA (a)

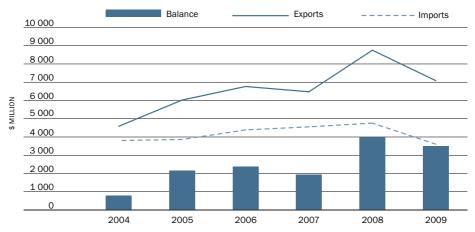


(a) Goods data on a recorded trade basis, services data on a balance of payments basis. Based on DFAT STARS database and ABS catalogue 5368.0.55.004.

Taiwan

In 2009, Australia's exports to Taiwan were valued at \$7.1 billion, making this our ninth-largest export market. The department supported these growing economic ties through convening the 14th round of bilateral economic consultations, with the main focuses on strengthening investment relations and cooperation in clean energy. We also conducted an active and successful public diplomacy program in Taiwan, by sponsoring high-profile Australian visits to promote science, culture, technology and the arts.

FIGURE 7. AUSTRALIA'S TRADE IN GOODS AND SERVICES WITH TAIWAN (a)



(a) Goods data on a recorded trade basis, services data on a balance of payments basis. Based on DFAT STARS database and ABS catalogue 5368.0.55.004.

Hong Kong

The department worked closely with the Australian business community to advance our substantial commercial interests there. We supported a visit to Hong Kong by the Minister for Financial Services, Mr Bowen, to promote the Government's strategy of positioning Australia as a leading financial service centre in the region.

Macau

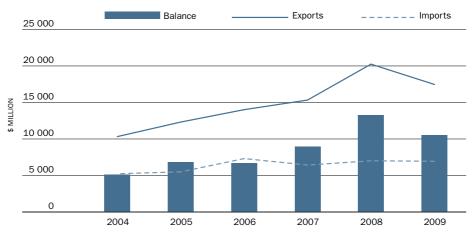
We continued to support Australian business interests in Macau through the Australian consulate-general in Hong Kong. Gaming and associated enterprises in construction and food/beverage services attracted significant Australian trade and investment.

Republic of Korea (ROK)

The department led whole-of-government efforts to strengthen Australia's growing strategic partnership with the ROK. These included a review of Australia–ROK security cooperation that resulted in bilateral ministerial agreement on a *Revised Action Plan on Enhanced Global and Security Cooperation*. Areas of enhanced cooperation include: defence, law enforcement, counter-terrorism, disarmament and non-proliferation and development cooperation.

We supported the Australian Government's response to the sinking of the ROK navy vessel, the *Cheonan*, including by working closely with the Department of Defence on Australia's participation in a ROK-led international investigation. We also engaged key regional countries and United Nations Security Council members to advocate in favour of a meaningful international response to the attack by the Democratic People's Republic of Korea (DPRK).





(a) Goods data on a recorded trade basis, services data on a balance of payments basis. Based on DFAT STARS database and ABS catalogue 5368.0.55.004.



The Minister for Foreign Affairs, Mr Smith, meeting with Republic of Korea Minister of National Defence, General Kim Tae-young, in Seoul on 15 December 2009.

Photo: Courtesy of ROK Ministry of National Defence

The ROK is Australia's fourth-largest export market. We worked closely with other agencies and industry to support commercial interests, especially exports of resources and energy. We made good progress towards a comprehensive bilateral FTA, conducting four rounds of negotiations during the year (see sub-program 1.1.7).

We coordinated whole-of-government cooperation with the ROK across the full range of regional and global issues, including advancing WTO negotiations and strengthening regional architecture. We worked closely with our ROK counterparts in entrenching the G20 as the premier forum for global economic cooperation and in support of the ROK's hosting of a G20 summit in November 2010.

The department supported visits to the ROK by Mr Crean in October 2009, including to advance FTA negotiations, and by Mr Smith in December 2009, including to review Australia–ROK security cooperation. We also supported visits to the ROK by: the Parliamentary Secretary for Trade, Mr Byrne, who represented Australia at the funeral of former ROK President Kim Dae-jung; Senator Forshaw, Chair, Joint Standing Committee on Foreign Affairs, Defence and Trade; and a parliamentary delegation led by the President of the Senate, Senator Hogg. Under the Special Visits Program (SVP), we hosted visits by ROK National Assembly member, Representative Cho Yoon-sun, and Secretary to the ROK President for National Future and Vision, Dr Kim Sang-hyup.

Working with our ROK counterpart, we organised a 1.5-track dialogue, held in Seoul in May 2010. Australian and ROK participants from politics, government, business, academia and the media explored ways to strengthen Australia–Korea ties. We also worked with the Departments of Defence and Veterans' Affairs to support Australian veterans commemorating the 60th anniversary of the beginning of the Korean War. We provided secretariat support to the Australia–Korea Foundation (see sub-program 1.1.13).

Democratic People's Republic of Korea (DPRK)

Supporting international efforts to find a peaceful resolution to the Korean Peninsula nuclear issue, the department continued to work closely with the United States, Japan, the ROK and other countries. We urged the Democratic People's Republic of Korea (DPRK) to abandon its nuclear weapons program, return to full compliance with the Nuclear Non-Proliferation Treaty and implement commitments made previously in the Six-Party Talks. We also raised directly with the DPRK Australia's concerns about its human rights record and co-sponsored resolutions in the United Nations General Assembly and Human Rights Council to focus international attention on the human rights situation in the DPRK.

Mongolia

The department supported an expansion in Australia's relations with Mongolia, in areas such as development cooperation, commerce and parliamentary relations. We promoted Australia as a reliable investor and partner in the sustainable development of Mongolia's mining sector and explored other ways to expand Australian involvement in Mongolia. We also continued to help Mongolia create an effective and transparent legal framework for business. This will benefit Australian companies.

In July 2009, we supported a visit to Mongolia by an Australian parliamentary delegation and, in April 2010, one by the Governor of New South Wales. We also supported the second Australia–Mongolia Joint Minerals and Energy Working Group meeting held in Canberra in August 2009, as well as a number of high-level visits from Mongolia to Australia, including those by several parliamentarians and a delegation of state secretaries.

Outlook

The department will work with North Asian partners to promote regional stability and Australia's economic interests.

Building on existing cooperative arrangements and bilateral dialogues, we will strengthen Australia's strategic engagement in the North Asian region. We will engage these governments on major international priorities for Australia, such as climate change, global financial governance, regional architecture and nuclear non-proliferation.

We will promote Australia's business interests in these important markets and will pursue a successful outcome to FTA negotiations with China, Japan and the ROK.

We will work with our regional partners and the United States to help encourage a negotiated settlement of the DPRK nuclear issue.

1.1.2 SOUTH-EAST ASIA

Overview

The department advanced Australia's South-East Asian interests through support for high-level engagement with key countries in the region, including during visits by Indonesian President, Dr Susilo Bambang Yudhoyono, East Timorese President Dr José Ramos-Horta, and the General Secretary of the Communist Party of Vietnam, Mr Nong Duc Manh.

During 2009–10, we worked to encourage close practical cooperation with key regional partners, focusing on economic and people-to-people links. Achievements included the conclusion of a Comprehensive Partnership with Vietnam, the entry into force of the Agreement establishing the ASEAN–Australia–New Zealand Free Trade Area (AANZFTA) on 1 January 2010 and the strengthening of our strategic partnership with Indonesia.

We played an active role in regional architecture, coordinating a major conference in December 2009 to discuss the Government's Asia Pacific community proposal. This conference and related advocacy contributed directly to wider, regional efforts to continue to enhance regional arrangements. As part of this, we supported ongoing development of the East Asia Summit (EAS).

Indonesia

The department played a key role in supporting the state visit of Indonesia's President Yudhoyono in March 2010, which underlined the strength of the bilateral relationship and its growing strategic importance and set the stage for further developing bilateral ties. The President's delegation was the largest and most wide-ranging Indonesian Government delegation ever to visit Australia. The then Prime Minister, Mr Rudd, and President Yudhoyono agreed to upgrade the Australia–Indonesia relationship to a 'comprehensive strategic partnership'. The leaders agreed to meet annually, and decided that foreign and defence ministers of both countries would meet each year in a so-called '2+2' arrangement. To strengthen links between Australia and Indonesia in areas such as education, culture, media, business and sport, leaders agreed to establish an Australia–Indonesia Leadership Dialogue.

The President and Mr Rudd also agreed on the need to accelerate and deepen the integration of the Australian and Indonesian economies. During President Yudhoyono's visit, Mr Crean and Indonesia's Minister for Trade, Dr Mari Pangestu, participated in a well-attended high-level business forum in Sydney. We continued to discuss the possible launch of negotiations on an Economic Partnership Agreement with Indonesia.

Following agreement between the Minister for Foreign Affairs, Mr Smith, and his Indonesian counterpart, Dr Marty Natalegawa, on a framework for improving consular access and assistance for each country to its nationals, we organised two rounds of consular consultations.

TABLE 3. AUSTRALIA'S TRADE IN GOODS AND SERVICES WITH SOUTH-EAST ASIA (a)

	Exports	Exports		Imports	Imports	
Goods and services	2008 \$m	2009 \$m	Trend growth 2004–2009 %	2008 \$m	2009 \$m	Trend growth 2004–2009 %
Indonesia	5,301	5,339	4.7	6,375	5,986	7.1
Malaysia	5,529	4,777	7.9	10,039	8,549	8.3
Philippines	1,831	1,572	10.6	1,140	932	-0.3
Singapore	9,954	8,295	10.1	21,141	14,661	13.3
Thailand	6,266	5,315	8.0	12,206	13,910	25.7
Vietnam	2,207	2,250	22.6	5,866	3,726	7.8
Other	285	311	8.1	1,517	961	7.5
Total ASEAN	31,373	27,859	8.9	58,284	48,725	12.9
East Timor (b)	35	43	11.6	11	5	15.2
Total South-East Asia	31,408	27,902	8.9	58,295	48,730	12.9

⁽a) Goods data on a recorded trade basis, services data on a balance of payments basis.

Based on DFAT STARS database and ABS catalogue 5368.0.55.004.

In the aftermath of the Jakarta hotel bombings in July 2009, we supported the visit to Indonesia by Mr Smith. We also supported the attendance by Mr Smith, together with Mr Rudd, at President Yudhoyono's inauguration in October 2009, and subsequent travel by Mr Smith to Sumatra, where Indonesian and Australian defence forces had earlier worked together on the Op Padang Assist earthquake response effort.



The Minister for Foreign Affairs, Mr Smith, meeting with the Indonesian Minister for Foreign Affairs, Dr Marty Natalegawa, at Parliament House in Canberra on 9 March 2010.

Photo: Auspic

⁽b) Goods data only. Services data is not published by the ABS for East Timor.

Visits by two Chairs of influential Indonesian Parliamentary Commissions under our Special Visits Program helped strengthen understanding and common interests. The visit by the Vice-Director of Indonesia's largest newspaper group, and founder of the country's largest basketball team, advanced people-to-people links (see sub-program 1.1.13).

At the request of the Australian and Indonesian foreign ministers, we completed a stocktake of people-to-people links between the two countries as a basis to deepen and broaden people-to-people exchanges.

We supported the Australia–Indonesia Institute in building stronger links between the people of Australia and Indonesia in order to strengthen mutual understanding and promote positive images of each country in the other. In 2009–10 the focus was on building links in education, interfaith, and arts and culture (see sub-program 1.1.13).

Thailand

The department led Australia's response to the uncertain political environment in Thailand, which included major protests and political violence in central Bangkok in April and May 2010. The Australian embassy in Bangkok maintained its core functions throughout the crisis, but was closed to visitors for a period because of its proximity to conflict areas.

We continued to advocate renewed negotiations for further trade and investment liberalisation under the Thailand–Australia Free Trade Agreement. These negotiations would cover services, investment, business mobility, competition and government procurement. Under our Special Visits Program, we hosted a senior Ministry of Finance spokesperson, as part of our promotion of links between Australian and Thai economic and business communities. We also supported the Australia–Thailand Institute in its work to strengthen people-to-people and institutional links (see sub-program 1.1.13).

Singapore

Our support for high-level visits to Singapore continued. We managed visits to Singapore by Mr Smith, Mr Crean and the Minister for Defence, Senator Faulkner, to participate in the Singapore–Australia Joint Ministerial Committee meeting in July 2009, providing an opportunity for strategic discussion on a wide range of bilateral and regional interests. At that meeting, Mr Crean and Singaporean Minister for Trade and Industry, Mr Lim Hng Kiang, announced the conclusion of the second review of the substantive elements of the Singapore–Australia Free Trade Agreement (SAFTA). This marked the culmination of extensive negotiations undertaken by the department (see sub-program 1.1.7). We also facilitated an inaugural business dialogue, co-hosted by Mr Crean and Mr Lim. We maintained a close, constructive dialogue with Singapore on regional architecture issues of importance to both countries. These discussions continued during the official visit to Australia by Singaporean Minister for Foreign Affairs, Mr George Yeo, in June 2010.



The then Minister for Trade, Mr Crean, the Minister for Defence, Senator Faulkner and the Minister for Foreign Affairs, Mr Smith, with their Singaporean counterparts Mr George Yeo (Minister for Foreign Affairs), Mr Teo Chee Hean (Deputy Prime Minister and Minister for Defence) and Mr Lim Hng Kiang (Minister for Trade and Industry) speaking to the press after the Sixth Singapore-Australia Joint Ministerial Committee meeting in Singapore on 27 July 2009. Photo: Roslan Rahman / AFP

Malaysia

Helping enhance the strategic depth in our bilateral relationship with Malaysia, the department supported a number of high-level visits there. These included a key visit by the then Prime Minister, Mr Rudd, in July 2009. The department also supported a visit by Mr Smith in July 2009 for the inaugural Australia–Malaysia Foreign Ministers' Meeting. We implemented a range of activities arising from that visit, including expanding the sister schools program and enhancing sports cooperation through the Australia–Malaysia Institute (see sub-program 1.1.13).

We arranged the Australia–Malaysia Joint Trade Committee meeting in Melbourne in August 2009. This included discussion between Mr Crean and Malaysian Minister of International Trade and Industry, Dato' Sri Mustapa Mohamed, about Malaysia–Australia Free Trade Agreement negotiations (see sub-program 1.1.7). As a result of the Joint Trade Committee meeting, we supported the Treasury in negotiating and finalising a memorandum of understanding on cooperation in conventional and Islamic finance. In April 2010, our Ambassador for Counter-Terrorism reached agreement with Malaysian Home Affairs Minister, Dato' Seri Hishammuddin Hussein, to establish a bilateral counter-terrorism working group meeting, which will bring together relevant Australian and Malaysian agencies to provide a strategic framework for developing future counter-terrorism cooperation.



The Minister for Foreign Affairs, Mr Smith, speaks to students during a visit to Aminuddin Baki Secondary School on 7 July 2009. The school is a participant in the Australia-Malaysia Institute Sister School Program.

The Philippines

The department helped coordinate Australia's support for security and stability in the Philippines, which included development assistance, defence and counter-terrorism cooperation and encouragement of a sustained commitment by all parties to the Mindanao peace process negotiations.

During the May 2010 presidential, national and local elections, we organised a joint elections visit program with Japan and Indonesia, under the auspices of the Bali Democracy Forum, fielding election observers throughout the Philippines.

We also advanced bilateral commitments made at the 2008 Philippines–Australia Ministerial Meeting. This included holding senior officials' talks on mining.

Vietnam

Working on a whole-of-government basis, we played a key role in finalising the Comprehensive Partnership between Australia and Vietnam. This was signed by the two Deputy Prime Ministers in September 2009, during the official visit by the General Secretary of the Communist Party of Vietnam, Mr Nong Duc Manh. In its role as ASEAN chair for 2010, we engaged closely with Vietnam on a range of regional and multilateral issues.

We supported Mr Crean's participation in the eighth Joint Trade and Economic Cooperation Committee (JTECC) in Hanoi in July 2009 and in the ninth JTECC in

Melbourne in June 2010. These meetings advanced Australia's trade and investment interests in Vietnam in the areas of financial services, education and training, resources and infrastructure. The Minister for Labour, Invalids and Social Affairs, Madame Nguyen Thi Kim Ngan, visited in June 2010, undertaking a high-level program coordinated by the department.

The bilateral strategic dialogue and the Australia–Vietnam Human Rights Dialogue were held in Hanoi, in August 2009 and December 2009 respectively (see sub-programs 1.1.10 and 1.1.9).

East Timor

The department continued to coordinate Australia's whole-of-government efforts to build a stable and more prosperous East Timor, including through the International Stabilisation Force (ISF) and the UN police, as well as by providing capacity-building support for the East Timorese police and army.

The department made progress during 2009–10 on a number of issues: a negotiated drawdown of our deployment to the ISF in light of improved security; the renewal of the mandate for the UN Integrated Mission in East Timor (UNMIT); and formal approval from both countries for the development of the Kitan oilfield in the Joint Petroleum Development Area. We also continued to engage East Timor on the development of the shared Greater Sunrise petroleum resource, but, while the commercial operator has announced its preferred development option, the issue remains unresolved.



The then Prime Minister, Mr Rudd, and East Timorese President, Dr José Ramos-Horta, speaking at a press conference in Canberra on 23 June 2010.

Photo: Andrew Taylor / Getty Images News

Highlights for the bilateral relationship were the visit to Australia by East Timorese President, Dr José Ramos-Horta, in June 2010, and the visit by the Governor-General to East Timor in August 2009. We facilitated the fifth Australia–East Timor–Indonesia trilateral meeting at foreign ministers' level in New York in September 2009.

Other bilateral relationships

The department continued to support the judicial process to bring to trial former Khmer Rouge leaders in **Cambodia**. We also supported the official visit of the senior Deputy Prime Minister of Cambodia, Mr Sar Kheng, in May 2010, which deepened bilateral relations and advanced cooperation on security issues.

Under a bilateral human rights initiative, we provided support for the May 2010 appearance by **Laos** at its Universal Periodic Review (UPR) under the United Nations Human Rights Council and facilitated a civil society workshop in Vientiane on the UPR process. We sponsored a visit by the Lao Vice-Minister for Industry and Commerce, Madame Khemmani Pholsena, which deepened economic cooperation as Laos moves ahead with its accession to the World Trade Organization (WTO).

We supported the first visit by an Australian parliamentary delegation to **Brunei**. In May 2010, we hosted a visit to Australia by the Permanent Secretary of Brunei's Ministry of Religious Affairs, with a focus on Islam in Australia, interfaith dialogue and expanding education links.

We helped develop Mr Smith's major statement to Parliament on **Burma** and supported the Government's response to the conviction of Ms Aung San Suu Kyi in August 2009. Australia's Chargé d'Affaires in Rangoon, together with representatives of the US and UK embassies, met Ms Aung San Suu Kyi in October 2009 to discuss sanctions. This was the first contact by an Australian official with Ms Aung San Suu Kyi since 2003. We were unable to secure a further meeting. We implemented the Government's financial sanctions and travel restrictions against members of the Burmese regime.

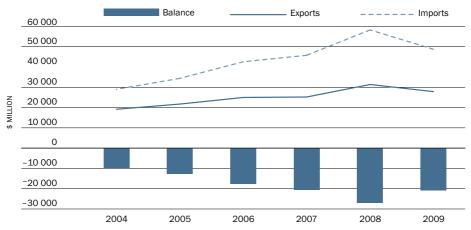
ASEAN and regional issues

In December 2009, the department coordinated the Government's Asia Pacific community (APc) conference in Sydney, which advanced and deepened discussions among Asia-Pacific countries on strengthening regional institutions. Subsequently, we supported diplomatic efforts by Mr Rudd and Mr Smith to gain support from key countries for reforms to regional architecture to achieve the strategic objectives of the Government's APc initiative. Regional discussions, generated in part by this initiative, led to a decision by the Association of Southeast Asian Nations (ASEAN) in April 2010 to encourage the United States and Russia to deepen their engagement in evolving regional architecture.

We coordinated Australia's participation in the EAS. Working with other agencies, we made a substantial contribution to progressing EAS priorities, notably on regional financial cooperation and economic integration, disaster response and education cooperation.

A significant outcome that advanced Australia's trade interests in the region was the entry into force on 1 January 2010 of the Agreement Establishing the AANZFTA (see sub-program 1.1.7). The department played a key role in securing positive outcomes at the fourth EAS, held on 25 October 2009 in Hua Hin, Thailand. This was reflected in the Chair's Statement, which advanced Australian strategic priorities, including securing an EAS Finance Ministers' meeting and consideration of a Comprehensive Economic Partnership in East Asia.

FIGURE 9. AUSTRALIA'S TRADE IN GOODS AND SERVICES WITH ASEAN (a)



(a) Goods data on a recorded trade basis, services data on a balance of payments basis. Based on DFAT STARS database and ABS catalogue 5368.0.55.004.

We coordinated the fifth Regional Interfaith Dialogue which was held in Perth on 28–30 October 2009. The Dialogue was attended by 146 delegates from 14 countries. With its theme 'future faith leaders', the Dialogue contributed to mutual respect and understanding among the diverse faith groups of the region.

Outlook

The department will continue to accord priority to Australia's relationships with ASEAN, its member countries and East Timor. This will include supporting high-level exchanges between governments and encouraging people-to-people engagement and cooperation. We will provide advice to the Government as Burma conducts its first election in 20 years.

We will also continue to work closely with South-East Asian countries to support the ongoing evolution of regional architecture and integration in a way that meets the emerging requirements of the region.

The department will work to open new markets, reduce barriers to trade and improve access for Australian business in South-East Asia. This work will include negotiations towards a new bilateral agreement with Malaysia, potential Economic Partnership Agreement negotiations with Indonesia and efforts to continually improve existing agreements (including with Singapore and Thailand). We will support the implementation of AANZFTA as well as regional efforts towards an EAS-wide FTA through the Comprehensive Economic Partnership in East Asia proposal.

1.1.3 AMERICAS

Overview

The department pursued an enhanced relationship with the United States, addressing non-traditional security concerns, while maintaining strong defence, security, economic and trade cooperation. Although the Australia–United States Ministerial Consultations (AUSMIN), scheduled for January 2010, were unavoidably postponed—as was United States President Mr Barack Obama's visit to Australia, scheduled for March and then June 2010—we facilitated substantive and whole-of-government political engagement with the United States, helping advance Australia's strategic objectives.

The department furthered Australia's extensive cooperation with Canada in the United Nations and the G2O, as well as on issues such as Afghanistan, consular cooperation and trade liberalisation. We led whole-of-government efforts to strengthen relations with Latin America and the Caribbean through high-level political engagement, enhanced participation in regional forums and in new areas of cooperation. Visits to Latin America by the Minister for Foreign Affairs, Mr Smith, and the then Minister for Trade, Mr Crean, advanced Australia's political and economic cooperation with the region.

United States

-20 000

The department facilitated high-level political engagement with the United States, advancing Australia's objectives of promoting a coordinated response to the global economic crisis, regional and global security and nuclear non-proliferation. At officials' level, we led the inter-departmental US Policy Group, which aimed to ensure coherence of government agencies' work on the bilateral relationship.

Exports

2007

2008

2009

40 000

30 000

20 000

10 000

-10 000

2006

FIGURE 10. AUSTRALIA'S TRADE IN GOODS AND SERVICES WITH THE UNITED STATES (a)

Balance

(a) Goods data on a recorded trade basis, services data on a balance of payments basis. Based on DFAT STARS database and ABS catalogue 5368.0.55.004.

2005

2004



The then Prime Minister, Mr Rudd, speaking with United States President, Mr Barack Obama, in Washington D.C. on 30 November 2009. Photo: Auspic

We supported a whole-of-government effort to work with the United States and other partners on strengthening global financial and economic institutions. This culminated in G20 leaders' agreement at their meeting in Pittsburgh in September 2009 to designate the G20 as the pre-eminent global forum for economic cooperation. In November 2009, Mr Rudd visited Washington for bilateral consultations with United States President, Mr Barack Obama and Secretary of State, Mrs Hillary Rodham Clinton on the US Afghanistan strategy and on climate change. We worked with the Department of the Prime Minister and Cabinet and other agencies to prepare for the visit of President Obama to Australia, planned for March and then June 2010.

We aided the Government's close collaboration with the United States in responding to international strategic challenges, including the war in Afghanistan, the nuclear ambitions of Iran and North Korea and the threat of terrorism. In September 2009, Mr Smith visited Washington to discuss with senior Administration officials our key shared security interests. Mr Smith and the Minister for Defence, Senator Faulkner, were to have hosted United States Secretary of State, Mrs Hillary Rodham Clinton and Secretary of Defense, Dr Robert Gates, in Canberra for the 25th AUSMIN in January 2010, but the talks were postponed due to Secretary Clinton's central role in responding to the earthquake in Haiti.

We continued to advance cooperation with the United States on nuclear non-proliferation, a priority for the Australian and US Governments. In May 2010, Mr Smith visited New York for the Treaty on Non-Proliferation of Nuclear Weapons (NPT) Review Conference, for which Australia and Japan submitted a joint Package of Practical Nuclear Disarmament and Non-Proliferation Measures. The same month, Mr Smith signed a new agreement between Australia and the United States concerning the peaceful uses of nuclear energy.

In June 2010, we hosted prominent nuclear expert, Dr Charles Ferguson, President of the Federation of American Scientists, under the Special Visits Program.

The US Administration's response to the global economic crisis remained of critical importance, particularly the implementation of its stimulus package and the possible effects of this on Australian business. We made representations to the Administration about the need to avoid protectionism, including in government procurement and industry restructuring practices. We also welcomed the Administration's promotion of trade liberalisation as part of its National Export Initiative, which aims to create jobs following the global economic downturn. In response to the Administration's economic modernisation agenda, we assisted the Government's efforts to promote Australia's technology and services expertise in renewable and clean energy, biotechnology and water management.

In Washington in October 2009, Mr Crean convened the Australia–United States Ministerial Trade Talks (AUSMINTT) with US Trade Representative, Ambassador Ron Kirk. This meeting highlighted shared interests across the forward trade agenda, and helped deepen engagement with the US Administration on key multilateral and regional trade priorities, particularly the WTO Doha Round, the Trans-Pacific Partnership Agreement and APEC. We reviewed implementation of the Australia–United States Free Trade Agreement (AUSFTA) and found it to be working well. Ministers instructed the department, in consultation with the Department of Finance and Deregulation, to conduct a review of implementation of the Agreement's government procurement chapter with the Office of the US Trade Representative in 2010.



The then Minister for Trade, Mr Crean, in a bilateral meeting with the United States Trade Representative, Ambassador Ron Kirk, at the Hotel Raphael in Paris on 27 May 2010.

Photo: Alastair Miller

In May–June 2010, we hosted a visit to Australia by a senior congressional staff delegation, interested in the benefits of Australia's economic reform agenda and trade liberalisation experience. In June 2010, under the Special Visits Program, we hosted Mr Jeffrey Schott, Senior Fellow at the Peterson Institute for International Economics, and Mr Bill Reinsch, the President of the National Foreign Trade Council, to exchange ideas on trade policy, including the Doha Round, Asia-Pacific regional integration, the Trans-Pacific Partnership Agreement and APEC.

We worked with the Department of Agriculture, Fisheries and Forestry to promote export opportunities for a range of Australian agricultural and food products in the US market, including dairy and horticulture products. In August 2009, officials progressed technical discussions on specific agricultural market access issues under the AUSFTA umbrella. We continued to advocate against US farm subsidies and regulatory barriers, such as mandatory country of origin labelling for meat products, which affect the competitiveness of Australian agricultural exports.

We continued to advocate for the ratification by the US Senate of the Defense Trade Cooperation Treaty. If brought into force, the Treaty would create a comprehensive framework for two-way trade between Australia and the United States in defence articles, within an 'Approved Community', without the need for export licences.

The department supported initiatives for enhancing people-to-people links with the United States, particularly among young Australians and Americans. Mr Smith approved a departmental grant of \$150 000 to the Australian–American Education Leadership Foundation in 2009–10 to establish a Young Leadership Dialogue program to build on the success of the Australian–American Leadership Dialogue. The first such Dialogue took place in Canberra in March 2010. We assisted the Department of Immigration and Citizenship to secure the continuation of the Australia–United States Work and Holiday pilot program, which gives eligible young Australians the opportunity to live and work in the United States for up to 12 months.

Mr Smith announced in March 2010 that the department would continue funding a Fulbright Professional Scholarship in Australia–US Alliance Studies for a further three years from 2010–11. Mr Smith also announced a special commemorative Anniversary Alliance Scholarship for 2010–11 to mark the 60th anniversary of the establishment of the Australian–American Fulbright Commission and the 25th anniversary of the AUSMIN consultations. We supported G'Day USA 2010, promoting Australian business, knowledge and skills, education, tourism and film in the United States.

Canada

The department worked closely with Canada in the G20 process, and supported Deputy Prime Minister Swan's advocacy of Australian interests at the G20 Leaders' Summit in Toronto on 26–27 June 2010. We continued to cooperate on people smuggling and security matters, including our mutual interests in Afghanistan, as well as on UN matters, consular issues and intelligence-sharing. We initiated a bilateral trade dialogue at senior officials' level to further our trade interests, and worked with Canada to promote the benefits of trade liberalisation in the WTO and APEC and agricultural reform in the Cairns Group.

Latin America and the Caribbean

The department supported Australia's growing relations with **Brazil** through facilitating high-level exchanges, including a visit by Mr Smith to Brazil in August 2009. We pursued shared and ongoing interests in the G20, and worked to expand links in new areas of cooperation including sport, science and technology, mining and energy. The department supported Mr Crean in promoting Australia's trade and economic objectives with Brazil, during his visit to Brazil in April 2010. We facilitated the signing of the bilateral Air Services Agreement by Mr Crean and External Affairs Minister, Dr Celso Amorim. We finalised the text of a Memorandum of Understanding (previously known as the Plan of Action) between Australia and Brazil for the Establishment of an Enhanced Partnership.

We continued to work closely with **Mexico** on multilateral issues, including global financial reform in the G20 process, climate change, the UN and the International Whaling Commission. We advanced economic relations with Mexico by supporting the reconvened Joint Trade and Investment Commission that Mr Crean and his counterpart, Mr Gerardo Ruiz Mateos, chaired during Mr Crean's visit to Mexico in April 2010. We facilitated the signing of a bilateral Air Services Agreement by Mr Crean and Mr Ruiz and worked with the Department of Resources, Energy and Tourism, and the Department of Agriculture, Fisheries and Forestry to facilitate the signing by Mr Crean of memorandums of understanding on agriculture and cooperation in mining. In March 2010, we hosted the first round of senior officials' talks with Mexico to deepen political cooperation.



The Minister for Foreign Affairs, Mr Smith, meeting with the Brazilian Minister for External Affairs, Dr Celso Amorim, in Brasilia on 25 August 2009.

Photo: Joe Chan / Reuters / Picture Media



The then Minister for Trade, Mr Crean, exchanging a signed Memorandum of Understanding on Emergency Assistance with the Chilean Vice-Minister for Foreign Affairs, Ambassador Fernando Schmidt Ariztia, and the Chilean First Lady, Ms Cecilia Morel Montes.
Photo: Veronica Caceres

We supported Mr Smith's visit to **Chile** in August 2009. A key outcome was a commitment to hold regular political consultations. We supported Mr Crean in his visit to Chile in April 2010 and his constructive discussions with ministers in the new government of President Sebastián Piñera Echenique. We worked to advance cooperation in agriculture, mining and education. We provided consular support to Australians affected by the earthquake in Chile in February 2010, and worked closely with AusAlD to provide emergency relief and reconstruction assistance to rebuild 12 childcare centres that had been destroyed. We progressed implementation of the Australia–Chile FTA and facilitated the conclusion of a Double Taxation Agreement. Due to the Chilean presidential election and earthquake, plans to hold the inaugural Joint Free Trade Agreement meeting with Chile had to be postponed, and a new date is yet to be determined.

Mr Crean's visit to **Argentina** in April 2010 led to enhancement of the bilateral trade and investment relationship and reinforced cooperation in the G20, WTO and Cairns Group. We worked closely with the Department of Infrastructure, Transport, Regional Development and Local Government to facilitate the conclusion of a bilateral memorandum of understanding with Argentina on rail infrastructure, and with the Department of Immigration and Citizenship on the resumption of negotiations on a reciprocal Work and Holiday visa arrangement. We helped to establish stronger parliamentary links by facilitating the visit by the President of the Senate, Senator Hogg, in September 2009.

TABLE 4. AUSTRALIA'S TRADE IN GOODS AND SERVICES WITH THE AMERICAS (a)

	Exports	Exports		Imports (b)	Imports (b)	
Goods and services	2008 \$m	2009 \$m	Trend growth 2004–2009 %	2008 \$m	2009 \$m	Trend growth 2004–2009 %
United States (c)	17,877	15,238	3.7	37,300	34,896	6.0
Canada	2,334	2,198	-1.5	3,552	2,740	4.9
Mexico	731	897	7.6	1,412	1,241	13.2
Total NAFTA	20,942	18,333	3.1	42,264	38,877	6.2
Central America & Caribbean (d)	308	336	6.7	1,009	993	13.3
Brazil (e)	1,581	921	13.0	1,251	630	7.1
Chile	515	409	21.8	944	839	47.9
Argentina (e)	292	202	19.0	366	366	18.7
Total South America	3,495	2,852	20.2	3,020	2,357	19.4
Total Americas	24,745	21,520	4.8	46,178	39,674	5.9

⁽a) Goods data on a recorded trade basis, services data on a balance of payments basis.

Based on DFAT STARS database, ABS catalogue 5368.0.55.004 and unpublished ABS data.

Relations with **Colombia** were significantly enhanced through the visit of Colombian Minister of Foreign Affairs, Dr Jaime Bermúdez Merizalde, to Australia in March 2010. A key outcome of the visit was a commitment to hold regular political consultations and build on cooperation with Colombia on multilateral issues such as disarmament, the environment, UN reform and trade liberalisation. In Geneva in November 2009, Mr Crean and Mr Luiz Plata Páez, Colombian Minister for Trade, Industry and Tourism, signed a Memorandum of Understanding on Trade and Investment with Colombia, negotiated by the department. Our facilitation of Senator Hogg's visit to Colombia in September 2009 helped establish stronger parliamentary links.

We continued to support enhanced engagement with **Peru**, through our cooperation in APEC and the Trans-Pacific Partnership negotiations. We continued our work to reopen Australia's embassy in Lima in 2010.

We supported a visit by Mr Crean to **Uruguay** to co-chair the Cairns Group Ministerial Meeting in April 2010. CER and Mercosur officials met to resume the CER–Mercosur Dialogue. Bilateral trade and economic relations with Uruguay were furthered through the conclusion of a memorandum of understanding on trade and investment.


In November 2009, we supported Mr Smith's visit to **Cuba**. A key outcome of this was the signing of a memorandum of understanding establishing political cooperation. Cuban Minister for Foreign Affairs, Mr Bruno Rodríguez Parrilla, visited Australia in June 2010, and, as a result, Ministers committed to enhance cooperation to improve health outcomes in the Pacific and the Caribbean.

⁽b) Imports total excludes imports of ABS confidential items (mainly aircraft) from September 2008 onwards.

⁽c) 2008 and 2009 based on unpublished ABS data and include confidential items (including aircraft) imports.

⁽d) Excluding Mexico.

⁽e) Goods data only. Services data is not published by the ABS for these countries.



The then Prime Minister, Mr Rudd, and the Caribbean Community (CARICOM) Secretary-General, Mr Edwin Carrington, in the margins of the Commonwealth Heads of Government Meeting in Trinidad and Tobago, signing a memorandum of understanding formally establishing relations between Australia and CARICOM. Photo: Auspic

We helped to advance relations with the **Caribbean** through support for Mr Rudd's visit to the Commonwealth Heads of Government Meeting (CHOGM) in Trinidad and Tobago in November 2009. In the margins of that meeting, Mr Rudd signed a memorandum of understanding, formally establishing relations with the Caribbean Community (CARICOM), the centrepiece of which was a \$60 million Development Assistance Partnership. We supported Mr Smith's visit to Dominica in May 2010 to address the 13th meeting of CARICOM's Council for Foreign and Community Relations. We worked closely with AusAID and other agencies on Australia's response to the earthquake in **Haiti**, including by facilitating an assistance package and supporting the provision of air traffic controllers.

We supported strengthened regional engagement, including with the Forum for East Asia-Latin America Cooperation through the Parliamentary Secretary for International Development Assistance, Mr McMullan's attendance at the Fourth Foreign Ministers' Meeting in Tokyo in January 2010 and the preceding meeting of senior officials in Buenos Aires. We supported an increase to Australia-based staff numbers in Port of Spain, Mexico and Brasilia and have worked towards the appointment of more honorary consuls in the Caribbean and Latin America.

Under the Special Visits Program, we facilitated visits to Australia by Mr Federico Sturzenegger, President of the City Bank, Argentina, Mr Melitón Arrocha Ruiz, Vice Foreign Minister of Panama and Mr Eduardo Ferreyros Küppers, Vice Minister for Trade, Peru.

We continued to support the work of the **Council on Australia Latin America Relations** to further strengthen Australia's relationship with Latin America and managed the smooth transition of new appointments to the Council (see sub-program 1.1.13).

Outlook

Enhancing Australia's engagement with the United States, including by strengthening strategic, commercial and people-to-people links, will remain a key goal for the department. A rescheduled AUSMIN meeting and bilateral Trade Ministers' meetings will provide significant opportunities to further consolidate the bilateral relationship, as would a visit to Australia by President Obama. Recognising that the Australia–US relationship touches on nearly every aspect of government business, we will continue to coordinate a whole-of-government effort to strengthen Australia's relationship with the United States.

We will continue to maintain the momentum of enhanced relations with Latin America and the Caribbean. Priorities include support for increased high-level political engagement, building bilateral relations in the region with new governments in countries such as Brazil, Colombia and Chile, enhancing relations with Peru through the reopening of the Australian embassy in Lima and strengthening engagement in regional forums.

1.1.4 EUROPE

Overview

The department maintained the momentum in Australia–Europe relations in 2009–10, reflecting Europe's economic and political importance to Australia and our shared approaches to major global challenges.

European integration took a historic step forward with the entry into force of the Treaty of Lisbon. The department advised the Government on the implications for Australia of the treaty, including the creation of new European Union (EU) leadership structures and new powers for the European Parliament. We supported Foreign Minister Smith's engagement with the new High Representative for Foreign Affairs and Security Policy, Baroness Catherine Ashton.

We worked closely with the European Commission (EC) and European member countries of the G20 to respond to the global economic crisis. We led whole-of-government negotiations to update the Australia–EU Partnership Framework and advanced Australia's economic and political interests with the EU through the Framework's broad agenda of cooperation.

We led Australia's inaugural participation in activities of the Asia–Europe Meeting (ASEM) and helped shape the agenda for the ASEM Summit to be held in October 2010, where Australia formally will take up its membership.



Australian Ambassador to Germany, Mr Peter Tesch, addressing guests in the embassy's courtyard for the presentation of the German edition of the memoirs of Australian holocaust survivor, Ms Sabina Wolanski, on 12 May 2010. Photo: Marko Priske, Stiftung Denkmal für die ermordeten Juden Europas/Holocaust Memorial, Berlin

Australia became an Asian Partner for Co-operation of the Organization for Security and Co-operation in Europe (OSCE), strengthening our profile on international security issues in Europe and Central Asia.

We continued to build closer ties with individual EU member states and other European countries in support of Australia's political and security interests. We worked with Australian business to support trade and investment and win better access to European markets.

European Union

The Australia–EU Partnership Framework is a flexible blueprint for practical cooperation between Australia and the EU in the pursuit of common objectives, including an ambitious trade and investment agenda. The department led work that added 19 new initiatives to the updated Partnership Framework, launched in October 2009. Completed activities include signing a Security of Information Agreement and concluding negotiations on an amended Mutual Recognition Agreement. Australian and European officials held an inaugural officials-level dialogue on counter-terrorism and Australia and the EU launched pilot projects for twinned research. With AusAID, we continued to pursue arrangements for delegated aid delivery with the EU, aiming to maximise aid outcomes by capitalising on each party's networks and expertise in the Pacific and Africa. An Australia–EU Comprehensive Air Transport Agreement, which the Government had aimed to conclude in the year under review, remains under negotiation.

Balance Exports 60 000 50 000 40 000 30 000 20 000 10 000 0 -10 000 -20 000 -30 000 2004 2006 2007 2008 2009 2005

FIGURE 11. AUSTRALIA'S TRADE IN GOODS AND SERVICES WITH THE EUROPEAN UNION (a)

(a) Goods data on a recorded trade basis, services data on a balance of payments basis. Based on DFAT STARS database and ABS catalogue 5368.0.55.004.

The department increased engagement with the EU and the EC on G20 issues, including through the first European Commission—Australia Macro-Economic and Financial Dialogue which took place in May 2010 in Canberra. Dialogue with the EC also addressed common approaches to trade liberalisation and progress towards the conclusion of the Doha Round.

In February 2010, we hosted the sixth Australia–EC Trade Policy Dialogue (TPD) between senior officials in Canberra, promoting Australian approaches to the WTO Doha Round negotiations, FTAs and bilateral trade and regulatory issues. We pursued the interests of the services industry in improved market access, particularly for professional services. We continued efforts to ensure the effectiveness of our agreement with the EU to provide early warning of regulatory measures that could affect trade.

We worked with the European Australian Business Council (EABC) to expand links between the Australian and European business communities. A senior-level EABC business delegation held discussions with ministers and senior officials in Canberra before visiting Brussels, Antwerp, Geneva, Lausanne, Istanbul, Paris and London in June 2010.

The Lisbon Treaty, which came into force on 1 December 2009, established a permanent European Council President and a High Representative of the European Union for Foreign Affairs and Security Policy. The European Parliament acquired greater powers, notably in relation to treaty-making, and extended its powers to approve EU legislation in areas of potential interest to Australia such as trade, agriculture, energy, fisheries, transport, immigration and justice. We maintained Australia's engagement with the new leadership following the entry into force of the Lisbon Treaty and advised the Government on the implications of new institutional arrangements for Australia.

In May 2010, the department hosted a visit to Australia by three members of the European Parliament and an adviser. The delegation saw firsthand the benefits of Australia's agriculture reforms, helping to inform debate within the EU about reforms to the EU Common Agricultural Policy. Together with the Australian Customs and Border Protection Service, we engaged members of the European Parliament as part of an advocacy campaign on the Australia–EU Passenger Name Record (PNR) Data Agreement—an important border security instrument which Australia has ratified but which is subject to consideration by the European Parliament.

For the first time, Australia participated in activities of the Asia–Europe Meeting (ASEM). We helped shape the agenda for the ASEM Summit in October 2010, at which Australia will formally take up membership.

European security

Australia continued to make a major contribution to the North Atlantic Treaty Organization (NATO)-led International Security Assistance Force (ISAF) in Afghanistan. Australia's Special Envoy for Afghanistan and Pakistan, Mr Ric Smith, attended the ISAF Foreign Ministers' Meeting in Brussels in December 2009. The department supported the attendance of Foreign Minister Smith and Mr Ric Smith at the ISAF Foreign Ministers' Meeting in Tallinn, Estonia, in April 2010.

In December 2009, representations by the department culminated in Australia becoming an Asian Partner for Co-operation of the Organization for Security and Co-operation in Europe (OSCE). The department supported Foreign Minister Smith's visit to OSCE headquarters in Vienna in February 2010. With AusAID, we are contributing to OSCE projects which combat transnational crime.



The Minister for Foreign Affairs, Mr Smith, meeting with the French Minister for Foreign and European Affairs, Mr Bernard Kouchner, at the NATO Foreign Ministers' Meeting in Tallinn, Estonia.

Europe—bilateral relationships

The department supported Australia's close cooperation with the **United Kingdom** (UK), including in the G20, in Afghanistan as part of the ISAF mission, and on climate change. We coordinated two visits to the UK by Mr Smith, as well as the then Trade Minister Crean's visit to London in January 2010, which reinforced the strong partnership between the two countries. We also supported a range of other senior visits which helped sustain the depth and breadth of our engagement with the UK. Under the National Security Partnership, we contributed to the success of a visit to Australia by then UK Minister for International Defence and Security, Baroness Taylor.

The year 2010 marks the centenary of Australia's diplomatic representation in the UK. The Australian High Commissioner hosted a reception at Australia House attended by Queen Elizabeth II, Prince Philip and the then UK Foreign Secretary, Mr David Miliband. Mr Smith launched a book about the history of Australian High Commissioners to the UK. Following the change of government in the UK in May 2010, we worked with the new UK Government to underline the strength of bilateral relations and promote continued close cooperation on shared interests.

We supported visits to **Germany** by the then Prime Minister, Mr Rudd, in July 2009 and the Minister for Innovation, Industry, Science and Research, Senator Carr, in June 2010. Mr Rudd and the German Chancellor, Dr Angela Merkel, announced closer cooperation on financial reform through the G20, climate change, counter-terrorism and in Africa and Afghanistan. We organised a senior officials' meeting in Berlin in May 2010, consolidating the closer practical engagement between the two countries and identifying new areas for cooperation.

We strengthened engagement with **France**. Bilateral political-military and military-military talks were held in Paris in November 2009. We coordinated Mr Smith's April 2010 visit to France for Anzac Day commemorations at Villers-Bretonneux and arranged his bilateral talks. With the Department of Veterans' Affairs, we organised attendance by Mr Griffin, Minister for Veterans' Affairs, at the January 2010 ceremonial re-burial of an unidentified World War I soldier at Fromelles, where Mr Griffin also advanced Remembrance Trail projects with his French counterpart. In May 2010, we organised a senior officials' dialogue in Paris, identifying potential for closer engagement on a number of political, economic and development challenges, including in the Pacific, Africa and Asia and on climate change. We initiated dialogue between the department's policy planning branch and its French counterpart. In March 2010, we supported a successful Australia–France 1.5-track strategic dialogue between the Lowy Institute and the French Foundation for Strategic Research.

We contributed to renewed engagement with the **Russian Federation**, culminating in the visit to Moscow by Mr Smith in April 2010. Outcomes from the visit included the commitment to ratify the Australia–Russia Nuclear Cooperation Agreement and to broaden reciprocal access to education scholarship programs. We worked closely with the Department of Agriculture, Fisheries and Forestry to secure access to the Russian market for Australian meat producers.



The Minister for Foreign Affairs, Mr Smith, with the Russian Minister for Foreign Affairs, Mr Sergey Lavrov, in Moscow on 22 April 2010.

Photo: Sergei Karpukhin / Reuters / Picture Media

In April 2010, we supported the visit of the Governor-General, Ms Quentin Bryce, to **Turkey** for Anzac Day commemorations and an official program of bilateral discussions that included witnessing the signature of Double Taxation and Air Services Agreements. Close coordination with the Department of Veterans' Affairs and the Turkish and New Zealand governments ensured a highly successful Anzac Day commemoration on the Gallipoli peninsula. We hosted Mr Suat Kiniklioglu, Turkish Member of Parliament and Deputy Chairman for External Affairs, Justice and Development Party (AKP), on a visit to Australia. The Speaker of the House of Representatives, Mr Jenkins, visited Turkey in December 2009, strengthening parliamentary links.

The department arranged a program for Mr Smith's visit to **Spain** in February 2010, including meetings with King Juan Carlos, the Prime Minister, Mr José Rodríguez Zapatero, the Foreign Minister, Mr Miguel Moratinos and other senior members of the Spanish Government. During the visit, Spain and Australia agreed to cooperate in the delivery of aid in Africa.

Australia's joint efforts with the **Netherlands** in Afghanistan were a continued focus of the bilateral relationship. Relations with **Switzerland** continued to be underpinned by strong trade and investment links; in February 2010, Australia offered to open negotiations on a double taxation agreement (DTA).

Mr Smith visited **Austria** in February 2010. With Austria's Federal Minister for Social Affairs, Labour and Consumer Protection, Mr Rudolf Hundstorfer, he signed the Second Protocol to the Agreement between Australia and the Republic of Austria on Social Security. Mr Smith announced in Vienna that Australia and Austria would renegotiate their DTA.

In March 2010, Mr Crean met **Belgium**'s Minister for the Economy, Mr Vincent Van Quickenborne, during the latter's visit to Australia with a Belgian business delegation.

The department strengthened links at senior levels with the **Holy See**. We coordinated a visit by the then Prime Minister, Mr Rudd, to the Holy See in July 2009, where he had an audience with Pope Benedict XVI and a meeting with Vatican Secretary of State Cardinal Tarcisio Bertone.

We welcomed a visit by **Ireland**'s Minister of State for Trade and Commerce, Mr Billy Kelleher, for St Patrick's Day celebrations in 2010.

The department supported Mr Smith's October 2009 visit to Warsaw and facilitated his signature of the Australia–**Poland** Social Security Agreement. Through our embassy in Warsaw, the department was engaged in holocaust-related matters, including supporting guidelines for the restitution of seized assets.

The department advanced ties with the Nordic countries, including **Sweden**, **Denmark**, **Norway** and **Finland**. We supported Mr Smith's visit to **Sweden** in October 2009, providing the opportunity to sign a memorandum of understanding formalising Sweden's Foundation Membership of the Global Carbon Capture and Storage Institute. Mr Rudd and the Minister for Climate Change and Water, Senator Wong, visited Denmark in December 2009 to attend the 15th Conference of Parties to the United Nations Framework Convention on Climate Change.

Relations with **Hungary** continued to expand, including through our hosting of senior officials' talks in Canberra in July 2009 and high-level visits. Mr Smith met his then counterpart, Mr Peter Balazs, in July 2009 in Budapest and President László Sólyom visited Australia in September-October 2009. Dr Tibor Navracsics, then Parliamentary Floor Leader of the Fidesz party, visited Australia in August 2009 as part of our Special Visits Program. He has since been appointed Deputy Prime Minister in the new Fidesz Government.

Mr Smith visited **Slovakia** in February 2010, the first visit by an Australian Foreign Minister to this central European country. The visit focused on both countries' commitment to Uruzgan Province in Afghanistan.



The then Minister for Trade, Mr Crean, with the Belgian Minister for the Economy, Mr Vincent Van Quickenborne, in Melbourne on 3 March 2010.

L-R: Mr Alain Speeckaert, CEO, Sibelco; Mr Bernard Van Milders, CEO, Flying Group & Chairman, Chamber of Commerce; Mr Luc Luwel, General Manager, Chamber of Commerce; Mr Vincent Van Quickenborne, Belgian Minister for Economy; Mr Crean, the then Minister for Trade; Mr Marc Saverys, CEO, CMB (Compagnie Maritime Belge); H.E. Patrick Renault, Ambassador of Belgium to Australia; Ms Nathalie Surmont, Flanders Trade Commissioner.

The department supported the visit to **Italy** of Mr Rudd and Senator Wong for the G8 Summit in July 2009, during which Australia, Italy and the US launched the Global Carbon Capture and Storage Institute. A visit to Australia in July 2009 by Secretary of State for Foreign Affairs, Ms Stefania Craxi, enabled discussion of bilateral and shared interests, including the global economic crisis and Italy's perspectives on Australia as a trade hub into Asia. We also supported the visit to Italy by Senator Carr, Minister for Innovation, Industry, Science and Research, in June 2010, to promote the Australia–New Zealand bid to host the Square Kilometre Array radio telescope.

Personal Profile:

Richard Maude



Mr Richard Maude, First Assistant Secretary, Europe Division (far right), with the Minister for Foreign Affairs, Mr Smith, Australian Ambassador to Russia, Ms Margaret Twomey, and Assistant Advisor to Mr Smith, Mr Michael Kachel, during a visit to Moscow in April 2010 as part of the Government's renewed engagement with Russia.

Richard Maude is head of the department's Europe Division. Europe is one of Australia's largest trading and investment partners and is a region with which we share common approaches to many global challenges. Migration from European countries to Australia has laid the foundation for enduring people-to-people links.

With his team, Richard coordinates
Australia's bilateral relations with
51 European countries as well as with the
European Union (EU), the North Atlantic
Treaty Organization (NATO), the Organization
for Security and Cooperation in Europe
(OSCE) and the Asia-Europe Meeting (ASEM)
process. Our Europe Division works closely
with other government departments and
agencies and with Australia's embassies and
high commissions in Europe, to advance our
political, economic and security interests.

"It's an exciting time to be working on Europe—there's a lot happening in our relationships. We are joining the Asia-Europe Meeting and have become an Asian Partner of the OSCE. We are also working closely with European countries and the European Union in Afghanistan and on the global financial crisis in the G20."

We supported Mr Smith's visit to **Malta** in July 2009, which reflected the longstanding people-to-people links that underpin the relationship between our two countries.

Australia maintained its strong support for the settlement negotiations in **Cyprus**, including through the work of Australia's Special Representative for Cyprus, Ambassador David Ritchie, and the ongoing provision of police personnel to the United Nations Force in Cyprus. In July 2009, Mr Smith met the United Nations Good Offices Mission to reaffirm the importance Australia attaches to a resolution of the dispute. Ambassador Ritchie undertook discussions with Turkish and Greek Cypriot representatives on the island in November 2009, followed by community consultations in Australia.

The visits in October 2009 of Prime Minister Mr Nikola Gruevski of **the former Yugoslav Republic of Macedonia** and President Mr Georgi Parvanov of **Bulgaria** were the first such visits from either country, marking a new phase in our bilateral relations. During his visit, Mr Gruevski and Mr Rudd signed a Social Security Agreement.

With the Department of Families, Housing, Community Services and Indigenous Affairs, we continued efforts to facilitate the repatriation of Indigenous remains. We succeeded in arranging the return of remains from institutions in the UK, Austria and the Netherlands.

TABLE 5. AUSTRALIA'S TRADE IN GOODS AND SERVICES WITH EUROPE (a)

	Exports	Exports		Imports (b)	Imports (b)	
Goods and services	2008 \$m	2009 \$m	Trend growth 2004–2009 %	2008 \$m	2009 \$m	Trend growth 2004–2009 %
United Kingdom	13,741	13,250	8.7	14,935	11,095	5.2
Germany	3,085	2,643	5.3	12,667	11,719	5.6
Italy	2,024	1,344	-2.1	6,246	5,697	4.3
France (b)	2,491	1,907	8.1	5,884	4,943	0.3
Netherlands	4,066	2,482	6.8	2,659	2,567	7.6
Total European Union 27 (b)	32,278	25,992	6.0	59,707	51,219	5.4
Russian Federation	1,219	694	28.7	687	437	40.8
Other Europe	3,383	2,327	12.7	6,328	6,410	12.7
Total Europe (b)	36,880	29,013	6.9	66,722	58,066	6.2

⁽a) Goods data on a recorded trade basis, services data on a balance of payments basis.

Based on DFAT STARS database and ABS catalogue 5368.0.55.004.

Outlook

The department will continue to advance Australia's bilateral relations with European countries and work to enhance trade and investment ties. We will pursue closer strategic engagement with France and Germany and further strengthen our deep ties with the United Kingdom under its coalition government. We will build on progress made in our relations with Russia and Turkey, both bilaterally and in forums such as the G20. We will also broaden ties with other non-EU member countries, drawing on people-to-people links and trade and investment opportunities.

We will lead a whole-of-government review of the Australia–EU Partnership Framework, to be relaunched at Australia–EU Ministerial Consultations in 2011, while pursuing implementation of the current Framework. We will maintain Australia's profile and access with the new post-Lisbon Treaty leadership of the EU. We will increase our engagement with the European Parliament. We will continue our advocacy for EU ratification of the 2008 Australia–EU PNR Data Agreement.

We will continue to assess developments in the EU's trade policies, promote Australia's trade interests and work closely with the EU on efforts to conclude the Doha Round. We will work with European members of the G20 to ensure the ongoing effectiveness of responses to the global economic crisis and the full implementation of commitments made by G20 leaders. We will continue to strengthen our security cooperation with Europe by advancing our relations with NATO, notably in the context of our troop deployment to Afghanistan. We will also consolidate our participation and engagement as an Asian Partner for Co-operation with the OSCE and as a new member of ASEM.

⁽b) Imports total excludes imports of ABS confidential items (mainly aircraft) from September 2008 onwards.

1.1.5 SOUTH AND WEST ASIA, MIDDLE EAST AND AFRICA

Overview

The department continued to play a key role in shaping Australia's whole-of-government engagement in Afghanistan, including work to enhance Australia's contribution to international diplomatic, development and governance efforts.

Australia and India announced a Strategic Partnership, issued a Joint Declaration on Security Cooperation and completed a Joint Free Trade Agreement (FTA) Feasibility Study. The department implemented a substantial public diplomacy program following extensive negative media reporting in India on attacks on Indian students in Australia. We worked with other government agencies to reform education and migration arrangements for overseas students.

We forged a strategy to invigorate and strengthen Australia's relationship with Pakistan. This included practical initiatives to expand defence cooperation, law enforcement ties, development assistance and strategic dialogue.

We supported the development of Australia's significant post-conflict humanitarian response in Sri Lanka. We worked closely with the Sri Lankan Government to combat people smuggling and called on them to pursue reconciliation with all ethnic groups.

Supporting international efforts to address deep concern about Iran's nuclear program, we led whole-of-government policy on Iran. We also led implementation of UN Security Council Resolution 1929, which imposed an additional series of sanctions measures against Iran's proliferation-sensitive nuclear and missile programs, and the introduction of further autonomous sanctions.



Australian Special Envoy for Afghanistan and Pakistan, Mr Ric Smith AO PSM, AusAID Director-General, Mr Peter Baxter, Australian Ambassador to Afghanistan, Mr Paul Foley, and representatives from DFAT, AusAID, the Australian Federal Police and the Australian Defence Force, meeting with their Dutch colleagues in Uruzgan Province, Afghanistan.

TABLE 6. AUSTRALIA'S TRADE IN GOODS AND SERVICES WITH COUNTRIES IN SOUTH ASIA AND THE GCC (a)

	Exports	Exports		Imports	Imports	
Goods and services	2008 \$m	2009 \$m	Trend growth 2004–2009 %	2008 \$m	2009 \$m	Trend growth 2004–2009 %
India	16,530	18,174	24.0	2,537	2,697	15.2
Bangladesh (b)	256	409	7.2	54	148	21.1
Pakistan (b)	432	528	0.8	169	163	2.4
Other South Asia (b)	296	287	4.6	112	111	6.3
Total South Asia	17,514	19,398	22.0	2,872	3,119	14.1
Bahrain (b) (c)	178	143	7.9	213	84	-0.7
Kuwait (b)	501	489	-0.3	481	354	26.3
Oman (b)	705	375	18.5	14	97	105.7
Qatar (b)	183	182	9.5	402	443	13.3
Saudi Arabia (b)	2,494	1,724	-0.2	890	631	-10.4
United Arab Emirates (b)	3,924	2,108	20.0	2,316	2,147	32.8
Total GCC (b)	7,984	5,020	8.9	4,316	3,756	12.6

⁽a) Goods data on a recorded trade basis, services data on a balance of payments basis.

We led government efforts to enhance engagement with countries in the Middle East, in particular with Gulf Cooperation Council (GCC) countries. This included supporting a number of visits to the region.

We coordinated the implementation of six bilateral memorandums of understanding (MOUs) with the Iraqi Government.

We continued to strengthen relations with Africa. We worked closely with AusAID on Australia's expanded development assistance program. We facilitated the establishment of diplomatic relations with São Tomé and Principe, Togo, Equatorial Guinea, Cape Verde, Central African Republic and Somalia.

Afghanistan

In 2010, the Government committed to increasing Australia's contribution to integrated civil-military efforts in Afghanistan, including through the provision of additional diplomatic, aid and policy personnel and heading the multinational Provincial Reconstruction Team (PRT) to replace the Netherlands in Uruzgan from August 2010. The department played a key role in planning for this enhanced engagement, and will continue to coordinate Government activity and interaction with our key partners on international efforts in Kabul and other capitals.

⁽b) Goods data only. Services data is not published by the ABS for these countries.

⁽c) Excludes exports of alumina (aluminium oxide) to Bahrain which are confidential in ABS trade statistics.

Based on DFAT STARS database and ABS catalogue 5368.0.55.004.

The department facilitated the participation of the Minister for Foreign Affairs, Mr Smith, and the Special Envoy for Afghanistan and Pakistan, Mr Ric Smith, at a number of international forums on Afghanistan. These included the London Conference on Afghanistan in January 2010 and the North Atlantic Treaty Organization/International Security Assistance Force Foreign Ministers' Meeting in Tallinn, Estonia, in April 2010. These multilateral conferences provided important opportunities for the international community to promote effective coordination with the Afghan Government on security, development and governance.

India

In November 2009, we supported the visit to India by the then Prime Minister, Mr Rudd. During the visit, it was jointly agreed to elevate the relationship to the level of a strategic partnership. A Joint Declaration on Security Cooperation was issued and, in a joint statement, both countries committed to boosting: defence and security cooperation; regional and multilateral cooperation; economic engagement; cooperation in energy, climate change and water resources; science and education links through knowledge partnership; and cultural and sporting ties. Australia announced a further \$50 million contribution to the Australia–India Strategic Research Fund, which was matched by India. Australia also announced a major increase in its diplomatic presence in India, including in our consulates-general in Chennai and Mumbai, to underpin the growth of the strategic partnership.



The then Prime Minister, Mr Rudd, meeting with the President of India, Mrs Pratibha Patil, at the Presidential Palace in New Delhi on 12 November 2009. Photo: Raveendran / AFP

Australia's trade and economic relationship with India grew strongly over the past year. India became Australia's third-largest export market in 2009, up from fifth in 2008 and seventh in 2007. Total exports to India were worth \$18.2 billion in 2009. Australia's

exports to India have grown at an average annual rate of 24 per cent over the past five years.

To further strengthen ties with India, we supported nine ministerial visits there. These included two visits each by Mr Smith and the then Minister for Trade, Mr Crean, as well as visits by the then Deputy Prime Minister, now Prime Minister, Ms Gillard, the Treasurer, now also Deputy Prime Minister, Mr Swan, Minister for Resources and Energy, Mr Ferguson, Minister for Immigration and Citizenship, Mr Evans, and Minister for Sport, Ms Ellis. The visit by Mr Smith in October 2009 for the annual Foreign Ministers' Framework Dialogue prepared the ground for the Prime Ministerial visit. Mr Crean's May 2010 visit for the 12th meeting of the Joint Ministerial Commission with his Indian counterpart, Commerce and Industry Minister, Mr Anand Sharma, advanced the economic relationship. The trade ministers announced the completion of the Australia–India joint FTA feasibility study, which recommended that both governments consider negotiation of a comprehensive bilateral FTA. Mr Crean and Mr Sharma endorsed the feasibility study recommendation, noting that both sides would need to undertake further internal processes before negotiations could be launched.

In 2009–10, the department also supported meetings for Mr Smith and Mr Crean with visiting Indian Ministers including Minister of External Affairs, Mr SM Krishna, Minister of Human Resource Development, Mr Kapil Sibal, Minister of Overseas Indian Affairs, Mr Vayalar Ravi, and Minister of Power, Mr Sushil Kumar Shinde.

Attacks on Indian students in Australia were of concern to Australian and Indian governments. Heightened media interest caused significant damage to Australia's image in India. We established a unit to coordinate the Government's responses to the issue, work closely with state and territory governments and contribute to reforms to education and migration arrangements.

We led a substantial public diplomacy program to deepen understanding of Australia in India. This included five group visits of a total of 25 Indian journalists under the International Media Visits Program, and an internship for an Indian TV journalist with Australia Network. We also hosted three visits by emerging Indian politicians under the Special Visits Program, as well as two visits by influential Indian commentators under the auspices of the Australia–India Council. In May, we sponsored the 2010 New Delhi Advance Summit. Through these activities, we presented a contemporary view of Australian culture and society, and highlighted the strengths of the bilateral relationship. (For further information on India-related public diplomacy activities, see sub-program 1.1.13).

Pakistan

The department helped drive a revitalised strategy on Australia's engagement with Pakistan, which supported that country's efforts to address security, economic, development and governance challenges, and advanced our interests in strengthened regional stability. We worked with other agencies on a range of practical initiatives, including increased defence training, law enforcement and counter-terrorism capacity building, strategic dialogue and expanded development and humanitarian assistance. We also led Australia's participation in the Friends of Democratic Pakistan (FoDP).

Sri Lanka

Working with AusAID, the department supported a major increase in Australian assistance to Sri Lanka, to address the post-conflict humanitarian needs of internally displaced people.

Mr Smith visited Colombo in November 2009. During the visit, Mr Smith and the then Sri Lankan Foreign Minister, Mr Rohitha Bogollagama, signed a joint statement and witnessed an MOU on cooperation in people smuggling. Australia and Sri Lanka have worked together closely to disrupt people smuggling ventures. The department, including through support for the work of Mr John McCarthy as Special Envoy on Sri Lanka, was active in promoting international engagement with Sri Lanka.

During his visit, and also in two statements to Parliament in September 2009 and March 2010, Mr Smith called on Sri Lanka to take advantage of the opportunity afforded by the end of the conflict to pursue genuine reconciliation and a political solution acceptable to all of its ethnic groups. Mr McCarthy reiterated these points during his two visits to Sri Lanka.

We also held two dialogues with Tamil community representatives in Australia. Mr Smith attended the inaugural dialogue in September 2009.

Bangladesh, Nepal, Bhutan and Maldives

The department advanced trade and economic links with **Bangladesh**, including supporting trade liberalisation and micro-economic reform in the energy sector. We supported a March 2010 visit to Bangladesh by Mr Mick Gooda, Aboriginal and Torres Strait Island Social Justice Commissioner, to share experiences on development of indigenous communities in Australia and Bangladesh.

In 2010, Australia and **Nepal** marked 50 years of diplomatic relations with a series of celebrations in both countries. The department supported the April 2010 visit to Nepal by Parliamentary Secretary for International Development Assistance, Mr McMullan. This was the first high-level visit from Australia since 1985 and it provided an opportunity to express Australia's support for Nepal's peace process and an ongoing mandate for the United Nations Mission in Nepal and the Office of the High Commissioner for Human Rights. Mr McMullan also announced \$800 000 to support the establishment of an Electoral Resource Centre.

We supported a visit to Australia by the President of **Maldives**, Mr Mohamed Nasheed. This visit provided a useful opportunity to underline Australia's support for democracy and our commitment to cooperation in international climate change negotiations.

South Asian Association for Regional Cooperation

Australia participated for the first time as an observer at the South Asian Association for Regional Cooperation (SAARC) Summit in Bhutan in April 2010. With support from the department, Mr McMullan represented Australia, delivering an opening address which underlined Australia's shared interests with the region in security, economic growth and

democracy. He also announced Australia's contribution of \$1 million for an agriculture project aimed at improving water sustainability to address food security in South Asia, which will be delivered by the Australian Centre for International Agricultural Research (ACIAR) and the Commonwealth Scientific and Industrial Research Organisation (CSIRO).

Middle East

The department led whole-of-government policy on **Iran** to support international efforts to address concerns about Iran's nuclear program. This included implementation of United Nations Security Council Resolution 1929 and imposing new autonomous sanctions against Iran. We conveyed the Government's concern to Iranian officials over the human rights situation in Iran, especially following the presidential election in June 2009.

We intensified engagement with the **Gulf countries** (Saudi Arabia, United Arab Emirates (UAE), Qatar, Kuwait, Bahrain and Oman), including through agreement to hold the Australia-GCC Foreign Ministers Strategic Dialogue and cooperation in the areas of counter-terrorism, defence, law enforcement and trade. We also continued to facilitate closer engagement with other countries in the Middle East and North Africa. We supported high-level visits to the region, including by the Governor-General (to the UAE), Minister for Resources and Energy (to Qatar), the Assistant Treasurer (to the UAE, Qatar and Bahrain), the Minister for Innovation, Industry, Science and Research (to Kuwait, Saudi Arabia, Syria and the UAE), and the Minister for Environment Protection, Heritage and the Arts (to Morocco). We undertook senior officials' talks with the GCC and Egypt.

In February 2010, we supported the visit to Australia by **UAE** Foreign Minister, Sheikh Abdullah bin Zayed Al-Nahyan, including signing of an MOU on the establishment of a Joint Committee on Consular Affairs. We also supported a visit by the Saudi Arabian Minister of Higher Education, Dr Khalid Al Ankary.



The Minister for Foreign Affairs, Mr Smith, with the Foreign Minister of the United Arab Emirates, His Royal Highness Sheikh Abdullah bin Zayed Al-Nahyan, signing a Memorandum of Understanding on the establishment of a Joint Committee on Consular Affairs between Australia and the UAE.

The department supported the Government in its response to the abuse of Australian passports in connection with the assassination of a senior Hamas figure and provided advice in relation to the Government's response to the Gaza flotilla incident. We continued to support efforts to achieve peace and stability in the Middle East. This included strong support for **Israel's** security, and a two-state solution.

Australia provided over \$45.9 million in 2009–10 for the development of Palestinian institutions and humanitarian assistance.

We continued to work closely with the Government of **Iraq** to broaden the bilateral relationship, including by coordinating the implementation of six MOUs—on agriculture; resources and energy; trade cooperation; cooperation in education, training and research; health cooperation; and security and border control. In April 2010, we led the first senior officials' talks in Baghdad.

Personal Profile:

Ann Harrap



Photo: Courtesy of Blue Media

Having served her first posting in South Africa from 1994 to 1997, Ann Harrap returned to Pretoria as High Commissioner in December 2008. Accredited to seven countries in southern Africa (Botswana, Namibia, Swaziland, Lesotho, Mozambique, Angola and South Africa), she advocates Australia's growing political, economic and security interests on the continent to a wide range of government, business, media and community organisations. She highlights Australia's expanded development assistance program in Africa, and is particularly proud of the Australia Awards program, through which up to 1000 scholarships will be offered to African students by 2013.

In 2010, one of Ann's biggest challenges was coordinating the High Commission's consular and public diplomacy effort during the FIFA World Cup. As over 10 000 Australians visited South Africa for the tournament, innovative consular contingency planning was needed. At match locations, Pretoria's consular teams operated out of 'mobile embassies' (specially-badged mobile homes) to deliver consular services.

"To be a High Commissioner in Africa at a time when the continent is really going places, politically and economically—and when the Government is keen to enhance Australia's engagement with the constituent countries and the continent as a whole—is a tremendous opportunity. I was in South Africa for the first democratic election in 1994, for the famous racially-unifying South African victory in the Rugby World Cup in 1995, and for the successful hosting of the largest sporting event on earth, the FIFA World Cup in 2010—it doesn't get much better than that!"

Africa

The department worked with the Department of Defence and AusAID to build contact with the **African Union** (AU). Mr Smith announced that Australia would open a new embassy in Addis Ababa, Ethiopia, the seat of the AU, to advance our regional engagement and boost relations with **Ethiopia**. We supported the visit to Australia by the Deputy Chairperson of the AU Commission, Mr Erastus Mwencha, who met Mr Smith, Mr McMullan and a range of senior officials.



The then Minister for Trade, Mr Crean, signing a document that renewed a framework for bilateral cooperation on climate change with the South African Minister of Water and Environmental Affairs, Ms Buyelwa Sonjica, during his visit in February 2010.

We supported a visit by Mr Smith to **South Africa** and **Botswana** in January 2010. In South Africa, Mr Smith met senior South African ministers, including Vice-President Mr Kgalema Motlanthe, and agreed to annual foreign minister meetings. In Botswana, Mr Smith conducted meetings with Botswana's President and Foreign Minister. He signed an action plan to increase bilateral cooperation and visited the headquarters of the Southern African Development Community.

We also supported a visit in February 2010 by Mr Crean to South Africa, Australia's largest trading partner in Africa, to advance Australia's economic interests. Mr Crean met South African economic ministers and renewed Australia's climate change partnership with South Africa. He also led Australia's official delegation to the Mining Indaba conference in Cape Town, holding bilateral discussions with mining ministers from South Africa, Tanzania, Mozambique, Ghana, Senegal, Eritrea, Namibia and Mali.

The department supported increased high-level political engagement with the region, including the visit to Australia by **Ghana's** Foreign Minister, Alhaji Muhammad Mumuni and the Foreign Minister of **Mozambique**, Mr Oldemiro Baloi. We also coordinated a range of other senior visits, including those by the Treasurer-General of the African National Congress of South Africa, Dr Mathews Phosa, the Assistant Minister of Livestock Development from Kenya, Mr Aden Duale, and Dr Kwesi Aning of the Kofi Annan International Peacekeeping Training Centre based in Ghana.

Personal Profile:

Stuart Mooney



Mr Stuart Mooney, Second Secretary in Abuja, Nigeria, distributes health supplies to workers at the Primary Health Centre in Kabusa, Nigeria, as part of a Direct Aid Program project.

In April 2010, the Australian High Commission in Abuja welcomed Stuart Mooney to its team of officers, charged with enhancing relations with Nigeria and other countries of non-resident accreditation in the region. In his role as Second Secretary, Stuart promotes Australia's international trade policy, reports on political and economic developments, assists Australians in the region as Vice-Consul, and undertakes a range of other functions to ensure the ongoing operation of this small post.

"It's an exciting time to be working at the coalface of Australian foreign policy, as we strengthen our engagement with West Africa. I feel honoured to contribute toward Australia's growing diplomatic, trade, security and development relationships with African nations as they emerge onto the world stage. On a personal level, it is a great privilege to live with and learn from such a colourful and vibrant people as the Nigerians, notwithstanding some of the challenges of living in sub-Saharan Africa."

The promotion of Australia's commercial engagement in Africa remained a key focus for the department, especially in the natural resources sector. There were more than 150 Australian resources companies active in 40 African countries. We again hosted, with Austrade, major promotions of Australian mining expertise at the Africa Down Under Conference in Perth in September 2009, and at the Mining Indaba conference in Cape Town in February 2010.

We led Australia's efforts to press for political reform and economic reconstruction in **Zimbabwe**. With AusAID, we worked to expand Australia's development assistance from humanitarian relief to focus on economic recovery. We also supported visits to Australia by two key reform-minded Zimbabwean ministers: Finance Minister, Mr Tendai Biti; and Education, Sports, Arts and Culture Minister, Senator David Coltart. We worked with other agencies to respond to humanitarian crises in Africa, including in **Sudan** and **Somalia**, and worked through the United Nations Peacebuilding Commission to support peace-building efforts in **Burundi** and **Sierra Leone**.

Outlook

A major focus will be support for Australia's enhanced civilian contribution in Afghanistan.

The department will continue to seek to deepen relations with India, including by taking forward the strategic partnership and moving towards the commencement of FTA negotiations.

We will continue to lead the Government's enhanced, long-term engagement with Pakistan. We will also continue to work with the international community, including as a member of the Friends of Democratic Pakistan, to support the democratically elected Government of Pakistan.

Working with the international community to address concerns about Iran's nuclear program will be a high priority for the department.

In the Middle East, we will continue to build closer relations with the GCC and its member states, and enhance engagement with other countries in the Middle East and Africa. We will also continue our close engagement with the Government of Iraq, in coordination with other agencies, to assist Iraq's reconstruction and development. We will continue to cooperate closely with Israel and provide support for the Middle East peace process.

The department, including through the new embassy in Addis Ababa, will work with other agencies to advance Australia's engagement with African countries, regional organisations and the African Union. We will continue to promote Australian investment and the activities of Australian companies in Africa, and to deepen cooperation on political, development, and peace and security issues.



The Minister for Foreign Affairs, Mr Smith, with the Ghanaian Minister for Foreign Affairs and Regional Integration, Alhaji Muhammad Mumuni, in Canberra on 30 June 2010 Photo: Mark Graham

1.1.6 PACIFIC

Overview

Australia's role as host and Chair of the 40th Pacific Islands Forum Leaders' meeting, held in Cairns in August 2009, highlighted our strong commitment to working with regional countries to address their economic, development and security challenges.

The department had a key role in preparing and hosting the meeting. During Australia's year as Chair of the Forum, we led whole-of-government efforts to implement the meeting's outcomes. A major priority was working with AusAID to implement the Cairns Compact on Strengthening Development Coordination in the Pacific. We also led Australia's efforts to implement the Leaders' decision to negotiate a new regional trade and economic agreement—the Pacific Agreement on Closer Economic Relations (PACER) Plus.

We strengthened Australia's bilateral relationships in the region. We helped to deepen relations with New Zealand by supporting the implementation of economic integration and other initiatives. We increased Australia's engagement with Papua New Guinea, in particular on the development of the major PNG Liquefied Natural Gas project. We led Australia's support for Solomon Islands, bilaterally and through the Regional Assistance Mission to Solomon Islands. In the aftermath of the tsunami in August 2009, we coordinated Australia's assistance to Tonga and Samoa. We continued to work with other regional countries and the international community to encourage a return to democracy in Fiji.

2009 Pacific Islands Forum

The department played a major role in Australia's hosting of the 40th Pacific Islands Forum Leaders' meeting, held in Cairns in August 2009. In addition to supporting the smooth organisation of the meeting, we worked closely with other government agencies to develop an ambitious policy agenda for the then Prime Minister, Mr Rudd, in his capacity as Chair, to take forward with other Leaders.

The outcomes of the meeting, including the Cairns Compact on Strengthening Development Coordination in the Pacific and the Climate Change Call to Action, were designed to build the capacity, deepen resilience and lift living standards of Forum island countries.

Pacific engagement

During Australia's year as Pacific Islands Forum Chair, the department contributed strongly to the whole-of-government efforts to implement the outcomes of the Cairns meeting. We coordinated the implementation of Australia's enhanced regional engagement with the Pacific, including through our leadership of the high-level Pacific Engagement Strategy Steering Group. We worked closely with the Pacific Islands Forum Secretariat and other regional organisations, and led Australia's engagement with other Forum countries and post-Forum Dialogue partners.



The then Prime Minister and Chair of the Pacific Islands Forum, Mr Rudd, and the Premier of Niue and outgoing Chair of the Pacific Islands Forum, Mr Toke Talagi, speaking at the media conference held with other Forum Leaders in Cairns in August 2009.

Photo: Auspic

We supported AusAID in making progress to achieve more effective coordination of development resources and improved development outcomes through the implementation of the Cairns Compact. We also worked with AusAID to reach agreement on Pacific Partnerships for Development with Palau, the Federated States of Micronesia and the Republic of the Marshall Islands. In cooperation with other agencies, we worked to begin implementing the climate change adaptation and other initiatives agreed in August 2009.

At the Cairns meeting, Australia offered to develop bilateral Security Partnerships to enhance the capacity of the Forum island countries to respond to complex external security challenges. The department led the successful negotiation of the first of the Security Partnerships with Kiribati and Samoa.

We worked closely with other departments to implement the Pacific Seasonal Worker Pilot Scheme, including through support for negotiation of a memorandum of understanding with Papua New Guinea on its participation in the Scheme. We helped to manage, with participating countries, the reduced demand for workers under the Scheme as a result of the global economic crisis.

We played an active role in Australia's hosting, in June 2010, of a Forum Energy Ministers' Meeting, aimed at improving energy security in the Pacific. We were also strongly involved in preparations for a Joint Pacific Fisheries and Law Enforcement Ministers' Meeting, hosted by Australia in July 2010, which agreed to recommend that Pacific Island Forum Leaders begin negotiations for a new treaty to enhance the protection of Pacific fisheries.

At the Cairns meeting, Pacific Leaders agreed to the negotiation of a new regional trade and economic agreement—the Pacific Agreement on Closer Economic Relations (PACER) Plus. These negotiations will enhance the long term capacity of Forum island countries to

take greater advantage of trade and economic opportunities. The department undertook consultations with domestic stakeholders, and a summary of their views was tabled in Parliament by the then Minister for Trade, Mr Crean, in August 2009. We supported a Forum Trade Ministers' Meeting in Brisbane in October 2009, which agreed on a framework to guide the PACER Plus negotiations.

In close consultation with other agencies, we developed detailed Australian positions on the priority negotiating issues, and made progress on these at a PACER Plus officials' session, held in mid-April 2010. We supported Mr Crean's participation in the April 2010 Forum Trade Ministers' Meeting, which advanced the PACER Plus negotiations.

New Zealand

The department contributed to a deepening of the trans-Tasman relationship by assisting with the implementation of a wide range of initiatives agreed by Australian and New Zealand Prime Ministers at their March and August 2009 meetings.

The department worked in concert with other agencies to deepen economic and trade integration, including by finalising amendments to the rules of origin of the Closer Economic Relations (CER) agreement and making good progress on negotiations for a high quality bilateral investment protocol. The department also contributed to a review of the Australia–New Zealand Joint Food Standards Treaty, which resulted in amendments to the Treaty that will promote consistency of food standards between Australia and New Zealand.

The department led Australia's commitment to strengthen engagement with New Zealand on key bilateral, regional and global issues by coordinating high-level ministerial exchanges, including two CER ministerial meetings (attended by three ministers from each country) and a Foreign Ministers' meeting. The department also facilitated deeper trans-Tasman integration by supporting the business-led Australia–New Zealand Leadership Forum in August 2009.

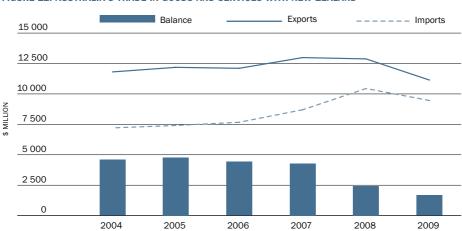


FIGURE 12. AUSTRALIA'S TRADE IN GOODS AND SERVICES WITH NEW ZEALAND (a)

(a) Goods data on a recorded trade basis, services data on a balance of payments basis. Based on DFAT STARS database and ABS catalogue 5368.0.55.004.

Papua New Guinea

The department worked with other agencies to strengthen Australia's engagement with Papua New Guinea, including implementation of the outcomes of the June 2009 Australia–Papua New Guinea Ministerial Forum.

We took the lead role in shaping and implementing Australia's support for the development of the PNG Liquefied Natural Gas (LNG) project, in particular the Export Finance and Insurance Corporation's offer of a loan of up to US\$500 million to support Australian participation in the project. We led the negotiation of the *Joint Understanding between Papua New Guinea and Australia on further cooperation on the LNG Project.* Under the *Joint Understanding*, Australia will help Papua New Guinea develop sovereign wealth funds to manage project revenues effectively and transparently, and provide other technical and skills-development assistance.

We contributed to the reviews of the PNG–Australia Development Cooperation Treaty and the PNG University System. The department led a multi-agency effort on the *Strongim Gavman Program*, which helps bolster governance and accountability by placing Australian officials in key PNG departments to provide mentoring and strategic advice, and help build capacity.

The Australian Government, with the department taking the lead, continued to support the peace process and post-conflict reconstruction on Bougainville. We coordinated a team of eight election observers for the peaceful Bougainville Autonomous Region General Elections, held in May 2010.

We supported the visit of the then Parliamentary Secretary for Pacific Island Affairs, Mr Kerr, to Papua New Guinea in late September and early October 2009 to examine and propose measures to enhance Australia's program of provincial and sub-national level engagement.

As the lead department responsible for overseeing the Torres Strait Treaty, we worked with other agencies and indigenous community representatives to ensure effective whole-of-government management of Torres Strait border issues. This included arranging visits for, and contributing to, two Parliamentary inquiries into matters relating to the Torres Strait region.

Solomon Islands

The department continued to work closely with other agencies in coordinating Australia's leadership of the Regional Assistance Mission to Solomon Islands (RAMSI), to achieve a stable and more prosperous future for Solomon Islands.

We coordinated a meeting of the Pacific Islands Forum Ministerial Standing Committee on RAMSI in April 2010, chaired by the Parliamentary Secretary for International Development Assistance, Mr McMullan. The meeting advanced the implementation by RAMSI, and the Solomon Islands Government, of their Partnership Framework, which sets out objectives and plans for RAMSI's future work. This Partnership Framework was endorsed by Pacific Islands Forum Leaders in August 2009. We worked successfully to maintain regional commitment to RAMSI, with all Pacific Islands Forum countries continuing their participation in the mission.

We took the lead in advocating Australian views to a review of RAMSI undertaken by the Solomon Islands Parliament's Foreign Relations Committee. The Committee's report, tabled in November 2009 and adopted by the parliament in April 2010, made a positive assessment of RAMSI and outlined constructive recommendations for its future work.

The department also focused on deepening the bilateral relationship with Solomon Islands. We supported high-level engagement, including visits to Solomon Islands by the Minister for Environment Protection, Heritage and the Arts, Mr Garrett, and the Minister for Defence, Senator Faulkner, and visits to Australia by Solomon Islands Governor-General, Sir Frank Kabui, Prime Minister, Dr Derek Sikua, Foreign Minister, Mr William Haomae and Central Bank Governor, Mr Denton Rarawa.



Special Coordinator of the Regional Assistance Mission to the Solomon Islands, Mr Graeme Wilson, presenting an award to Ms Florence Taro on International Women's Day in Honiara, Solomon Islands.

Fiji

The department took the lead in Australia's efforts to work with other Pacific Islands Forum members and the international community to encourage Fiji's return to democracy and the rule of law.

In the lead-up to the Pacific Islands Forum Leaders' meeting in August 2009, we worked with regional countries to produce a firm Forum response to the deteriorating situation in Fiji. Leaders confirmed their earlier decision to suspend Fiji from the Forum and condemned actions by Fiji's interim government that had led to a severe deterioration in basic liberties and democratic institutions. Leaders also called for genuine and inclusive

political dialogue in Fiji, and reiterated a commitment to engage Fiji on an early return to democracy, including through the Ministerial Contact Group (MCG) and the Forum-Fiji Joint Working Group in Suva.

We supported Foreign Minister Smith's participation in an MCG meeting in Auckland on 31 May 2010. The MCG discussed the serious challenges facing Fiji and expressed concern about the lack of progress towards returning Fiji to democracy and the rule of law. The MCG reported to Forum Leaders in advance of their meeting in Port Vila in August 2010.

We led Australia's participation in the Commonwealth's consideration of Fiji. On 1 September 2009, the Commonwealth fully suspended Fiji because of the failure of the interim government to commit to a genuine political dialogue process leading promptly to credible elections.

We also raised, with a range of countries and international organisations, Australia's concerns about Fiji's deteriorating economy, human rights abuses and censorship of the media. Australia made a strong statement on Fiji's human rights record in the Human Rights Council in Geneva, during Fiji's appearance at the Universal Periodic Review on 11 February 2010.

With the Department of Immigration and Citizenship, we continued to implement travel sanctions against members and leading supporters of Fiji's military regime, the military and senior government appointees. We also coordinated Australia's response to the expulsion of Australia's High Commissioner by the Fiji interim government in November 2009. The expulsion was condemned by regional and other countries.

Vanuatu, Tonga, Samoa and Nauru

The department continued to promote stronger bilateral links with Vanuatu. This included contributing to the negotiation of a Taxation Information Exchange Agreement, which was signed in April 2010. In March 2010, we hosted a visit by Mr Charlot Salwai, Vanuatu's Minister of Education, which supported his education reform plans. We also continued to support Project Wickenby investigations by the Australian Taxation Office and the Australian Federal Police.

The department worked with the Australian Electoral Commission and AusAID to support Tonga's constitutional and electoral reform process, as Tonga prepared to move to a more democratic system of government at elections in November 2010. Following the sinking of the *Princess Ashika* in August 2009, with the tragic loss of 74 lives, the department supported Australian and New Zealand defence-led teams which located the sunken ferry.

We coordinated Australia's response to the tsunami that hit Samoa and Tonga in September 2009. This included support for Mr McMullan's visit to Samoa and Tonga to assess the damage and the effectiveness of Australia's response.

We upgraded the status of Australia's mission in Nauru from a consulate-general to a high commission in August 2009, and supported a visit to Nauru by Mr Kerr in July 2009. We continued to coordinate Australia's efforts to support economic, governance and other reforms in Nauru.



The Parliamentary Secretary for International Development Assistance, Mr McMullan, discussing the findings of the Pacific Economic Survey with Mr Ruben Markward Bakeo, Director of Agriculture, Vanuatu, at the survey launch in Nuku'alofa, Tonga.

Photo: Elizabeth James / AusAID

Other Pacific island countries and French collectivities

The department supported bilateral visits by Mr Kerr in July 2009 to Palau, the Republic of the Marshall Islands, the Federated States of Micronesia, Kiribati, Tuvalu and New Caledonia. We assisted the Australian Taxation Office's negotiation of a Taxation Information Exchange Agreement with the Republic of the Marshall Islands, which was signed in May 2010.

We promoted a deepening of bilateral relations with New Caledonia during the visit to Australia in March 2010 of a delegation comprising all the key New Caledonian political leaders. This visit resulted in an agreement to resume bilateral senior officials' talks after a five-year hiatus, as well as outcomes on marine management in the Coral Sea, air services, museum exchange and emergency management coordination.



The then Parliamentary Secretary for Pacific Island Affairs, Mr Kerr SC, meeting a village elder prior to the traditional welcoming ceremony in Tarawa, Kiribati.

Outlook

Together with other Pacific Islands Forum members, the Forum Secretariat and other Australian government agencies, the department will work to advance governance, security, economic and development interests in the region. Specific regional priorities include developing the Pacific maritime security program and a legal framework to strengthen fisheries protection, as well as advancing the PACER Plus negotiations. Enhanced engagement on climate change issues with Pacific island countries and development partners will also be important.

We will drive Australia's efforts to strengthen bilateral relationships in the region. We will continue to coordinate whole-of-government efforts to assist PNG develop the LNG project and establish funds to maximise economic and development benefits. We will lead Australia's support for peaceful and credible elections in Solomon Islands and Tonga and the establishment of constructive relations with the newly-elected governments. Fiji's return to democracy will continue to be a priority. We will continue to coordinate Australia's leading role in RAMSI's efforts to secure a sustainable future for Solomon Islands.

1.1.7 BILATERAL, REGIONAL AND MULTILATERAL TRADE NEGOTIATIONS

Overview

Our highest trade priority over the last year was working towards a successful conclusion to the World Trade Organization (WTO) Doha Round of multilateral trade negotiations. The department supported the efforts of the then Minister for Trade, Mr Crean, to work with other WTO trade ministers to build the necessary political will and flexibility to conclude the Round. The December 2009 WTO Ministerial Conference achieved the key objectives of reinforcing the importance of the multilateral trading system and setting a strong platform for progressing the Doha Round. It also addressed the longer-term issue of WTO reform. Cairns Group ministers (in April 2010), APEC Ministers Responsible for Trade (in June 2010), and G20 Leaders (in June 2010), all confirmed their support for reaching a balanced and ambitious conclusion to the Round as soon as possible.

The entry into force on 1 January 2010 of the Agreement Establishing the ASEAN–Australia–New Zealand Free Trade Area (AANZFTA) was a historic milestone in strengthening Australia's economic ties with the South-East Asian region. The Agreement covers a population of over 600 million people with a combined GDP of \$3.3 trillion and 19 per cent of Australia's two-way trade, worth \$97 billion in 2009. AANZFTA will eliminate tariffs on 96 per cent of Australia's current exports to ASEAN countries by 2020; currently only 67 per cent of Australia's exports to the region are tariff-free. Australia's trade with ASEAN countries has grown by an annual average of nine per cent over the last decade.



The then Minister for Trade, Mr Crean with the Indonesian Minister for Trade, Dr Mari Pangestu at the WTO Ministerial Conference in Geneva.

Photo: Denis Balibouse / Reuters / Picture Media

The department engaged very closely with the Republic of Korea, making steady progress in the negotiations with both sides committed to concluding a high-quality FTA as soon as possible. We also managed an active agenda of bilateral and regional FTA negotiations with a number of major trading partners, including China, Japan and the Trans-Pacific Partnership (TPP) parties (Brunei, Chile, New Zealand, Peru, Singapore, the US and Vietnam), and took the lead in guiding the future of the Pacific Agreement on Closer Economic Relations (PACER) Plus negotiations. We finalised a joint FTA feasibility study with India in May 2010.

We made a detailed submission to the Productivity Commission's review of the impact of bilateral and regional trade agreements on trade and investment barriers, and on Australia's trade and economic performance. Our submission provided information on the significant reductions to tariff and other trade and investment barriers that have flowed from Australia's FTAs.

WTO Doha Round negotiations

The department played a leading role in attempts to conclude the Doha Round. It became clear in 2010, however, that the G20's aim of doing so by the end of the year would be unattainable. Differences among key players remained considerable, and a stocktake conducted by senior officials in Geneva in March confirmed that what was on the table would not be sufficient to conclude the Round. As calls for greater ambition on one side were countered by an insistence on balance on the other—particularly in relation to market access for industrial products into the major emerging economies—the Round remained at an impasse. Nevertheless, at the informal gathering of trade ministers which Mr Crean convened in Paris in May 2010, ministers accepted our proposals to move forward by exploring new thinking in key areas and through stronger engagement across the negotiating agenda.

Other (14%)

New Zealand (4%)

United States (6%)

European Union (10%)

India (7%)

ASEAN (11%)

ASEAN (11%)

Japan (16%)

China (19%)

Hong Kong (2%)

Korea (7%)

FIGURE 13. DIRECTION OF AUSTRALIA'S EXPORTS 2009 (a)

(a) Goods data on a recorded trade basis, services data on a balance of payments basis. Based on DFAT STARS database and ABS catalogue 5368.0.55.004. Joined by special guests from Egypt, the European Union, Japan, Mexico and the United States, Cairns Group ministers met in Punta del Este, Uruguay in April 2010. Supported by the department, Mr Crean chaired the ministerial meeting, which injected momentum to the WTO Doha Round at a time of fragile global economic recovery.

It also provided a launch pad for subsequent high-level meetings within the Organisation for Economic Co-operation and Development (OECD), Asia-Pacific Economic Co-operation (APEC) and the G20. In addition to the 19 members of the Cairns Group, both Japan and the United States supported the call in the Punta del Este communiqué to bridge the gaps and move the negotiations forward.

Agriculture

We continued our active involvement in the WTO Committee on Sanitary and Phytosanitary (SPS) Measures to benefit our agricultural industries and ensure that Australian interests are considered in the application of SPS measures by our trading partners. The department also worked closely with other government agencies within Australia to ensure our domestic biosecurity and food safety policies continued to be consistent with our international treaty obligations. On 1 March 2010, a new Bovine Spongiform Encephalopathy (BSE) food safety policy was implemented for imported beef and beef products. We coordinated closely with the Department of Health and Ageing, and the Department of Agriculture, Fisheries and Forestry, to ensure this new policy was consistent with our international obligations.



The then Minister for Trade, Mr Crean, and the President of Uruguay, Mr José Mujica, at the opening session of the Cairns Group Ministerial Meeting in Punta del Este, Uruguay on 19-20 April 2010. The meeting was hosted by Uruguay and chaired by Australia.

We played a key role in the WTO Doha Round agriculture negotiations, providing expert technical leadership on a range of central issues. In addition to pushing for resolution of outstanding issues, we continued to press for significant reductions in domestic support and to resist introduction of new and unrestrained safeguard mechanisms. We were actively engaged in work on export competition and domestic support. We also continued

our advocacy for improved market access for Australian farmers, highlighting with foreign governments our commercial concerns over access for Australian exports.

Industrials (non-agricultural market access or NAMA)

Progress in non-agricultural market access (NAMA) remained central to an outcome in the broader Doha Round. The department was been active in the past year in seeking to rebuild momentum in the negotiations, in relation to both non-tariff barriers (NTBs) and sectoral liberalisation initiatives. We worked closely with key players, such as the US, to find solutions to issues blocking the negotiations.

Services

The department played an active role in pursuing new markets for services suppliers. Trade in services is important in its own right for the continuing growth and development of the world economy, but it is also essential for enabling trade in goods. We advocated throughout the year for a higher profile for services in the Doha Round, and highlighted the integral nature of the services sector with other parts of the economy, including the commodity and manufactured goods sectors.

Recognising that services relating to supply chain management are crucial to the smooth flow of goods trade, we built coalitions with other countries to develop a proposal to liberalise services in logistics and supply chain services—including transport, handling and distribution services. Australia's other specific priorities included reductions in foreign equity caps on investments, greater regulatory transparency and improved business mobility (particularly for fly-in fly-out services contractors and professionals) to enable Australian businesses to pursue opportunities in the region more easily. Our priority sectors for market opening included financial services, telecommunications, professional services, education, mining-related and environmental services.

Intellectual Property

The department defended Australia's interests in relation to commercially sensitive intellectual property issues in the WTO and other multilateral and bilateral forums. Australia continued its active opposition to proposals for higher levels of protection for geographical indications which threatened the continued use of common descriptive terms (for example 'feta' in relation to cheese) and pre-existing trademarks by Australian agricultural and food producers. The department was involved in intellectual property-related negotiations on genetic resources and traditional knowledge issues in the WTO, the World Intellectual Property Organization and the Convention on Biological Diversity.

We led Australia's participation in an intensified set of negotiations on an Anti-Counterfeiting Trade Agreement (ACTA). Australia is seeking a practical agreement capable of attracting broad support. The Government will decide whether or not to join any eventual treaty once the negotiations are finalised.

We also represented Australia's interests in international intellectual property-related negotiations and in discussions on a range of other issues including the further development of the international intellectual property system, development issues and climate change.

WTO rules, including trade facilitation

The department led Australia's participation in the WTO Rules negotiations. We played an active role to ensure improvements to trade remedy rules would benefit Australian exporters and protect the rights of Australian industry. Australia continued to seek the broadest possible prohibition on harmful fisheries subsidies that lead to overfishing and overcapacity in the fisheries sector. This group developed a joint position on special and differential treatment for developing countries, a key sticking point in the negotiations.

Australia has remained an active player in the WTO Doha negotiations on Trade Facilitation, which concern the improvement of customs and other border procedures. With the support of other ambitious members, Australia has been successful in advancing negotiations to an intensive text-based stage.

WTO development agenda

The department continued to advocate a successful conclusion of the Doha Round as a key measure to support developing countries' sustainable development by helping them better reap the benefits of international trade. We advocated the need for trade reform in core negotiating areas of the Doha Round, particularly the highly distorted agricultural sector, to fulfil the Doha Round's development mandate. We encouraged other countries to follow Australia's lead by providing tariff-free, quota-free access for all products from least-developed countries.

The Government supported trade-related development assistance to help developing countries engage in the multilateral trading system and regional trade initiatives. Through AusAID, Australia contributed \$2 million to the WTO Global Trust Fund for WTO trade-related technical assistance for developing countries and \$3 million to the Advisory Centre on WTO Law, a Geneva-based intergovernmental organisation that provides training and subsidised legal services on WTO law to developing countries. We facilitated the participation of trade officials from Asia, the Pacific and Africa in our biannual Trade Policy Course held in Canberra. The course increased participants' understanding of the WTO system, and better equipped officials to formulate trade policy and advance their countries' interests in the multilateral trading system.

WTO compliance and dispute settlement

The department actively pursued Australia's interests in a range of WTO trade law issues. We continued to lead the whole-of-government task force to defend Australia's position in the dispute initiated by New Zealand against our quarantine measures regarding imports of their apples.

We remained committed to the WTO dispute settlement system more generally, through constructive engagement in negotiations in Geneva aimed at reforming the WTO Dispute Settlement Understanding, and third party participation in 12 disputes where Australia had commercial or systemic interests. In particular, we provided submissions to, and participated in, the Panel and Appellate Body hearings in the important China—Audiovisual dispute. We also secured enhanced third party rights in a complaint brought by Canada and Mexico against the US in the US—Mandatory Country of Origin Labelling

dispute. This status will provide a greater opportunity for us to advocate Australia's interests in the case.

In January 2010, the department secured Australian access to the EU's new high-quality beef quota. We worked to ensure that the quota was applied consistently with the EU's WTO commitments and without discrimination to Australian exporters. Australian industry has already begun exporting under the quota.

We continued to monitor the WTO ruling on EU sugar export subsidies following Australia's successful WTO challenge with Brazil and Thailand. The EU announced the export of an additional 500 000 tonnes of out-of-quota sugar in January 2010. We have liaised extensively with the Australian sugar industry, as well as Brazil, Thailand and the EU, and have made representations to the EU on the need for it to act consistently with its international obligations.

We provided advice to other agencies and state and territory governments to ensure WTO compliance of a range of government policy initiatives. An example of this was our role in advising on the WTO consistency of the recommendations of the Productivity Commission's review of Australia's anti-dumping and countervailing system. Our trade law advice covered a diverse range of issues including environment and climate change, telecommunications, health and intellectual property protection.

WTO accessions

The department completed bilateral negotiations in 2009–10 with Yemen on the terms of market access for goods and services. The department supported Mr Crean's efforts to secure market access into Russia for Australian beef exporters and continued to work closely with Russia on finalising the terms of its entry to the WTO. We also provided technical assistance to Samoa and Vanuatu to advance their ongoing accession negotiations.

Trade and the environment

The department continued to promote a mutually supportive approach to trade and environmental policies, and to highlight the contribution trade policy can make to addressing environmental challenges. One of the most concrete means was through the promotion of a robust global market for environmental goods and services (EGS). Australia continued to support the WTO negotiations aimed at liberalising EGS trade. In April–May 2010, we conducted a further round of stakeholder consultations to inform Australia's positioning in these negotiations. In APEC, Australia is co-sponsoring an initiative to produce a series of case studies on developing APEC economies' EGS markets—aimed at identifying the key EGS policies, market drivers and challenges.

We have also worked closely with other government agencies on the trade aspects of policy areas such as climate change and measures to counter illegal logging. Australia continues to explore the inclusion of trade-focused environment provisions in its free trade agreements on a case-by-case basis, including in the Trans-Pacific Partnership.

Supporting trade liberalisation in other international trade bodies

The department used its participation in the G20, APEC and the OECD to strengthen international support for trade liberalisation and a successful conclusion to the WTO Doha Round of trade negotiations.

The G20 played a critical role in resisting protectionist responses to the global economic crisis in 2009–10. The department's efforts underpinned leaders' agreement at the Toronto Summit (June 2010) to renew their anti-protectionist pledge until 2013 and to withdraw existing trade restrictive measures. We also led Australian efforts to build G20 support for a balanced and ambitious conclusion to the Doha Round of negotiations as soon as possible.

The department was central over the past year in driving APEC's agenda to support Mr Crean's efforts to combat trade protectionism and to leverage regional political leadership to conclude the Doha Round. In Singapore in September 2009, APEC leaders and ministers reaffirmed G20 commitments to strengthen structural reform as a critical ingredient for increasing and rebalancing regional growth. In June 2010, APEC trade ministers extended APEC's standstill on protectionism until 2011, and reiterated their determination to bring the Doha Round to a successful conclusion.

We supported Mr Crean as vice-chair of the OECD Ministerial Council Meeting (MCM) in Paris in May 2010. We also coordinated an informal gathering of trade ministers, hosted by Mr Crean in the margins of the MCM to discuss the Doha Round. Mr Crean's participation in the MCM helped ensure that the MCM endorsed the importance of an ambitious and balanced conclusion to the Doha Round.

Through Australia's permanent delegation to the OECD in Paris, at regular meetings of the OECD Trade Committee, and by chairing its working party, we encouraged the OECD to continue to undertake work of interest to Australia, including efforts focused on non-tariff measures, regional trade agreements and aspects of trade and environment. We encouraged the OECD Trade Committee to continue its work on the role of trade in economic growth and employment coming out of the crisis, and on generating a better understanding of trade in value-added terms. We also supported continued work on a Services Trade Restrictiveness Index, which aims to measure the degree to which existing regulations restrict the international exchange of services.

Free trade agreement negotiations

Australia seeks to further its trade interests through a strategic network of free trade agreements (FTAs). The department is responsible for advancing Australia's FTA agenda, including leading whole-of-government negotiating teams and consulting extensively with industry stakeholders and the states and territories.

At 1 July 2009, Australia had bilateral FTAs in place with New Zealand, the United States, Singapore, Thailand and Chile. Together with New Zealand, in 2009–10 we concluded a regional agreement with ASEAN. As at 30 June 2010, our active FTA agenda comprised ongoing negotiations with Korea, China, Malaysia, Japan, the Gulf Cooperation Council (GCC), the Pacific Island Forum countries (PACER Plus) and the Trans-Pacific

Partnership parties. Our FTA agenda also covered implementation of existing FTAs and feasibility studies.

Korea Free Trade Agreement

By 30 June 2010, five rounds of FTA negotiations with Korea had been held since Mr Crean opened negotiations in May 2009. In 2009–10, the department took the lead in working towards the conclusion of these negotiations with rounds held in Canberra (in November 2009 and May 2010) and Seoul (in September 2009 and March 2010). Progress was generally quite rapid—by the end of the fifth round (May 2010) more than half of the chapter texts had been effectively concluded, and market access negotiations for goods, services and investment, and government procurement, were all well underway.

China Free Trade Agreement

The department supported the visit to Australia of Chinese Vice-Premier, Mr Li Keqiang, in October 2009, during which Australia and China affirmed their commitment to conclude as rapidly as possible the negotiations for a comprehensive, high-quality, balanced and mutually beneficial agreement. This was further confirmed in statements by both countries during the visit of Chinese Vice-President, Mr Xi Jinping, to Australia in June 2010.

Personal Profile:

Nadia Krivetz



Nadia Krivetz in front of the Chinese Ministry of Commerce (MOFCOM) while in Beijing for free trade agreement talks in June 2010.

Nadia Krivetz is a director in the North Asia Investment and Services Branch, Free Trade Agreement (FTA) Division. She leads negotiations on a range of services and investment issues in Australia's FTA negotiations with China, Japan and Korea. She negotiates the text of FTA chapters on trade in services, investment and telecommunications services, as well as services and investment market access commitments.

In this role, Nadia draws on her past experience of working on FTA negotiations with the United States, Singapore and Chile—and of the implementation of Australia's FTA with Thailand, while on posting in Bangkok from 2004–2007.

"Trade is a vital component of Australia's strong economy, and China, Japan and Korea are three of Australia's top trading partners. We're working hard to conclude FTAs with these countries that promote Australia's economic interests. Working on the negotiations is both challenging and interesting."

Based on preparatory work undertaken during two rounds of informal officials' talks in the second half of 2009, the fourteenth round of negotiations was held in Canberra in February 2010. This was the first formal negotiating round since December 2008. The fifteenth round was held in Beijing in June 2010. Discussions at both rounds were conducted in a positive spirit and some progress was made, although the negotiations remained difficult given the breadth and depth of each side's commercial interests. We further clarified Australia's requests for commercially-meaningful outcomes in the core market access areas of agriculture and non-agricultural goods, services and investment.

Japan Free Trade Agreement

Leading an inter-agency team, the department continued to make steady progress with Japan on less controversial aspects of our comprehensive negotiating agenda. Three further rounds of negotiations were held (in July 2009, November 2009 and April 2010). Australia hosted two of these rounds.

We made good headway on chapter texts across many areas of the agreement. We also secured agreement from Japan to the inclusion of a telecommunications chapter.

We continued to emphasise to Japan the importance of commercially-meaningful outcomes, especially on legal, financial, education and telecommunications services. These efforts included our continuing insistence on better market access for Australian exports, and our broader advocacy on the benefits of agricultural reform. Negotiations, however, remained difficult.

We supported high-level political engagement, including Mr Crean's two visits to Japan. These yielded positive messages from Japan's new government about its commitment to an FTA with Australia.

Malaysia Free Trade Agreement

The department led Australia's participation in three negotiating rounds (in August 2009, December 2009 and April 2010). Both sides acknowledged that the Malaysia–Australia FTA needed to build on the commitments exchanged between the two countries under the regional ASEAN–Australia–New Zealand FTA (AANZFTA), which entered into force on 1 January 2010. Negotiations progressed steadily, with advances in the draft chapter texts and discussion of Australia and Malaysia's priority interests for AANZFTA-plus market access outcomes. These include, for Australia, new or improved commitments by Malaysia on a range of goods, and in services and investment, and government procurement.

Gulf Cooperation Council Free Trade Agreement

The department continued to pursue Australia's interest in securing an FTA with the Gulf Cooperation Council (GCC)—a customs union comprising Bahrain, Kuwait, Oman, Qatar, Saudi Arabia and the United Arab Emirates (UAE). The negotiations began in mid-2007, and there have been four negotiating rounds since then. It was not possible to hold a further negotiating round since the last round in June 2009, due to an internal review by the GCC of its negotiations with all FTA negotiating partners including Australia. We continued to work closely with the GCC countries to seek early re-engagement in the negotiations. The GCC is an important market for a diverse range of Australian goods and

services exports, including for Australia's automotive sector, taking 82 per cent of total exports of Australian-made passenger motor vehicles in 2009.

Trans-Pacific Partnership Agreement

The department led Australia's participation in the Trans-Pacific Partnership (TPP) negotiations, including hosting the first round in March 2010 in Melbourne. A second round was held in San Francisco in June 2010. The TPP is a plausible pathway towards the APEC goal of a Free Trade Area of the Asia-Pacific (FTAAP).

We made solid progress on developing architecture for the FTA, and had productive discussions on a range of topics to be covered in the agreement in preparation for producing draft texts. The public consultation process, initiated before Australia's decision to join the TPP negotiations, continued to assist in further developing our negotiating mandate.

Pacific Agreement on Closer Economic Relations (PACER) Plus

At the 40th Pacific Islands Forum Leaders' meeting, held in August 2009, leaders agreed to begin negotiations for a new regional trade and economic agreement—known as the Pacific Agreement on Closer Economic Relations (PACER) Plus. In close consultation with other agencies, the department led Australian efforts to advance the PACER Plus negotiations, including developing detailed Australian positions on the priority issues and supporting Forum trade ministers' decisions on progressing the negotiations.

Implementation of existing free trade agreements

The entry into force on 1 January 2010 of the **Agreement Establishing the Association of Southeast Asian Nations (ASEAN)–Australia–New Zealand Free Trade Area (AANZFTA)** was a significant milestone in strengthening Australia's economic ties with the South-East Asian region. The agreement entered into force for eight countries (Australia, Brunei Darussalam, Burma, Malaysia, New Zealand, the Philippines, Singapore and Vietnam) on 1 January 2010 and for Thailand on 12 March 2010. As at 30 June 2010, the remaining three countries—Cambodia, Indonesia and Laos—had not yet completed their domestic ratification procedures.

To achieve entry into force in 2010, the department provided support for the Government in progressing necessary legislative amendments through Parliament. We also consulted closely with ASEAN countries to transpose AANZFTA tariff schedules from the Harmonised System (HS) 2002 tariff classification format to the more up-to-date HS 2007 format, as this was required to implement the Agreement.

Another key focus for the department in 2009–10 was raising business awareness about the agreement, and working with ASEAN (and New Zealand) to put in place appropriate systems and procedures for effective implementation. The FTA Joint Committee, co-chaired by senior officials from Australia, New Zealand and Brunei Darussalam (as ASEAN coordinator) met twice—informally in December 2009 and formally in May 2010. The Joint Committee approved the first tranche of projects under the agreement's five-year economic cooperation work program, to which Australia is contributing up to \$20 million over five years.

Through the **Australia–United States FTA (AUSFTA)**, the department worked towards improving access to the US market for Australian professional services providers, particularly for the legal profession. These efforts resulted in the endorsement by the US Council of Chief Justices of a draft discipline protocol allowing the exchange of disciplinary information relating to Australian and US legal practitioners offering a possible basis to pursue greater access for Australian lawyers to the US market. In conjunction with the Department of Agriculture, Fisheries and Forestry, we advanced the technical dialogue with the US on specific agricultural market access issues through AUSFTA's annual Agriculture and Sanitary and Phytosanitary Committees. At ministerial trade talks in October 2009, Mr Crean and US Trade Representative, Ambassador Ron Kirk instructed the department and the Office of the United States Trade Representative to conduct a review, under the Agreement, of the operation and implementation of the government procurement chapter in 2010.

The implementation of the **Australia–Chile FTA (ACI–FTA)**, Australia's first agreement with a Latin American nation, continued following the entry into force of the agreement on 6 March 2009. Consultations with industry and Chilean authorities were successful in addressing minor implementation issues, including confirming requirements for Certificates of Origin.

The **Thailand–Australia FTA (TAFTA)** Experts Group on Sanitary and Phytosanitary Measures and Food Standards and the TAFTA Joint Working Group on Agriculture met in September 2009. The department discussed with Thailand the commencement of additional negotiations under TAFTA.

The department worked to ensure the substantive conclusion of the second Ministerial Review of the **Singapore–Australia FTA (SAFTA)** by trade ministers in July 2009. After that, we worked with Singaporean officials to finalise amendments to the text of the agreement, including in relation to investment and intellectual property, with a view to tabling the revised agreement in 2010–11.

The Australia New Zealand Closer Economic Relations Trade Agreement (ANZCERTA) is the centrepiece of the trans-Tasman economic relationship. The department supported negotiations to add to ANZCERTA an investment protocol which would serve as a framework to further liberalise trans-Tasman investments and enhance investor certainty for these investments, thereby filling a significant gap in an otherwise very comprehensive free trade agreement. These negotiations made good progress in 2009–10. The department also played a major role in a review of the ANZCERTA Rules of Origin, undertaken during 2009 and 2010. Amendments stemming from the review will simplify the rules and make them more consistent with Australia and New Zealand's other free trade agreements.

Outlook

Although all WTO Members remain committed to the aim of concluding the Doha Round, differences among some key players have, to date, made that shared objective elusive. New approaches to the negotiations, and concerted political-level attention, will be crucial to making progress in the near future. The department will seek to build on political-level commitment to translate this into concrete results, and will support the Government in

advocating the need for negotiating flexibility and focus. A key opportunity will be the G20 Leaders' Meeting in Seoul in November 2010 at which Leaders have agreed to discuss the status of the negotiations and the way forward. This opportunity will be enhanced by the input of trade ministers to the Leaders' Meeting, and we will help the Government bring shape to that process and the Leaders' discussion.

A program of intensive negotiations across the FTA agenda is expected for 2010–11. It may be possible to conclude the Korea–Australia FTA in this period. The department will seek to move forward with negotiations with China and Japan for high-quality agreements and will continue to look for appropriate opportunities to advance FTA negotiations with the GCC. The bilateral FTA negotiations with Malaysia will intensify during 2010–11. TPP parties are seeking to make maximum headway by the time of the APEC Leaders' meeting in November 2011, with an intensive schedule of meetings planned for 2010–11. PACER Plus negotiations with Pacific Islands Forum members will also intensify.

We will continue discussions with Indonesia on launching a possible bilateral negotiation, and remain engaged on the next steps to starting a negotiation with India.

Following extensive consultation, a scheme is to be introduced in early 2010–11 for the formal accreditation of bodies to issue Certificates of Origin to Australian exporters, under those Australian FTAs which require such certificates.

1.1.8 TRADE DEVELOPMENT AND POLICY COORDINATION

Overview

Australian exporters faced an extremely difficult international environment in 2009–10. Although the global economy began to recover from the most severe recession since the 1930s, the recovery has been uneven. The value of global trade fell by 23 per cent in 2009 and the risk of a return to protectionism was greater than at any time in a generation. While the growth of Asian economies fuelled an expansion in Australian resources exports, European countries' debt problems and the continuing turbulence in global financial markets highlighted the fragility of the global recovery and the serious risks that remained for the world economy.

In this challenging environment, the department worked hard with other agencies in 2009–10 to protect and promote Australia's international trade and economic interests.



The then Prime Minister, Mr Rudd, and United States President, Mr Barack Obama, at the G20 Leaders' dinner on 24 September 2009.

Photo: Auspic

We supported the participation of the then Prime Minister, Mr Rudd, and other Australian ministers and officials in multilateral and regional institutions, including the G20, the Asia-Pacific Economic Cooperation (APEC) forum and the Organisation for Economic Co-operation and Development (OECD) to advance the Government's foreign and trade policy priorities. We maintained our active trade development and policy coordination role, involving extensive liaison with business, community groups and state and territory governments, and continued to support Australian firms' access to trade finance.

G20

Designation of the G20 as the premier forum for international economic cooperation in September 2009 at the Pittsburgh G20 Leaders' Summit represented the culmination of a significant whole-of-government effort by Australia. Our inclusion in the G20 marked recognition of the growing importance of Australia in the global system. The department worked closely with the Department of the Prime Minister and Cabinet, the Department of the Treasury and, through our diplomatic network, with other G20 member countries, to secure this outcome.

The G20's decision to resist protectionist responses to the global economic crisis in 2009–10 was an important factor in avoiding an even deeper downturn in the global economy. WTO and OECD analysis highlighted that the absence of a protectionist response to the crisis contributed to a rebound in global trade volumes and renewed confidence in the global trading system. Australia, among many other countries, benefitted from these outcomes.

We led Australian efforts to build G20 support for a balanced and ambitious conclusion to the WTO Doha Round of negotiations as soon as possible, and promoted leaders' directives to receive a report on progress at the Seoul Summit. The department also worked to secure agreement that the OECD, International Labour Organization, World Bank and WTO report on the benefits of trade liberalisation for employment and growth at the Seoul Summit. Our efforts ensured that leaders remained committed to aid-for-trade initiatives that aim to develop the trade-related skills and infrastructure that developing economies need to better implement and benefit from WTO agreements and to expand trade.

We played an important role in Australia's broader participation in the G20. Using our network of missions in G20 partner countries, we supported Mr Rudd and other ministers through advocacy of Australia's interests with senior policy makers. Our missions in non-G20 countries also undertook extensive G20 outreach, particularly in the Asia-Pacific region, and contributed to our being increasingly viewed as a key interlocutor on G20-related issues.

Personal Profile:

Tim Stapleton



After returning from a posting in Dili in January 2010, Tim Stapleton joined the G20 and International Economy Branch as an Executive Officer. The Branch coordinates the department's contributions to whole-of-government G20 policy development, with a particular focus on the G20's institutionalisation, and on leveraging the G20 in pursuit of a Doha Round outcome.

Tim contributes to strategies to strengthen and advance Australia's interests in the G20, the premier forum for international economic cooperation. He produces advice to Australia's Foreign and Trade Ministers, and our overseas missions, to guide their advocacy in support of Australia's G20 objectives. He also provides briefing that guides engagement by ministers, Australia's G20 Sherpa and senior officials with G20 counterparts.

"The G20 agenda is dynamic and constantly evolving. Contributing to whole-of-government efforts to cement the G20, and ensure Australia retains a prominent role in it, is very rewarding. Seeing the G20 in action while managing the Australian Delegation Office at the Toronto Summit in June 2010 was a particular highlight."

APEC

APEC makes an important contribution to promoting open trade and investment, economic development and prosperity in the Asia-Pacific region. Total two-way trade between Australia and APEC economies rose from around \$82 billion in 1989 to \$348 billion in 2009.

The department worked through APEC to bolster the region's response to the global economic crisis over the reporting period. At the annual APEC Economic Leaders Meeting in Singapore in September 2009, our efforts were instrumental in securing further commitments to implement the G20 structural reform agenda as a critical ingredient for increasing and rebalancing regional growth.

We supported the work of the then Minister for Trade, Mr Crean, at the APEC Ministers Responsible for Trade Meeting in Japan in June 2010, to combat trade protectionism and to garner support for the conclusion of the Doha Round. Our efforts underpinned APEC Trade Ministers' extension of APEC's standstill on protectionism until 2011.

We continued to spearhead Australia's broader engagement in APEC, leading efforts to advance APEC's core work streams of regional economic integration, structural reform and targeted capacity building. These efforts helped to consolidate the region's recovery despite the ongoing fragility of the global economy. We coordinated the involvement of 15 Australian government agencies across more than 30 APEC forums.

2010 is a significant year for APEC, with its industrialised economies (including Australia) committed to achieve the Bogor Goals of 'free and open trade and investment', as agreed by APEC leaders in 1994. The department worked closely with Japan, the 2010 APEC host, to prepare a transparent and rigorous analysis of industrialised economies' progress towards the Bogor Goals.

The department pursued an ambitious regional economic integration agenda in APEC. It worked to reduce the regulatory burden on exporters from rules-of-origin requirements, and to boost access to Asia-Pacific free trade agreements. It led efforts in APEC to promote sustainable economic development, and to address climate change by liberalising trade in environmental goods and services.

The department is driving APEC's efforts to enhance regional supply chains and the investment environment. In May 2009, Australia committed \$2 million to assist Australian agencies identify and address bottlenecks in regional supply chains, including reform and harmonisation of regulations and developing regional human and infrastructure capabilities.

In collaboration with the Asian Development Bank (ADB), the OECD, the World Bank and the WTO, we identified several practical activities through which APEC can improve development assistance for trade within the region, including joint training activities related to negotiating regional free trade agreements (FTAs), trade facilitation and trade logistics, and to developing good practices in trade-related technical assistance.



The then Minister for Trade, Mr Crean, and the Minister for Foreign Affairs, Mr Smith, with their counterparts at the APEC Ministerial Meeting in Singapore on 11 November 2009. Photo: Courtesy of the APEC Secretariat

Human security

Human security cooperation remained strong. The department continued to work with Australian agencies to help APEC economies better prepare for, respond to and recover from emergencies.

The department led efforts to better utilise APEC's resources. Our efforts resulted in professionalising the APEC Secretariat, based in Singapore, boosting capacity-building resources, and securing continued funding for the APEC Secretariat's Policy Support Unit, greatly enhancing the Secretariat's policy and analytical capability.

OECD

The department supported Mr Crean in his role as Vice-Chair of the OECD Ministerial Council Meeting (MCM) in Paris in June 2010. He led a series of meetings at and associated with the MCM to support efforts to conclude the Doha Round. Trade research and analysis material developed by the department and the OECD underpinned Mr Crean's efforts to promote a better understanding of the positive economic impact of trade on prosperity, and to engender commitment to further trade liberalisation. The MCM also adopted a Declaration on Propriety, Integrity and Transparency in Business that underlined the importance of restoring public confidence in businesses after the global economic crisis.

As chair of the OECD External Relations Committee, the department led Australian efforts to strengthen engagement between the OECD and the key non-member emerging economies of Brazil, China, India, Indonesia and South Africa. Australia joined other OECD members in welcoming Chile, Estonia, Israel and Slovenia, and encouraged further progress on accession talks with Russia.



The then Minister for Trade, Mr Crean, and the WTO Director-General, Mr Pascal Lamy, at the OECD Trade, Jobs and Innovation Panel in Paris on 27 May 2010.

Photo: Courtesy of Natali Wilson/OECD

Trade finance

In 2009–10, the department continued its work to assess and address the impact of the global economic crisis on trade finance conditions, both locally and globally. We hosted the Second East Asia Summit Trade Finance Workshop, bringing together delegates from the private sector, regulators, multilateral development banks and export credit agencies. This helped establish a regional network of contacts to share information on trade finance developments, with the objective of promoting better access to trade finance for exports.

We worked closely with Australia's Export Finance and Insurance Corporation (EFIC), a statutory corporation that provides trade finance in support of Australian business in market segments where private sector financiers or insurers lack the capacity or willingness to assist. In 2009–10, EFIC signed 54 new facilities that supported 42 clients. These transactions had an aggregate value of \$971.3 million and supported exports and overseas investments with an aggregate value of \$5.97 billion. Key among these was the Australian Government's decision to support the Papua New Guinea Liquefied Natural Gas (LNG) project through a loan of up to US\$500 million and through collaboration with the PNG Government on the design of sovereign wealth funds to manage project revenues in a transparent and sustainable way.

We also progressed a Debt-to-Health Swap agreement with the Indonesian Government, in conjunction with AusAID and EFIC. A significant innovation, this will see the cancellation of up to \$75 million worth of debt repayments owed by Indonesia in exchange for their investing \$37.5 million in the Global Fund to Fight AIDS, Tuberculosis and Malaria, for programs in Indonesia.



The Parliamentary Secretary for Trade, Mr Byrne, at the third Ministerial Council on International Trade (MCIT) meeting in Sydney on 30 June 2010.

L-R: Mr Tim Groser, Minister of Trade, New Zealand; Mr Bill Marmion MLA, Minister for Commerce, Science and Innovation, Housing and Minister Assisting the Treasurer, Western Australia; Ms Jaala Pulford, Parliamentary Secretary for Industry and Trade, Victoria; Mr Byrne, Parliamentary Secretary for Trade and Chair of the third MCIT meeting; Ms Lara Giddings, Minister for Economic Development, Tasmania; Mr Rob Knight, Minister for Trade, Northern Territory; Mr Michael Choi, Parliamentary Secretary for Natural Resources, Mines and Energy and Trade, Queensland.

Photo: Courtesy of MCIT Secretariat

Trade policy coordination and business liaison

In August 2009, the department supported Mr Crean in his role as chair of the second meeting of the Ministerial Council on International Trade (MCIT) in Brisbane. The MCIT was established in 2008 as the primary ministerial-level mechanism for consultation between the Australian Government and state and territory governments on international trade issues. The department, along with Austrade, provided the Secretariat for the MCIT.

The forum has played a valuable role in sharing information and coordinating policy between governments on measures to enhance Australia's international competitiveness and export performance. In particular, the MCIT welcomed the decisive and coordinated response of G20 countries to the global economic crisis, including their commitment to promote trade and investment and resist protectionism. While noting the pressure on governments to protect jobs, ministers agreed on the need to refrain from introducing protectionist measures and to avoid exposing Australia to retaliation or legal challenge by trading partners.

In June 2010, the department supported the participation of Mr Smith and Parliamentary Secretary for Trade, Mr Byrne, in the third meeting of the MCIT in Sydney. The New Zealand Minister for Trade, Mr Tim Groser, joined the forum for the first time, marking a significant milestone in the Australia–New Zealand trade and investment relationship. The meeting focused on infrastructure projects that would enhance Australia's trade competitiveness, and on measures to promote Australia's trade and investment, such as Brand Australia.

Enhancing trade competitiveness

Submissions to policy reviews

The department contributed to the Government's National Ports Strategy and the Energy White Paper, two key reviews designed to boost Australia's trade competitiveness and efficiency. In addition to outlining Australia's obligations under international trade agreements, our contributions highlighted the implications of the policies under consideration for Australia's trade performance.

We also worked closely with the Department of Resources, Energy and Tourism to promote Australia's interests in the Energy Charter Treaty. This included identifying the need for a transparent and rules-based approach to trade and investment in the global energy and resource markets, and for greater representation in the treaty by our trading partners in the Asia-Pacific region.

The department also participated in a range of other Government policy development processes, aimed at enhancing Australia's economic performance, including the National Broadband Network and the Carbon Pollution Reduction Scheme. The focus of our contribution to these processes was to highlight their potential impact on the international competitiveness of exporters.

Food security

Food security remained an issue of increasing global debate, with varying views on the optimum ways to improve food security for all. The Government continued to advocate that improving food security required a long-term integrated and comprehensive approach, including through increased development assistance for agriculture and rural development, investment in agricultural research and development, reform of international agricultural and food markets, and improved economic governance in developing countries. The department consistently advanced this approach through multilateral, regional and bilateral forums, including the Food and Agriculture Organization (FAO) of the United Nations, the G20, APEC and the WTO.

Conflict diamonds

In collaboration with the Department of Resources, Energy and Tourism and the Australian Customs and Border Protection Service, we represented Australia at meetings of the UN-sanctioned Kimberley Process Certification Scheme for Rough Diamonds in Namibia and Israel. Through our participation in these meetings, we contributed to efforts to block international trade in rough diamonds mined and sold by rebel groups to fund war and civil conflict.

In particular, we worked jointly with other Kimberley Process members to reform diamond production in the Marange area of Zimbabwe to address human rights abuses—including unlawful killings, forced labour and beatings by the armed forces—stemming from illicit diamond trade in the region. We continued to work with the Kimberley Process members and Zimbabwe to ensure that Zimbabwe exports only diamonds certified as conflict-free.

Outlook

Around the world there are encouraging signs of economic recovery. The IMF forecasts global output growth of 4.6 per cent in 2010, (IMF World Economic Outlook, July 2010 Update), with Asia growing strongly. While the outlook for the global economy has improved, risks to global financial stability remain and could undermine the recovery.

Given ongoing uncertainties in the global economy, the department will continue efforts in the G20, APEC and the OECD to encourage policies that promote sustainable economic development and resist protectionism globally. This will require increased trade advocacy to promote a positive understanding of Australia's trade policy agenda, and efforts to ensure Australian exporters and investors maintain access to trade finance in turbulent times.

1.1.9 INTERNATIONAL ORGANISATIONS, LEGAL AND ENVIRONMENT

Overview

In support of the Government's commitment to multilateral diplomacy, the department continued its intensive involvement in the United Nations (UN) and other international organisations.

We continued to advance Australia's candidacy for a seat on the United Nations Security Council (UNSC) for the 2013–14 term. We actively promoted Australia's strong credentials and coordinated whole-of-government campaign efforts.

We supported a successful campaign that saw the first Indigenous Australian woman, Ms Megan Davis, elected to the UN Permanent Forum on Indigenous Issues in March 2010.

Diplomatic efforts were made to further the Government's aims to improve whale conservation and end so-called 'scientific' whaling. We contributed to these, helping to increase international support for Australia's International Whaling Commission (IWC) initiatives, including the Southern Ocean Research Partnership and conservation-oriented reform of the IWC.

We continued our active engagement on climate change issues, providing policy support for Australia's participation in the United Nations Climate Change Conference in Copenhagen in December 2009. We also contributed to the development of initiatives to help developing countries address climate change, including the Commonwealth Climate Change Declaration.

We led Australia's delegation to the first Review Conference of the International Criminal Court (ICC) Statute. We played an influential role in forging consensus on the crime of aggression and several additional war crimes.

We oversaw the drafting of the Autonomous Sanctions Bill 2010 to implement the Government's decision to reform the way Australia imposes autonomous sanctions.

United Nations

The United Nations has a major role in addressing important global challenges, maintaining peace and security and setting global standards on a wide range of issues. The department worked to achieve Australia's objectives at the 64th session of the United Nations General Assembly (UNGA). These centred on final negotiations towards a climate change outcome at the Copenhagen Conference, the impact of the global financial crisis and Australia's role in representing small states in discussions on the reform of global financial systems by the G20.

Australia participated prominently in the High-Level Event on the UN Collaborative Program on Reducing Emissions from Deforestation and Forest Degradation in Developing Countries (REDD), and worked to secure a statement which would build momentum towards the global goals being determined at Copenhagen.



The Minister for Foreign Affairs, Mr Smith, and the UN Secretary-General, Mr Ban Ki-moon, at the United Nations Headquarters in New York on 4 May 2010. Photo: Courtesy of Eskinder Debebe / UN

The then Prime Minister, Mr Rudd, presented Australia's national statement to the General Assembly, focusing on the global financial crisis and its impact. He attended the Clinton Global Initiative and the Friends of Pakistan Summit. The department supported attendance at the General Assembly by the Minister for Foreign Affairs, Mr Smith, who delivered interventions at the High-Level Event on Food Security, the High-Level Taskforce on International Innovative Financing for Health Systems and the Comprehensive Nuclear-Test-Ban Treaty (CTBT) Article IV Conference.

During the General Assembly, Mr Smith, with support from the department, co-chaired a round table on the Responsibility to Protect (R2P) principle. The R2P principle seeks to protect populations from genocide, war crimes, crimes against humanity and ethnic cleansing. Australia took a leading role in developing guidelines for the protection of civilians in UN peacekeeping mandates—and, in January 2010, co-hosted a workshop in New York to discuss current UN efforts on the protection of civilians.

We placed a high priority on leading efforts to secure a seat on the UNSC, supporting high-level advocacy and actively promoting Australia's credentials. The department continued to support Australian candidacies for senior UN positions. On 28 April 2010, Ms Megan Davis became the first Australian Indigenous woman to be elected to the United Nations Permanent Forum on Indigenous Issues. We supported successful campaigns for Australia's election to a number of other UN bodies, including the UN International Migration Organisation Council (2010–11) on 27 November 2009.

Australia was re-elected to the UN Environment Programme, the UN Commission on International Trade Law, the UN Economic and Social Council and the Executive Board of the World Food Programme.

We led Australia's engagement in the work of the United Nations Educational, Scientific and Cultural Organization (UNESCO). The Australian National Commission for UNESCO was reconstituted in 2009 to provide a greater strategic policy focus and to increase awareness in the community and within government of UNESCO activities. In 2009–10, the Commission awarded \$82 220 in grants to support community initiatives promoting UNESCO goals.

Human rights

The promotion of universal human rights is an important foreign policy objective, which was reflected in strong Australian engagement on priority human rights issues during 2009–10.

UN human rights forums

The department coordinated the Government's approach to human rights issues in the Social, Humanitarian and Cultural Affairs Committee (the Third Committee) of the United Nations General Assembly in 2009. Australia played an active role in the adoption of significant human rights resolutions, including those on human rights in Burma, DPRK and Iran.

Through our UN mission in Geneva, we continued to engage actively in UN Human Rights Council (HRC) discussions. We participated in a Special Session of the HRC on the earthquake in Haiti, which considered issues such as access to food, drinkable water and health care, and the situation of vulnerable groups. We continued to bring to the HRC's attention serious human rights situations around the world.

We engaged actively in the 6th, 7th and 8th sessions of the HRC's Universal Periodic Review, a process that involves an interactive peer review of the human rights records of all UN member states. Australia made practical recommendations on how states under review might improve their human rights situations. Australia's Review will be held in January 2011.

We submitted Australia's latest periodic report to the Committee on the Elimination of Racial Discrimination (CERD) in January 2010 and coordinated the Government's appearance before the Committee in August 2010.

Following the issue of a standing invitation to UN Special Procedures mandate-holders in August 2008, the department welcomed visits to Australia by the Special Rapporteur on Indigenous People, Mr James Anaya, and the Special Rapporteur on the Right to Health, Mr Anand Grover.

In conjunction with AusAID, we established an expert panel to consider applications for the Human Rights Grants Scheme. In 2009–10, the scheme provided \$2.95 million to fund grassroots projects that promote and protect human rights across Asia, the Pacific, Africa, the Middle East, Latin America and the Caribbean.

Indigenous issues

Through the UN mission in New York, the department supported a high-level Australian delegation to the ninth session of the UN Permanent Forum on Indigenous Issues in April 2010. We facilitated Australian Government engagement with the Expert Mechanism on the Rights of Indigenous Peoples.

Dialogues, consultations and representations on human rights

In September 2009 and February 2010, the department held human rights consultations with a range of Australia-based non-government organisations (NGOs). We co-hosted the inaugural NGO Forum with the Attorney-General's Department in June 2010, which included participation by both the Attorney-General, Mr McClelland, and Mr Smith.

We led Australia's delegation to the Australia–Vietnam Human Rights Dialogue, held in Hanoi in December 2009. The dialogue provided Australia and Vietnam the opportunity for frank and constructive discussion about human rights issues, including national approaches to human rights, freedom of expression and association, freedom of religion and belief, criminal justice and the death penalty.

Through our overseas missions, we made global representations against the death penalty to all countries that carry out executions or maintain capital punishment as part of their laws.

People smuggling and trafficking

The department continued to support the Bali Process on People Smuggling, Trafficking in Persons and Related Transnational Crime.

We played an active role in the organisation and administration of the Bali Process Ad Hoc Group Workshop on Protection, Resettlement and Repatriation. Participants in the workshop came from all 12 Ad Hoc Group countries, and were joined by representatives from international organisations, including the Office of the United Nations High Commissioner for Refugees (UNHCR), the United Nations Office on Drugs and Crime (UNODC) and the International Organization for Migration. This was the first time members of the Bali Process had addressed issues relating to protection, resettlement and repatriation. The workshop acknowledged that developing consistent approaches to protection, resettlement and repatriation throughout the region would act as a deterrent to irregular movement and, in particular, secondary movement.

We organised and supported the Senior Officials' Meeting of the Bali Process Ad Hoc Group in Bali on 10–11 June 2010. The meeting agreed a forward work program aimed at further developing regional responses to situations involving the irregular movement of people in the Asia-Pacific region.

Personal Profile:

Katy Lin



Photo: Courtesy of IISD Reporting Services

Katy Lin has been Australia's representative in the Second Committee of the United Nations (UN) General Assembly since January 2009. The Second Committee covers a broad range of sustainable development issues—an area of increasing importance to Australia, and one which has been a core focus of the Government's enhanced engagement with the UN.

Working with developed and developing country partners, Katy advocates Australia's positions on resolutions such as support for Small Island Developing States, sustainable development in the context of poverty eradication, and international trade. She worked on the United Nations Summit on Climate Change in the 64th session of the General Assembly, and, in 2009, she was elected as Vice-President to the States Parties to the Law of the Sea. She brings to this role a background in international law, climate change and trade.

"It is a privilege to represent Australia at the United Nations. Negotiating with 191 other countries to reach consensus on international issues of key concern is no small task. It requires building strong, cooperative and effective relationships with people from all cultures—and an optimistic outlook on the 'bigger picture'. Australia at the UN is where our middle power diplomacy is at work."

The department contributed to whole-of-government coordination to combat people smuggling and to mitigate the flow of irregular migration to Australia, including by creating three full-time Canberra-based positions to support the Ambassador for People Smuggling Issues. The 2009–10 Budget also provided for a number of new overseas people smuggling-related positions across a range of Australian Government agencies, including DFAT.

At regional posts, the department led inter-agency people smuggling task forces to coordinate Australian bilateral engagement on people smuggling issues with host countries. We supported regional partners, including Indonesia and Malaysia, in their efforts to introduce legislation criminalising people smuggling and human trafficking.

We remained engaged in whole-of-government coordination to combat human trafficking, including by continuing to encourage countries that had not yet done so, to ratify the primary instruments in the fight against people trafficking, the *United Nations Convention against Transnational Organised Crime* and its supplementary *Protocol to Prevent, Suppress and Punish Trafficking in Persons, Especially Women and Children.*

Commonwealth

The department supported Mr Rudd and Mr Smith at the Commonwealth Heads of Government Meeting (CHOGM) in Port of Spain, Trinidad and Tobago, in November 2009. The meeting progressed Australia's interests on climate change and our engagement with the Caribbean. Australia was confirmed as the host of CHOGM 2011 and appointed to the Commonwealth Ministerial Action Group (CMAG) for 2009–2011. The department supported the appointment of retired judge of the High Court of Australia, Justice Michael Kirby, to the Commonwealth Eminent Persons' Group, to examine and modernise the way Commonwealth business is conducted.

Environment

Whales

The department sought to further the Government's aims to improve whale conservation and end so-called 'scientific' whaling. These efforts resulted in increased international support for Australia's International Whaling Commission (IWC) conservation initiatives, including the Southern Ocean Research Partnership. The department provided support to Mr Sandy Hollway, Special Envoy for Whale Conservation, during discussions with Japan and pro-conservation countries. We contributed to advice to the Government on international legal action in the International Court of Justice against Japanese whaling, which was initiated on 31 May 2010.

Climate change

We worked closely with the Department of Climate Change and Energy Efficiency (DCCEE) on strategies for international climate change negotiations after the expiry of the Kyoto Protocol in 2012. We promoted Australia's climate change policies internationally. We contributed to initiatives to support developing countries in addressing climate change, including the Commonwealth Climate Change Declaration. Agreed by leaders at the Commonwealth Heads of Government Meeting in November 2009, the Declaration aimed to enhance confidence in the international climate change negotiations, and build the capacity of developing countries and small island developing states. We participated in negotiations under the UN Framework Convention on Climate Change, including the UN Climate Change Conference in Copenhagen in December 2009. Australia's delegation was a key player in negotiating the Copenhagen Accord, a political agreement developed by leaders that included emissions reduction commitments and actions, commitments by developed countries to provide financial support for mitigation and adaptation in developing countries, and the establishment of a mechanism to reduce emissions from deforestation and forest degradation in developing countries (REDD).

Negotiations on access and benefit sharing of genetic resources

In November 2009 and March 2010, we led Australia's participation at meetings of the Convention on Biological Diversity (CBD) Ad Hoc Open-ended Working Group on Access and Benefit-Sharing (ABS) which is negotiating an international regime to facilitate access to, and benefit-sharing from, genetic resources and associated traditional knowledge.

Regional marine conservation initiatives

We worked with the Department of Environment, Water, Heritage and the Arts (DEWHA) in regional marine conservation initiatives, including planning for the establishment of a Permanent Secretariat for the Coral Triangle Initiative on Coral Reefs, Fisheries and Food Security. We also helped achieve the signing on 10 March 2010 of the Declaration of Intentions between France-New Caledonia and Australia for the Sustainable Management of the Coral Sea. This was the 'flagship' initiative of a multi-level delegation visit from New Caledonia that included the French Government's senior representative in New Caledonia and New Caledonia's political leadership. We coordinated discussions between France and Australia in the lead-up to the visit, including negotiations on the text of the declaration.

Sea law, environment law and Antarctic policy

We provided legal and policy advice as part of the Government's efforts to fight illegal, unreported and unregulated fishing multilaterally, in regional fisheries management organisations (RFMOs) and bilaterally, particularly with Indonesia. In November 2009, we played a significant role in achieving agreement on a new RFMO in our region, by adopting the Convention on the Conservation and Management of the High Seas Fishery Resources of the South Pacific Ocean. We also contributed to the negotiation and adoption in November 2009 of the Food and Agriculture Organization Agreement on Port State Measures to Prevent, Deter and Eliminate Illegal, Unreported and Unregulated Fishing.

We advocated Australia's interests in sustainable fisheries management and effective implementation of international law of the sea at UN meetings on oceans, the law of the sea and fisheries. We ensured Australia's voice was heard in global meetings on marine biological diversity beyond national jurisdiction and on straddling and highly migratory fish stocks. Timor Sea resources were another continuing area of focus. We engaged with East Timor, through bilateral discussions and meetings of the Sunrise Commission, to promote the development of petroleum resources in the Greater Sunrise gas field. We also provided legal advice on Australia's rights and obligations under the Timor Sea Treaty arrangements.

We continued to provide legal and policy advice on Australia's substantial involvement in Antarctica, including the 5.8 million square kilometre Australian Antarctic Territory. We led Australia's delegation to the 33rd Antarctic Treaty Consultative Meeting (ATCM) held in Uruguay in May 2010. Our Senior Legal Adviser was elected Chair of the ATCM's Legal and Institutional Working Group. We continued work on preparations for ATCM35, which will be held in Hobart in 2012.

Sanctions and transnational crime

The department coordinated whole-of-government implementation of UNSC and Australian autonomous sanctions regimes. These included monitoring Australian trade with countries subject to UNSC and Australian autonomous sanctions to ensure compliance with Australia's sanction laws.

During this reporting year, we oversaw the implementation of significant new measures imposed by the UNSC against Iran's proliferation-sensitive nuclear and missile programs (Resolution 1929 of 9 June 2010). We also oversaw a new UNSC sanctions regime against Eritrea (Resolution 1907 of 23 December 2009), as well as amendments to UNSC sanctions regimes relating to the Democratic People's Republic of Korea, Liberia and Somalia.

Following the Government's decision to reform the way Australia imposes autonomous sanctions, we oversaw the drafting of the Autonomous Sanctions Bill 2010, which Mr Smith introduced into Parliament on 26 May 2010. This Bill is intended to provide the Government with greater flexibility in the range of measures Australia can implement as autonomous sanctions.

We also worked hard on reforming Australia's terrorist asset freezing scheme (under UNSC Resolution 1373 of 21 September 2001) through amendments to the *Charter of the United Nations Act 1945* (which were included in the omnibus National Security Legislation Amendment Bill 2010).

We contributed to meetings of the Financial Action Task Force (FATF), providing international legal and sanctions expertise in the development of FATF's status report on combating proliferation financing. We also participated in a range of other international meetings on transnational crime, including the third Conference of the States Parties to the UN Convention against Corruption (Doha, Qatar, 9–13 November 2009), the 53rd session of the UN Commission on Narcotic Drugs (Vienna, Austria, 8–12 March 2009) and the 12th UN Congress on Crime Prevention and Criminal Justice (Salvador, Brazil, 12–19 April 2010).



Senior Legal Adviser, Mr Richard Rowe (far left), liaising with Dutch, Swedish and Swiss counterparts and the Chair of the Working Group on the Crime of Aggression, Prince Zeid bin Ra'ad Zeid of Jordan (far right).

Photo: Courtesy of the ICC-CPI Secretariat of the Assembly of State Parties

Covering all Australian state and territory capital cities, we conducted seminars for industry and state and territory governments on trading with integrity (dealing with Australian laws with extraterritorial effect, such as offences relating to bribery of foreign public officials), as well as on the Autonomous Sanctions Bill 2010. At overseas posts in South-East Asia, North Asia and Latin America, we provided training for staff on their responsibilities relating to sanctions, criminal justice cooperation, and reporting credible allegations of serious criminal misconduct by Australians overseas.

International law

The department supported the deployment of Australian personnel, including to Afghanistan, Solomon Islands, Samoa and Haiti, by providing advice on international law issues.

We supported Australia's ratification, on 15 July 2009, of the Protocol additional to the Geneva Conventions of 12 August 1949, and relating to the Adoption of an Additional Distinctive Emblem (Protocol III) of 8 December 2005. The Protocol recognises the red crystal emblem, in addition to the red cross and red crescent, to identify humanitarian workers and facilities providing aid in times of armed conflict.

We continued to work towards Australia's ratification of the Cluster Munitions Convention, by helping to draft implementing legislation.

We led Australia's delegation to the first Review Conference of the International Criminal Court (ICC) Statute, held from 31 May to 11 June 2010 in Kampala, Uganda. Australia was influential in forging consensus on several key outcomes that should help combat impunity and advance Australia's long-term interests. The Review Conference finalised longstanding negotiations to define the crime of aggression as well as conditions for the exercise of the ICC's jurisdiction over the crime. We also contributed to reaching agreement on three new war crimes that extend the ICC's jurisdiction over the use of certain weapons in non-international armed conflict.

We continued to support other international criminal courts and tribunals, such as the Special Court for Sierra Leone and the Extraordinary Chambers in the Courts of Cambodia, in their efforts to enhance the rule of law.

The department worked to advance Australia's interest in enhanced adherence to international human rights law, including through Australia's accession to the Optional Protocol to the Convention on the Rights of Persons with Disabilities on 21 August 2009.

We helped to liberalise air services between Australia and aviation partners by working towards the signature of a range of air services agreements, including with Mexico and Brazil.

We also contributed to extending a space tracking agreement with the United States for a further two years—and to negotiating, also with the United States, an agreement on the peaceful uses of nuclear energy.

We also helped to finalise treaties to improve cooperation on taxation, including with New Zealand, Jersey, and Antigua and Barbuda. We also supported the conclusion of social security treaties (including with Austria, Poland, the Czech Republic and Latvia) to improve Australians' access to services here and overseas.

Treaties and outreach

The department continued to support the Parliament's Joint Standing Committee on Treaties (JSCOT), including in its review of twenty-five new major treaties, and by providing both JSCOT and Parliament with briefings and advice on treaty processes.

We facilitated the signing of numerous treaties and some 200 memorandums of understanding. We also supported consultation with the Australian states and territories on treaties currently under negotiation. We provided extensive advice on treaty matters to other government agencies, including running seminars for numerous Australian federal and state government agencies.

Outlook

The department will continue to focus on active engagement in the multilateral system as a means to advance Australia's interests in international security, human rights, climate change and global economic and development issues.

We will continue to advance Australia's UNSC candidacy, including by supporting high-level advocacy and clearly outlining Australia's credentials.

We will continue to focus on strengthening and improving the UN's human rights machinery and processes, including the UN Human Rights Council, by taking part in the review of the Council, to be concluded in 2011.

Through high-level advocacy and representations, we will maintain broad regional engagement and participation in the activities of the Bali Process on People Smuggling, Trafficking in Persons and Related Transnational Crime. We will also continue to pursue effective return arrangements with key source countries.

We will continue to support Australia's International Court of Justice case on Japanese whaling. We will advance reform of Australia's autonomous sanctions regime. We will engage actively in preparations for the Antarctic Treaty Consultative Meeting to be held in Hobart in 2012.

1.1.10 SECURITY, NUCLEAR DISARMAMENT AND NON-PROLIFERATION

Overview

The department advanced the Government's nuclear non-proliferation and disarmament agenda through active engagement in the Nuclear Non-Proliferation Treaty (NPT) Review Conference held in May 2010, the Conference on Disarmament and the Nuclear Security Summit hosted by US President, Mr Barack Obama, in April. The report of the International Commission on Nuclear Non-proliferation and Disarmament (ICNND), a joint initiative of the Australian and Japanese governments, fed positively into the NPT Review Conference outcomes. We helped keep Australia at the forefront of efforts to control conventional arms, and led Australia's involvement in major international export control regimes. Australia chaired the Missile Technology Control Regime (MTCR) until November 2009.

We coordinated Australia's international counter-terrorism engagement, multilaterally and regionally and worked closely with the Indonesian Government in building its counter-terrorism capabilities. We continued to lead Australia's international strategic engagement, including with the US and other key allies, and played an active role with other members of the national security community in advancing the Government's comprehensive national security agenda, as outlined in its 2008 National Security Statement.



Launch of the Report of the International Commission on Nuclear Non-proliferation and Disarmament in Tokyo on 15 December 2009.

L-R: Co-Chair of the International Commission on Nuclear Non-proliferation and Disarmament, Professor Gareth Evans AO QC; the then Prime Minister, Mr Rudd; the then Prime Minister of Japan, Dr Yukio Hatoyama; Co-Chair of the International Commission on Nuclear Non-proliferation and Disarmament, Ms Yoriko Kawaguchi

Nuclear non-proliferation and disarmament

ICNND's final report, 'Eliminating Nuclear Threats: A Practical Agenda for Global Policymakers,' was presented by co-chairs Professor Gareth Evans and Ms Yoriko Kawaguchi to the then Prime Ministers, Mr Rudd and Mr Hatoyama, in Tokyo in December 2009.

This report was the product of detailed discussions in meetings of the 15 commissioners and a range of experts from the Commission's Advisory Board. These meetings attracted high-level participation from key countries.

The report, synopsis and media kits were produced by the department and distributed by Australian and Japanese embassies around the world. With continuing support from the department, co-chair Evans and other commissioners visited over 30 countries to promote the report ahead of the Nuclear Non-Proliferation Treaty (NPT) Review Conference. The report and associated activity helped build international consensus and momentum on nuclear policy—and the final document of the NPT Review Conference partly reflects the Commission's recommended outcomes.

The department played an active role in the lead up to and during the May 2010 NPT Review Conference. Another Australia–Japan initiative—a joint package of practical nuclear disarmament and non-proliferation measures—along with the work of the Vienna Group of Ten (a group of prominent NPT-supporting countries) which Australia chairs, were influential in shaping the comprehensive and forward-looking final document of the conference.

We coordinated the Government's response to the report of the Joint Standing Committee on Treaties inquiry into nuclear non-proliferation and disarmament and to the ICNND report.

We continued to promote, especially within the Asia-Pacific region, universalisation and entry into force of the Comprehensive Nuclear-Test-Ban Treaty (CTBT). We supported the attendance by the Minister for Foreign Affairs, Mr Smith, at the CTBT Article XIV Conference in New York in September 2009 and his meeting in Vienna in February 2010 with Mr Tibor Tóth, the Executive Secretary of the CTBT Organization. Both meetings provided opportunities to emphasise Australia's strong support for international efforts to promote CTBT ratification and implementation.

In 2009, as one of the six presidents of the Conference on Disarmament (CD), we worked hard to break the fifteen-year deadlock blocking negotiations on a Fissile Material Cut-off Treaty (FMCT). We came very close to achieving this, but ultimately failed.

In April 2010, Australia joined some 45 other countries at US President Obama's Nuclear Security Summit in Washington. The Summit galvanised international efforts to address the threat of nuclear terrorism and endorsed the goal of securing all vulnerable nuclear materials around the world within four years.

As a member of the Board of Governors of the International Atomic Energy Agency (IAEA) in Vienna, Australia pressed concerns about Iran's nuclear program and urged Iran to comply with its international obligations.



The Minister for Foreign Affairs, Mr Smith, speaking at the Conference on Facilitating the Entry into Force of the Comprehensive Nuclear-Test-Ban Treaty.

Photo: Trevor Collens

Counter-proliferation and export controls

The department led and coordinated the implementation of Australia's counter-proliferation policy, on both Weapons of Mass Destruction (WMD) and conventional weapons, including our participation in the major international export control regimes. We cooperated closely with other Commonwealth Government agencies on enforcement of UN sanctions measures, and on visa-screening and related processes aimed at preventing the illicit transfer of WMD-sensitive knowledge.

Australia chaired the Missile Technology Control Regime (MTCR) until November 2009. The MTCR seeks to harmonise national export licensing to prevent the proliferation of unmanned systems capable of delivering WMD. As MTCR Chair, we engaged in extensive outreach to encourage adherence by non-members to the MTCR's export controls.

We chaired two plenary meetings of the Australia Group (AG), which works to prevent the spread of chemical and biological weapons. It does so by harmonising export control lists, and by making it harder for states and non-state actors to exploit differences in national export control systems to obtain dual-use chemicals and biological agents, as well as dual-use chemical and biological equipment, technology and software.

As an active member of the Nuclear Suppliers Group (NSG), we continued to support and encourage efforts to strengthen controls on the export of sensitive nuclear technology, and to work for the adoption of the IAEA Additional Protocol as a condition of nuclear supply.

By co-hosting a regional Proliferation Security Initiative (PSI) workshop jointly with the United States in Sydney in September 2009, we encouraged Asia-Pacific members of the PSI to strengthen their counter-proliferation capabilities.

We worked towards Australia's ratification of the Convention on Cluster Munitions, signed in December 2008. With other governments, we are supporting Laos in its role as host of the first meeting of States Parties to the Convention in Vientiane in November 2010. We helped keep Australia at the forefront of efforts to promote effective implementation of the Mine Ban Convention and worked with AusAID on a new Mine Action Strategy (2010–2014) for the Australian aid program. Under the strategy, released in November 2009, Australia pledged \$100 million over the next five years for work towards a world free from landmines, cluster munitions and other explosive remnants of war. In December 2009, we participated in the Cartagena Summit on a Mine-Free World. Australia's new five-year (2010–2014) \$100 million Mine Action Strategy was warmly welcomed by Summit participants.

We continued to coordinate Australia's whole-of-government effort to counter the illicit trade in small arms and light weapons (SALW), particularly in the Asia-Pacific region. We led Australia's delegation to the Fourth Biennial Meeting of States on SALW in New York in June 2010. We promoted formal negotiations on a UN Arms Trade Treaty and these began in New York in July 2010.



Australian High Commissioner to Sri Lanka, Ms Kathy Klugman, surveying some of the Australian Government-funded de-mining activities in northern Sri Lanka.

Counter-terrorism

The department played a central role in responding to the 17 July 2009 Jakarta hotel bombings, where three Australians were among seven killed. Directly after the attack, Mr Smith led a team—including Australia's Ambassador for Counter-Terrorism, Mr Bill Paterson, and the National Security Adviser, Mr Duncan Lewis—to provide political and further technical support to Indonesia.

We continued to broaden our support for Indonesia's counter-terrorism capacities, by expanding a major prison reform project, funded by DFAT and AusAID, to improve the handling and security of prisoners convicted of terrorist offences. DFAT also funded initiatives designed to build local communities' resilience to violent extremism, including training, curriculum development and language projects in major Indonesian institutions. We worked through the UN, APEC, the ASEAN Regional Forum and the Pacific Islands Forum to enhance regional capacity-building activities. These included workshops on detecting and deterring cash couriers and bulk cash smugglers. We also initiated a series of workshops designed to strengthen capacities to prevent terrorists gaining access to chemical, biological, radiological and nuclear materials.

We contributed to the Counter-Terrorism White Paper Securing Australia—Protecting our Community launched in February 2010. The White Paper announced an enhanced role for the Ambassador for Counter-Terrorism, including recommending international counter-terrorism policy priorities to the National Security Committee of Cabinet.

We worked with other donors to develop the concept of a South Asia law enforcement training centre. The exploratory stages of this initiative have been funded by the European Union. Australia played an important role in shaping partners' approaches given our own experience with the Jakarta Centre for Law Enforcement Cooperation (JCLEC), which is recognised as having made a major contribution to international counter-terrorism efforts. As a parallel measure, the department sponsored regional workshops run by the UN Counter-Terrorism Committee Executive Directorate (CTED) for South Asian law enforcement officers and prosecutors held in Dhaka in November 2009 and in Colombo in June 2010.

In October 2009, we expanded our network of bilateral counter-terrorism memorandums of understanding (MOUs) to include the United Arab Emirates, taking the total to 15. These MOUs provide a formal mechanism to enhance our policy and operational cooperation on counter-terrorism with those countries.

The department worked with the United Nations and the G8 Counter-Terrorism Action Group to strengthen multilateral counter-terrorism structures. We contributed to the review of the UN's listings of terrorist groups and individuals subject to sanctions or asset freezing.

The department initiated a series of workshops and two exercises for government officials from a number of South-East Asian countries. These training activities were aimed at reducing the risk of terrorists acquiring chemical, biological, radiological and nuclear materials and contributed to the work plan of the Global Initiative to Combat Nuclear Terrorism.

National security and strategic policy

The department sustained its active engagement as a key agency within the national security community in advancing and implementing policies set out in the 2008 National Security Statement.

We supported Mr Smith's membership of two Cabinet Committees dealing with national security and border protection, and participated in other high-level strategic policy and coordination bodies, notably the Secretaries' Committee on National Security and the Strategic Policy Coordination Group. We contributed to strengthening the Government's new framework for the expanded national security community. This included taking part in the National Intelligence Coordination Committee, and the Homeland and Border Security Policy Coordination Group.

In July 2009, we supported Mr Smith's participation in the ASEAN Regional Forum (ARF). We coordinated Australia's strong multi-agency representation at the second ARF meeting on maritime security in March 2010. In the same month, for the first time, we and Border Protection Command attended the Governing Council meeting of the Regional Cooperation Agreement on Combating Piracy and Armed Robbery against Ships in Asia (ReCAAP) in Singapore as an external participant.

The department strengthened Australia's Trilateral Strategic Dialogue (TSD) with Japan and the United States, including through Mr Smith's participation in the fifth TSD Ministerial Meeting held in New York in September 2009. TSD continued to provide a valuable mechanism for dialogue on matters of mutual strategic interest. Working closely with AusAID and the Department of Defence, we took the lead, in May 2010, in the conduct, under TSD auspices, of a successful desktop exercise on humanitarian assistance and disaster relief.

We cooperated with other Australian Government agencies on a variety of national security and strategic policy issues. These agencies included the Department of the Prime Minister and Cabinet, the Department of Defence, the Attorney-General's Department, the Australian Customs and Border Protection Service, Border Protection Command, the Office of Transport Security (Department of Infrastructure, Transport, Regional Development and Local Government), as well as the Australian intelligence community. The issues we worked on included strengthening the US alliance, deepening Australia's cooperation with regional partners, cyber policy, training outreach, and maritime and aviation security. We also played a significant role in establishing a new National Security College at the Australian National University, which Mr Rudd opened in May 2010.

We continued to promote Australia's interests through productive bilateral strategic dialogues with Japan, China, the Republic of Korea, France, Russia, Vietnam and Thailand. These dialogues improved mutual understanding of respective strategic perspectives, concerns and interests.

The department made a strong contribution to inter-agency work on important government initiatives to improve Australia's contribution to international stabilisation and reconstruction activities, as well as to humanitarian and disaster relief operations. We supported the establishment by AusAID of the Australian Civilian Corps. We were closely

engaged with the Asia Pacific Civil-Military Centre of Excellence on its activities, such as providing staff and assisting with its international conferences and other outreach.

Outlook

The department will work to advance the outcomes of the NPT Review Conference, promote further ratifications of the CTBT and the full establishment of its verification system, and continue to press for the immediate commencement of FMCT negotiations. We will continue cooperating closely with the IAEA and others to strengthen the nuclear safeguards regime and to address compliance concerns. We will contribute to Australia's ratification of the Convention on Cluster Munitions and to its effective implementation, and coordinate the development of a robust whole-of-government approach to Arms Trade Treaty negotiations. We will participate in Australia's hosting of the first Regional Operational Experts Group (ROEG) meeting of the Proliferation Security Initiative (PSI), and PSI Exercise Pacific Protector '10, in Cairns in September 2010.

The department will work to implement initiatives announced in the Counter-Terrorism White Paper. Our efforts will be focused primarily in South-East Asia but we will also seek to strengthen our engagement with South Asia, the Middle East and East Africa, as appropriate. We will continue to build on Australia's strong alliance with the United States and our security partnerships with other Asia-Pacific countries, notably Japan, Indonesia and the Republic of Korea. We will also work to advance Australian engagement with other key countries, notably China and India, on strategic and security issues.

Program management (services to other agencies)

1.1.11 SERVICES TO OTHER AGENCIES IN AUSTRALIA AND OVERSEAS (INCLUDING PARLIAMENT, STATE REPRESENTATIVES, BUSINESS AND OTHER ORGANISATIONS)

Overview

The department provided high-quality assistance and timely advice to parliamentary delegations, Australian government agencies overseas, Australian business, and state and territory governments.

We also provided financial, human resource and property management services to 30 government departments and agencies with overseas representation and, in one instance, to the New Zealand Government. We provided information and communications technology services to 38 agencies in Australia and overseas.

To implement government policy in the trade sphere, we collaborated with state and territory governments, and the business community. This work included promoting trade and progressing the trade development agenda.

Parliament in Australia

The department provided high levels of assistance to federal parliamentarians and ministers by facilitating parliamentary travel, presenting information to parliamentary committees and fulfilling our public accountability responsibilities.

Parliamentary travel

We promoted relations between the Australian Parliament and those of other countries by assisting with 137 overseas visit programs for individual federal parliamentarians and parliamentary delegations. These visits fostered enhanced links between parliamentary institutions, and gave parliamentarians the opportunity to study developments in a range of fields relevant to the Australian community.

As well as providing advice on in-country travel, we identified and scheduled appointments with key officials in specific fields of interest and provided written and oral background briefings on foreign and trade policy matters relevant to the visits.

Our work for the Parliament included facilitating parliamentary delegation visits to Austria, Belgium, China, France, Germany, Italy, the Republic of Korea, Rwanda, Singapore, Switzerland, Tanzania, Thailand, Tonga, the United Kingdom, the United States and Vanuatu.

Incoming delegations

The department assisted with 23 visits to Australia by parliamentary delegations from other countries. We also provided country briefs and talking points to the Presiding Officers for their use in meetings with visiting parliamentarians and foreign officials.

Parliamentary committees

We briefed and appeared before a range of parliamentary committees as outlined in Appendix 6.

We answered 127 questions submitted in writing or taken on notice during Senate Estimates hearings. These contained 392 individual sub-questions.

Questions on notice

The department assisted portfolio ministers prepare accurate and timely responses to 125 written parliamentary Questions on Notice (also known as Questions in Writing). Of these, 61 were from the House of Representatives and 64 were from the Senate.

Ministerial submissions and briefing

During the reporting period, the department produced 2889 ministerial submissions, 453 meeting briefs, 83 cabinet briefs and 15 cabinet submissions.

Ministerial correspondence

By enhancing the ministerial correspondence workflow system, we strengthened our capacity to provide high-quality service for portfolio ministers. We received and processed 10 311 ministerial letters in 2009–10, compared with 9362 in 2008–09. By providing high-quality, timely and accurate responses to ministerial correspondence, we helped portfolio ministers communicate key messages to the Australian community regarding government policy on foreign and trade-related matters. We provided all responses within the specified timeframe, unless otherwise agreed by ministers' offices. The Departmental Executive closely monitored performance in this area, by reviewing a monthly report that detailed the timeliness of responses and the quality of drafting, and identified issues of public interest.

Services to attached agencies

Under the Service Level Agreement (SLA), the department provided management services, on a user-pays basis, to 30 government departments and agencies with overseas representation—and in one instance to the New Zealand Government. We provided these services in accordance with the 2009 Prime Minister's Directive on the Guidelines for the Management of the Australian Government Presence Overseas.

The SLA set out the obligations of the department and other agencies for each category of management service and determines service delivery standards. The services included financial, human resources and property management services for Australia-based

employees and locally engaged staff in posts managed by the department. Feedback from SLA clients throughout the year was positive.

We updated the guidelines for the deployment of Australia-based Commonwealth employees and agreed with other agencies to extend the current SLA for one year from 1 July 2010.

Under separate memorandums of understanding, we also provided information and communications technology services to 38 agencies in Australia and overseas and payroll services to 17 agencies overseas (see Appendix 9).

Services to state governments and other agencies overseas and in Australia

The department provided briefings, policy advice and other support for a range of Australian government agencies on international aspects of their agendas, activities and programs. We arranged visit programs, participated in negotiations on bilateral agreements and facilitated and provided representation at international meetings on behalf of many other government agencies in pursuing a whole-of-government agenda.

The department, including our overseas posts and state and territory offices (STOs), played a significant role supporting visits overseas by state and territory ministers, parliamentarians and officials, as well as other Australian government officials and Federal ministers. STOs remained instrumental in maintaining close communication with state and territory governments to develop and implement foreign and trade policy.

Services to business

The department actively engaged business on aspects of trade policy, including market access and competitiveness issues, to support and develop Australian business capability and to ensure Australia's trade policy reflects commercial realities. Our engagement with business included public consultation on trade negotiations, organisation of trade missions and liaison with industry representatives, non-government organisations, community groups and senior business executives. We worked collaboratively with Austrade and EFIC to deliver services, programs and initiatives to help Australian businesses to access overseas markets and to attract foreign direct investment. For example, on the implementation of the Australia—Chile FTA, Austrade and DFAT worked closely together to assist business to develop commercial opportunities.

Market information and research

The department continued to provide trade statistics publications, including through our website, which outlined Australia's trade performance and increased understanding within the wider Australian community of the economic benefits of trade.

Personal Profile:

David MacLennan



Mr David MacLennan has been the WA State Director since November 2009, and is pictured addressing the WA Consular Corps.

To enable us to fulfil our responsibility to manage Australia's international relations, the department maintains a network of seven state and territory offices. The Western Australia (WA) State Office ensures appropriate consultation and liaison with—and assistance to—the WA Government, local government, the business community, institutions and people in the state.

As Director of the WA State Office, David MacLennan supports Mr Smith in the execution of his duties in Perth. This includes managing a large number of high-level visits to Perth by Mr Smith's foreign counterparts for bilateral ministerial meetings. He also provides protocol services to the local consular corps, and consular services to the Australian public.

"Perth is the base for Australia's commercial engagement with Africa and the Indian Ocean region, and will host the Commonwealth Heads of Government Meeting (CHOGM) in 2011. WA minerals and LNG exports also underpin Australia's trade and investment relationships with North Asia. My role as State Director is to connect WA into the department's pursuit of the Government's foreign and trade policy priorities."

Our network of state and territory offices

Our network of STOs continued to connect us with business, community groups and non-government organisations. During the past 12 months, the network has conducted important outreach activities to:

- facilitate state and territory government and business involvement in the Shanghai World Expo
- raise awareness of the benefits of the ASEAN-Australia-New Zealand FTA
- coordinate the Government's response on the welfare and safety of Indian students in Australia.

STOs liaised with local officials and organisers to coordinate logistical and other arrangements for major events, such as the Asia Pacific community (APc) conference and the World Masters Games sporting event. The STOs also provided consular and protocol services.

Outlook

The department will continue to give high priority to the provision of services to Parliament. This will include managing parliamentary Questions on Notice promptly and efficiently—and ensuring federal parliamentarians, parliamentary delegations and committees are kept informed of the Government's foreign and trade policy priorities and supported in their efforts to advance Australia's interests overseas.

We will continue to support state and territory governments, other agencies and the business community, both in Australia and overseas. This will include consultation on trade policy issues.

We will continue to provide management services to other government agencies in our overseas network following our agreement with them to extend the Service Level Agreement for 12 months from 1 July 2010.

Program management (services to diplomatic and consular representatives)

1.1.12 SERVICES TO DIPLOMATIC AND CONSULAR REPRESENTATIVES IN AUSTRALIA

Overview

The department provided visa, accreditation and other services to facilitate the work of the diplomatic and consular representatives and their offices in Australia. There was a strong demand for services arising from a growing diplomatic and consular community of over 4900 officials and dependants. With few exceptions, these services were delivered in a timely manner. We received positive feedback on our timeliness and responsiveness in providing support consistent with Australia's obligations under the Vienna Conventions.

The department continued to accord a high priority to protecting the security and dignity of diplomatic and consular representatives in Australia. We worked closely with the Security Coordination Branch, the Attorney-General's Department, the Australian Federal Police (AFP) and other relevant agencies to respond to issues of concern to individual missions and posts.



Ambassador of the Socialist Republic of Vietnam, Mr Hoang Vinh Thanh (front, second from left), after presenting his Letter of Credence to the Governor-General, Her Excellency Ms Quentin Bryce AC (front, third from left) on 11 February 2010. Also pictured are Deputy Secretary, Mr Bruce Gosper (front, far right), and the Chief of Protocol, Ms Anne Plunkett (front, far left). Photo: Andrew Taylor

Services to the diplomatic and consular corps

The department provided services to 94 diplomatic missions resident in Canberra, 34 non-resident diplomatic missions and 338 consular posts, representing a total of 148 countries, as well as 11 international organisations with offices in Australia. Twenty-two resident and three non-resident heads of mission were accredited to Australia in 2009–10. We shared responsibilities with other Australian government agencies to assist the consular corps on issues such as security, immigration, private domestic employment, customs and quarantine matters, airport facilitation, land and premises for foreign missions, taxation and motor vehicle ownership and disposal.

Having signed a new arrangement with the government of Colombia, we now have 39 bilateral employment arrangements in place with foreign governments to regulate the employment of diplomatic officers' dependants. These provide important reciprocal benefits for the dependants of Australian diplomatic staff wishing to work in the host country.

Following parliamentary review, reciprocal indirect tax concession arrangements with 11 countries were established, providing tax concessions for certain goods and services. Departmental officers acted as witnesses for a successful prosecution by the Australian Customs and Border Protection Service of a vehicle fraud case involving illegal access to diplomatic privileges.

We facilitated the reopening of the embassy of Ecuador in Canberra and supported a number of missions seeking new premises for chanceries where lease variations by the local authority were necessary. We also facilitated the establishment of seven new honorary consular posts in Australia.

Protection of diplomatic and consular missions

The department devoted significant resources to helping agencies ensure the security and dignity of missions and posts, and their staff. This included responding to specific security issues affecting various missions during the reporting period.

We supported the AFP and local authorities in seeking waivers of immunity from individuals involved in criminal offences. In the interests of safety on public roads, we supported local authorities by bringing to the attention of heads of mission those individual diplomats with poor traffic infringement records.

Engagement with the diplomatic and consular corps

The Ministers' 2009 function for the diplomatic corps featured the biennial Sir Arthur Tange lecture in Australian foreign policy, delivered by Mr Smith. His lecture focused on the major foreign policy and security challenge of nuclear non-proliferation and disarmament. The Acting Secretary, Ms Gillian Bird, hosted the traditional Christmas reception in honour of the diplomatic corps and Mr Smith attended.

We amended and updated our online protocol guidelines on a continuous basis to provide more clarity and detail on guidelines for the accreditation of the diplomatic and consular corps and the functioning of their offices in Australia. We published the guidelines on the department's website at www.dfat.gov.au/protocol/Protocol_Guidelines in the interests of transparency for the corps.

Outlook

The department will continue to provide high-quality and timely services to the diplomatic and consular corps, placing a strong emphasis on security. We will endeavour to maintain a consistent approach and transparency in our dealings with the corps, reviewing and improving our guidelines as appropriate. The department will continue to actively pursue more bilateral employment agreements for dependants.

PROGRAM 1.1.12 ADDITIONAL INFORMATION

	2009–10	2008-09	2007-08
Number of diplomatic representatives for whom the department provides services	1016	998	935
Number of consular representatives for whom the department provides services	936	856	892
Number and category of services provided:			
visas issued for the corps	2111	2307	2172
arrivals and departures processed	1279	1329	1541
identity cards issued	1278	1300	1204
presentation of credentials	25	38	24
exequaturs issued	18	36	22
facilitation of purchase, registration and disposal of cars by privileged personnel	960	1065	1469
requests processed for foreign awards to Australian citizens	65	98	69
requests processed for dependants seeking permission to work	104	58	94
approvals for new foreign missions in Australia (includes diplomatic missions, consular posts and offices of international organisations)	8	14	20
approvals for defence advisers/attachés	14	13	19

Program management (public information services and public diplomacy)

1.1.13 PUBLIC INFORMATION SERVICES AND PUBLIC DIPLOMACY

Overview

The department worked to ensure our public diplomacy efforts were well-targeted, undertaking outreach to diverse audiences to promote positive international perceptions of Australia.

We continued to assist the media to provide informed and balanced coverage of Australia's foreign, trade and international security policies, responses and achievements.

We liaised extensively, internally and with stakeholders, within and outside government, to further public diplomacy objectives and opportunities. Posts' public diplomacy resources were allocated and assessed on the basis of foreign and trade policy objectives.

Demand for our online information, including media releases and travel advice, remained high. We also continued to experience significant demand for our trade advocacy materials, including specialist trade-related publications and statistics.

The department took a broad-based approach to handling requests for information, providing information outside the formal processes of the FOI Act where appropriate, including by offering media briefings. We focused on continuously improving our FOI processes and supporting decision-makers to ensure quality decision-making. We continued to support archival research under the Archives Act 1983 and are revising our procedures to implement significant reforms to the FOI and Archives Acts under the Freedom of Information (FOI) Amendment (Reform) Act 2010.

Our historical research and publications program published two narrative and biographical histories, covering key periods in the history of Australia's foreign and trade policy.

We commenced the rollout of a new Electronic Document and Records Management System across the department, continuing our strategic approach to the improvement of the department's recordkeeping systems and practices and marking a formal shift to a predominantly electronic filing system.

Media services

The department's work attracted significant public and media attention. We responded to 8745 inquiries from domestic and foreign media outlets, of which over 30 per cent were handled out-of-hours.

There was significant interest in consular cases, including high profile consular cases and tragedies in China, the Republic of the Congo, Indonesia, Israel, Papua New Guinea and Yemen. We provided 63 background briefings and interviews on issues ranging from

developments in Asia, the Pacific and the Middle East, to nuclear disarmament and free trade agreements.

We provided strategic media advice and support to ministers, including in connection with the Pacific Islands Forum in Cairns, the APEC Economic Leaders' Meeting in Singapore, the climate change negotiations in Copenhagen, the Anzac commemorations at Gallipoli and the Asia Pacific community Conference in Sydney.

We monitored domestic and international media, as well as key foreign policy blogs, to ensure portfolio ministers, parliamentary secretaries and the senior executive were fully informed about media interest in, and reporting on, key and emerging portfolio issues. This also enabled us to correct inaccurate media coverage of portfolio issues.

Over the year, we issued 402 press releases and public statements for portfolio ministers, parliamentary secretaries and the department itself. We also issued 50 notes to the media to provide advance notice of overseas events and media opportunities and distributed 392 transcripts of interviews and speeches for ministers.

For new graduate trainees, consular officers and selected officers going on overseas postings, we provided in-house training on dealing successfully with the media on portfolio issues.

Website services and public affairs material

The DFAT website recorded high usage, confirming its importance in our overall public advocacy strategy. Average weekly access to the website increased to around 980 703 page-views per week (compared with 755 000 in 2008–09). The *smartraveller* website recorded an average of 526 981 page-views per week compared with 512 000 in 2008–09. Our redesign of ministerial and corporate websites enhanced their appearance and made them easier to use. As part of our efforts to review web-based services, we began developing an enhanced website content management system.

To make the website more engaging and dynamic, we outsourced production of a number of short videos based on our flagship publication *Australia in brief*, covering issues such as Innovative Australia, Trading with the World and A Diverse People. These will be launched in 2010–11. We utilised social networking tools such as Facebook and Twitter to support our work, including a test exercise for consular purposes in Pretoria during the 2010 Fédération Internationale de Football Association (FIFA) World Cup. We also established a bilingual website for the Year of Australian Culture in China (Imagine Australia, see: https://imagineaustralia.net/en/).

We commissioned a review of our public diplomacy materials with a view to establishing a consolidated online resource for our overseas posts.

We continued to strive for full compliance with current guidelines aimed at ensuring websites are accessible to people with a disability, as required by the Australian Government Information Management Office.

Advocating the benefits of trade

The department made a substantive effort to inform the community of Australia's trading achievements and of the importance of trade for creating jobs and prosperity for all Australians. We produced a number of publications, including *Trade at a Glance* and *Trade Matters*, and produced trade advocacy materials for media releases, speeches and publications on our website, many of which achieved wider circulation through the media. *Trade at a Glance* was distributed to every high school in Australia. Our trade statistical publications continued to provide a valuable source of information on Australia's trade performance and were widely quoted in the media. These publications enhanced public understanding of the important contribution of trade to the economy. One such article analysed Australia's trade performance over the past 20 years, showing the growing importance of trade with Asia, while another analysed the benefits of our increased exports of coal and iron ore. Both were widely reported by the media.

Our eight regular statistical publications were available free of charge on our website, with some 860 000 downloads recorded in 2009–10. The department's statistical consultancy service responded promptly to some 5000 individual enquiries, often providing tailored statistical material and analysis to business and other stakeholders. We received positive feedback on this from exporters and other clients.

Treaties

The Australian Treaties Database is an online public resource maintained by the department for researching treaties to which Australia is a signatory, or where Australia has taken other treaty action. It can be accessed at www.info.dfat.gov.au/treaties. The Australian Treaties Library also makes available the texts of all treaties Australia has signed, and also of those that have entered into force for Australia.

International public diplomacy

Rebuilding Australia's image in India following attacks on Indian students in Australia was our single greatest public diplomacy challenge for the year. We led an Interdepartmental Committee (IDC) to coordinate a whole of government public diplomacy strategy for India, aimed at countering misleading media reporting and refocusing attention on the broader bilateral relationship. IDC participants included government agencies, education providers, the media, state governments and officials from the high commission in New Delhi. The IDC developed activities designed to present Australia as a modern, dynamic, innovative and multicultural nation, including programming on Australia Network; support for the A R Rahman concert in Sydney; and visits by Indian journalists to Australia through our International Media Visits (IMV) program.

Through our network of overseas posts, we supported Football Federation Australia (FFA)'s bid for the 2022 World Cup (following FFA's decision to withdraw the bid for 2018). We also assisted, through our posts, with advocacy of Australia's bid to host the Square Kilometre Array radio telescope project.

We worked to ensure staff were equipped to conduct effective public diplomacy activities, through public diplomacy training courses.

Using the results of independent international brand surveys and those commissioned by overseas posts and Australian government agencies as a baseline, we employed various mechanisms to assess the effectiveness of our international public diplomacy programs, to ensure they were aligned with current policy priorities, appropriately funded and well coordinated across target countries.



Beijing's artistic, cultural and diplomatic community gathering at the National Art Museum of China as Australian Governor-General, Her Excellency Ms Quentin Bryce AC, launches the "Aboriginal Art from Australia's Deserts" exhibition in June 2010. The Exhibition formed part of Imagine Australia: The Year of Australian Culture in China. Photo: Courtesy of Olli Geibel/Australian Embassy Beijing

Activities and events overseas

Our overseas posts conducted a wide range of innovative and effective public diplomacy activities and events to promote a contemporary and positive image of Australia and to support broader foreign and trade policies objectives. For example:

- New Delhi implemented a comprehensive media and public diplomacy strategy
 to address the fallout from the attacks on Indian students in Australia, involving
 interviews, press conferences and media engagement; regular media visits to
 Australia; and a wide range of cultural activities focused on multicultural diversity
 in Australia.
- Through carefully targeted public diplomacy activities, **Apia** highlighted the assistance which Australia provided to Samoa in response to the 2009 tsunami.
- Dhaka organised a visit to Bangladesh by Australia's Aboriginal and Torres
 Strait Islander Social Justice Commissioner to highlight Australia–Bangladesh
 development cooperation.

- **London** supported a range of high-profile events to celebrate the centenary year of Australian diplomatic representation in the United Kingdom, including a centenary exhibition for the general public and a book launch at Australia House.
- **Phnom Penh** promoted Australian expertise in heritage management and educational services through the Greater Angkor Project 10th anniversary.
- Pretoria supported Australia's engagement with Africa through a program of cultural visits and events. This included the South Africa tour of a major Australian theatre production, *The Football Diaries*, during the FIFA World Cup.

Special Visits Program

Our Special Visits Program brings emerging leaders and opinion-shapers to Australia for meetings in their areas of interest with government, business and community figures. It gives participants an understanding of Australia's culture and policy environment and has increased our network of international foreign and trade contacts. The 48 visits to Australia we organised in 2009–10 included:

- a delegation of European Parliament members, to demonstrate Australia's enduring interest in further reform of the EU's Common Agricultural Policy
- Mayor of China's Foshan Municipality, Dr Chen Yunxian, to demonstrate Australian capabilities in the financial and clean energy sectors
- Member of Japan's Lower House of Parliament, Mr Keiru Kitagami, to promote the case for a bilateral Free Trade Agreement
- Indian Congress Party National Spokesperson, Mr Manish Tewari MP, to discuss Indian student safety in Australia and to strengthen dialogue on strategic and defence issues
- Indian Parliamentarian, Mr Manicka Tagore MP, to discuss closer education, trade, investment and sporting linkages with Australia
- India's youngest Parliamentarian, Mr Muhammed Hamdullah Sayeed MP, to discuss maritime security and border protection, as well as cooperation on ecotourism and sustainable development
- African Union Commission Deputy Chair, Mr Erastus Mwencha, to discuss peace and security issues
- Panamanian Vice Minister for Foreign Affairs, Mr Meliton Arrocha, to strengthen bilateral relations in light of our increased engagement with Latin America
- Executive Director of the Advisory Centre on WTO Law (ACWL), Mr Frieder Roessler, to raise awareness of ACWL's services, including in Pacific countries
- Governor of the Central Bank of the Solomon Islands, Mr Denton Rarawa, to facilitate dialogue with Australian policy makers on economic and financial management reform
- Permanent Secretary of Brunei's Ministry of Religious Affairs, Haji Madhi Rahman, to discuss interfaith dialogue and Islam in Australia
- Chief of Cabinet to the Secretary-General of the Arab League, Mr Hesham Youssef to strengthen Australia's engagement with the Arab League and its member states.

International media visits

Our International Media Visits (IMV) program helps generate informed international media coverage on Australia. We invite senior international journalists to Australia as IMV participants, providing them with targeted programs. We also arrange programs for Australia-based foreign journalists and their international media organisations.

Under the 2009–10 IMV program, we arranged 16 fully-funded visits and supported four partially-funded visits involving 77 media representatives from 26 countries. Visits included a program for Mexico, Argentina and Peru focused on Australia's enhanced relationship with Latin America; a program for Indonesia on the observance of Islam in Australia; and a program for Indonesia, Malaysia, the Philippines, Vietnam and Thailand on regional interfaith dialogue.

The IMV program for India supported our broader country strategy through five programs on bilateral relations, multicultural Australia, science and technology, culture, the 2010 Commonwealth Games and resources and energy.

We provided two internships with the Australian Broadcasting Corporation for Papua New Guinea and Vanuatu through the *Douglas Gabb Australia Pacific Journalist Internship*. An Indonesian journalist and an Australian journalist participated in the annual *Elizabeth O'Neill Journalism Award*. The IMV program also arranged an internship with Australia Network through the *John Doherty Asia Pacific Journalism Internship* for an Indian journalist.

International cultural visits

The International Cultural Visits (ICV) program provides an opportunity for cultural leaders to visit Australia and increase their knowledge of the diversity of Australian culture, with a view to exporting Australian arts. The ICV has underpinned many collaborative international relationships, including the partnership between the National Museum of Australia and the National Art Museum of China for the presentation of *Aboriginal Art from Australia's Deserts* in Beijing.

The ICV program supported eight visits to Australia by significant cultural figures, including Mr Ismail Mahomed, Director of the National Arts Festival (South Africa), who presented Sydney-based company Urban Theatre Project's play *The Football Diaries* at the 2010 festival as a result of his visit. Another visitor, Ms Prathibha Prahlad, Executive Director of the Delhi International Arts Festival, will present Australian arts projects at the next festival.

Cultural diplomacy

We pursued an active cultural diplomacy program designed to shape international views of Australia. Its pitch and direction were guided by the foreign and trade priorities of the Government.

Australia International Cultural Council

The Australia International Cultural Council (AICC) met in February 2010 to consider its forward program of cultural diplomacy programs in China in 2010–11, Korea in 2011 and India in 2012.

From September to December 2009 the AICC presented its first major cultural initiative in Washington DC, *Australia Presents*, which included the Indigenous art exhibition *Culture Warriors*, Sydney Theatre Company's season of *A Streetcar Named Desire* and performances by the Australian Chamber Orchestra and The Wiggles. *Australia Presents* provided an effective platform for high-level engagement with the Obama Administration during its first year. It also helped create new relationships and enhance established ones with Congress, leaders in the media, business and cultural sectors.

The AICC's most significant cultural presentation in China, *Imagine Australia*—the Year of Australian Culture in China—was launched in Beijing in June. Launch events included the major exhibition *Aboriginal Art from Australia's Deserts* at the National Art Museum of China and a gala concert at the National Centre for the Performing Arts, featuring some of Australia's leading performers. *Imagine Australia* will continue through to June 2011, celebrating people-to-people connections in an effort to deepen understanding of Australia in China.

Australia International Cultural Council grants program

The AICC grants program supported 17 cultural projects in 2009 10, including projects in Latin America, the Asia-Pacific, India, Canada and the United Kingdom and 11 projects in China to support Imagine Australia. The grants program's focus is on specific cultural relations objectives that contribute to advancing Australia's foreign and trade policy priorities and enhancing understanding of Australia overseas. One highlight was the performances by Indigenous music ensemble The Black Arm Band as part of the Aboriginal Pavilion for the 2010 Winter Olympics Cultural Program in Vancouver, Canada—delivering positive social messages from contemporary Australia to the international community.

Working with Australians overseas to promote Australia's interests

We continued to support the work of Advance Global Australian Professionals (Advance) to engage with the network of Australians and alumni of Australian universities overseas, with a particular focus on the Asian region. We worked closely with Advance on their Emerging Leaders Summit in New Delhi, in May 2010, to support the development of stronger relationships between India and Australia.

Presenting Australian visual arts and music overseas

The department continued to support the presentation of Australian visual arts and fine music in Asia under the Australian Visual Arts Touring Program and Australian Fine Music Touring Program.

Musica Viva Australia coordinated the touring of five music groups to countries in Asia including Laos, Singapore, the Philippines, Nepal, India and Brunei. A particularly

successful tour included performances and workshops by Indigenous musician, composer and vocalist William Barton, who performed his didgeridoo to audiences in Vientiane, many of whom had never previously experienced Australian Indigenous culture.

Indigenous Australian culture

Through our Aboriginal and Torres Strait Islander Program we worked to increase awareness of contemporary Indigenous Australia. Our touring Indigenous visual arts exhibition, *Balgo: Contemporary Australian Art from the Balgo Hills*, visited eight cities in the Pacific, South-East Asia and North Asia, receiving strong media and public interest. In June 2010 *Balgo* featured at the launch of the Year of Australian Culture in China: *Imagine Australia*.

The program also supported the international release of Indigenous film *Bran Nue Dae* with screenings in London, Rome and New York, where it was shown before the United Nations Permanent Forum on Indigenous Peoples. We also celebrated Reconciliation Week (27 May–3 June) with a seminar series *Indigenous Australia—Closing the Gap*, exploring developments in the reconciliation movement since the National Apology in 2008 and the importance of repatriating Indigenous remains.

We supported events celebrating NAIDOC Week, both in Australia and overseas.

Australian Sports Outreach Program

We supported the Australian Sports Outreach Program (ASOP), jointly managed with the Australian Sports Commission. In 2009–10, the program focused on community development projects to improve health outcomes, social inclusion and promote active lifestyles through sport.

Fostering people-to-people links

The International Relations Grant Program (IRGP) is the largest grants program the department administers. Nine foundations, councils and institutes (FCIs) manage the majority of the grant programs funded under the IRGP. We provide secretariats for, and work closely with, the FCIs to promote people-to-people links and positive images of Australia in support of the Government's foreign and trade policy goals.

Council for Australian-Arab Relations

The Council for Australian–Arab Relations (CAAR) continued to promote mutual understanding and people-to-people links between Australia and the countries of the Arab region. Following the appointment of four new external members (and one new *ex officio* member) in December 2009, CAAR approved 14 applications for grants to support activities in the areas of health, education, the arts, business promotion, agriculture, scientific research, media visits and cultural exchange. It also continued to support the development of a multimedia teachers' resource kit about the Arab world for use in Australian secondary schools as its major non-grant activity in 2009–10.

Australia-China Council

The Australia–China Council (ACC) aims to foster institutional and people-to-people links between Australia and China. The 2008–11 Strategic Plan priority areas are education and science, economics and trade, and society and culture.

The Australian Studies in China program, the ACC's flagship, continued to encourage greater understanding of Australian culture and society in China through support for a network of Australian Studies Centres located within Chinese universities. Of a further 44 projects supported across the three priority areas, highlights included: the Sydney Symphony's first-ever tour to China, a series of high-level briefings on Australia's financial services sector in Beijing and Shanghai, and an exchange between Australian and Chinese science researchers to develop joint research projects.

Australia France Foundation

The Australia France Foundation (AFF) was created in 1989 as the major element of Australia's official contribution to the celebration of the bicentenary of the French Revolution. The AFF's mission is to strengthen France–Australia relations and mutual understanding by building long-term relationships between institutions and people across a range of fields.

Highlights in 2009–10 included: support for the inaugural 1.5-track Australia–France strategic dialogue; a major exhibition of Australian Indigenous art and culture in the Gorges du Verdon Museum; Australian participation in the biennale of contemporary non-European photography organised by the Quai Branly Museum, and ongoing provision of the Sadlier-Stokes scholarship for students from the north of France awarded on Anzac Day this year in Villers-Bretonneux by Mr Smith.

Australia-India Council

The Australia–India Council (AIC) continued to build institutional and people-to-people links between Australia and India, and was closely involved in a number of whole-of-government initiatives to address the damage to Australia's image in India following attacks on Indian students.

A major new initiative was the establishment of the AIC Young Media Fellowships, which gives promising Indian journalists an opportunity to visit Australia to undertake extended research. This program supports the goal of establishing deeper Australian links with the burgeoning Indian media.

The AIC supported a visit to India by leading Australian economist, Professor Ian Harper, and an Authors Tour of India featuring award-winning Australian authors for children and young adults, Ms Alison Lester and Mr Michael Panckridge. The AIC also supported visits to Australia by leading Indian aerospace scientist, Professor Roddam Narasimha, Secretary of the Indira Gandhi Trust, Mr Suman Dubey, and India's leading commentator on foreign affairs, Mr Siddharth Varadarajan, who delivered the 2010 Australia–India Strategic Lecture with the Lowy Institute.

Australia-Indonesia Institute

The Australia–Indonesia Institute (AII) continued to support a range of activities in its six core program areas. It provided a total of 46 public grants for arts and culture, education, interfaith, civil society, and media and Australian studies, including for the Australia Indonesia Youth Exchange Program and the Muslim Exchange Program. The AII also managed a visit to Australia by six senior Indonesian editors.

Education was the All's largest program in 2009–10. The BRIDGE (Building Relationships through Intercultural Dialogue and Growing Engagement) project, with significant supplementary funding from the Myer Foundation and AusAID, supported school-to-school partnerships that link primary and secondary school students in both countries. Ninety-three schools and 184 teachers participated.

Australia-Japan Foundation

The Australia–Japan Foundation (AJF) seeks to advance Australia's engagement with Japan by supporting cultural, academic, business and community exchange and facilitating informed discussion on key bilateral foreign and trade policy issues. In 2009–10, it provided support for more than 40 projects across a diverse range of sectors reflecting the breadth of the bilateral relationship.

The AJF promoted Australian excellence in the arts through the Australian Chamber Orchestra's Winter Music Festival in Niseko, the inaugural Australia House artist-in-resident program in Echigo-Tsumari, and the Australia Jazz Nights at the Tokyo Jazz Festival. The AJF also continued to support higher education programs in Japan, and it enhanced media advocacy and public information about Australia–Japan relations through a number of published reports and media visits. Community grants were awarded to help strengthen individual and institutional links through exchanges in judo, girls' softball, surf-lifesaving, jewellery-making, youth choirs and university debating. Professional networks were expanded, particularly in health services, environmental education and urban planning.

Australia-Korea Foundation

The Australia–Korea Foundation (AKF) supports activities aimed at building stronger networks between Korea and Australia. In 2009–10, the AKF delivered more than 30 projects and six flagship programs. 'Green Growth' encompassing the broad areas of renewable energy, sustainability and climate change, was a major theme throughout the year. Other activities included knowledge exchange workshops, bilateral young leaders and professional exchanges and institutional and research links projects. Major events co-funded by AKF during the year included the Korea–Australia–New Zealand (KANZ) Broadband Summit hosted by New Zealand in November 2009 and a 1.5-track Australia–Korea Dialogue held in Seoul in May 2010.

Council on Australia Latin America Relations

The Council on Australia Latin America Relations (COALAR) continued to enhance Australia's relations with Latin America in the areas of business, education, sustainability, tourism and cultural promotion. It worked closely with Austrade and the Australia Latin

America Business Council to raise awareness of the potential of Latin American markets for Australian business and to enhance the profile of Australian businesses in the region.

In 2009, COALAR approved 19 projects and supported activities to mark the bicentenary of independence of five regional countries (Argentina, Chile, Colombia Mexico and Venezuela). COALAR supported the inaugural Australia–Latin America Leadership Program and Australia–Latin America Business Awards, building links between future leaders and professional networks.

We provided support to Mr Smith on appointments to the Board, with the departure of a number of long-standing members who had been with COALAR since its inception in 2001.

COALAR's Education Action Group and Tourism Action Group worked in close collaboration with stakeholders from government, business and academia contributing to the Council's work on the development of people-to-people links.

Australia-Malaysia Institute

The Australia–Malaysia Institute (AMI) consolidated and built on a foundation of successful activities and programs. The AMI continued to administer the Australia–Malaysia Sister School Program, announced by Mr Rudd in July 2008. The Sister School Program has now successfully linked 26 secondary schools in Malaysia and Victoria. The Institute fostered sports collaboration between Australia and Malaysia, including through funding elite coaching scholarships in cycling, swimming and hockey. A total of 30 public grants were provided by the AMI in public policy, health, education and science, media and culture and sports.

The AMI Advisory Board completed a visit to Malaysia which helped lift the Institute's profile, including among senior Malaysian ministers and media leaders.


Australia-Thailand Institute

The Australia–Thailand Institute (ATI) complemented Australia's diplomatic objectives in Thailand by broadening and deepening people-to-people and institutional links between our two countries. The Institute focused on developing next-generation leaders in public policy, industry and the media, including through visit programs for emerging Australian journalists and Thai Green Technology industry leaders. A Next Generation Community Leaders Visit (also known as the Interfaith Visit) saw six emerging community leaders from different backgrounds, religions and regions of Thailand come to Australia to observe practical Australian multicultural and harmonisation strategies at work in local communities.

A total of 32 grants were provided by the ATI in the areas of public policy, business, education, culture and the arts and community programs. A program part-funded by the ATI adapted 'Swim and Survive Australia' curriculums to suit Thailand's needs and also provided two portable pools. Another program enhanced wheelchair availability in Thailand.

Australia Awards

The establishment of the Australia Awards was announced by the Government in November 2009. The initiative aims to maximise the benefit to Australia of our extensive scholarship programs and to support enduring ties between Australia and our neighbours. The Australia Awards bring together the international scholarships managed by the Department of Education, Employment and Workplace Relations (DEEWR) and AusAID, to ensure that Australia's scholarships are consolidated, better branded and delivered to support Australia's long-term interests. A Secretariat to support the work of a proposed advisory board was established at DFAT in January 2010.



Second Secretary Mr James Yeomans and locally engaged staff member Mr Alejandro Gonzalez from the Australian Embassy in Mexico City with local community members from the indigenous village of Santa Maria Tonameca in the Mexican State of Oaxaca. The Embassy funds a Direct Aid Program (DAP) project in this village, allowing the installation of steel cisterns to store rainwater, which provides the only source of water storage to members of this community.

Direct Aid Program

The Direct Aid Program (DAP) is a flexible, small grants program funded by AusAID and delivered by DFAT at 54 overseas posts. It covers projects in over 80 developing countries. DAP focuses on small-scale projects with direct local benefits that might otherwise be overlooked by bigger aid programs.

DAP aims to advance Australia's national interests by helping developing countries achieve sustainable development and creating public diplomacy benefits for Australia. Typical DAP projects address community health, gender equality, rural development, environmental issues and youth and education. A clean water project in Bali and an African Youth

Leadership Forum in Johannesburg were examples of projects supported by DAP funds in 2009–10.

The DAP budget for 2009–10 was \$7.5 million, up from \$4.5 million in 2008–09. This increase reflected the Government's objective of raising ODA to 0.5 per cent of Gross National Income (GNI) by 2015–16.

The bulk of the budget increase was allocated to posts in emerging priority regions, including Africa and Latin America.

Regional television service: Australia Network

The Government contracts the Australian Broadcasting Corporation to operate Australia Network to provide an independent Australian regional television service offering quality, contemporary programming across the Asia-Pacific. Australia Network broadcasts independent news and current affairs, as well as English-language learning programs, drama, children's entertainment and sport.

Australia Network is available in 22 million homes across 44 countries, through 648 rebroadcast partners. Its audience is developing particularly rapidly in India.

Our overseas posts worked closely with Australia Network to facilitate contacts at senior levels to secure re-broadcasting opportunities.

Australian pavilion at the Shanghai World Expo 2010

The department led Australia's participation at the Shanghai World Expo, joining 192 other countries and 50 international organisations represented there. The Expo opened on 1 May 2010 for six months. We expect to receive over seven million visitors to our pavilion.

Coordinated by the department's Shanghai World Expo unit, the Australian pavilion was the first international pavilion to complete building and installation of exhibits on 31 March 2010. It was awarded the prestigious Civilised Site Award by Expo authorities for the high standards of safety, organisation and management. The Minister for Foreign Affairs, Mr Smith, formally opened the pavilion on 18 May 2010.

The pavilion's business program, developed in cooperation with pavilion sponsors, state and territory partners, Austrade, other Commonwealth agencies, AustCham Shanghai, the Australia–China Business Council and the Australia–China Council, provides a platform to strengthen and diversify Australia's already strong relationship with China. Designed to promote Australia's creativity, innovation and commercial capabilities, the pavilion is hosting over 200 targeted business events covering a full range of industry sectors. Ranging in scope from the international launch of Brand Australia, to agribusiness seminars, biotechnology roundtables and wine tastings, these well-subscribed events demonstrate Australia's credentials as an economically advanced, technologically sophisticated, diverse, welcoming partner for trade, investment and cooperation.



Staff of the Australian pavilion on 1 May 2010, the official opening day of the Shanghai World Expo.

Our cultural program, developed in collaboration with the Australia International Cultural Council, Australia–China Council and Australia Council for the Arts, presents up-and-coming export-ready talent to audiences at Expo and showcases the diversity of our contemporary cultural capabilities.

Our communications and public relations program, targeting print, electronic and new media, successfully projected positive images of Australia to a broad audience in China and internationally.

Australia's national day celebrations on 8 June at Expo, attended by the Governor-General, Ms Quentin Bryce, fostered deeper appreciation of Australia's cultural achievements, and trade and investment links between Australia and China.

Freedom of Information

The department finalised 98 applications (see Table 7), eight more than during the last financial year. As in previous reporting periods, requests often involved a substantial volume of information and/or covered complex and sensitive topics. Where access decisions were made outside the statutory deadline, this was often due to the volume or sensitive nature of the documents requested. We managed our FOI caseload proactively, liaising closely with applicants on the content and processing of all requests.

Six requests for internal review of access decisions were received and decisions were made on all the requests. One appeal to the Administrative Appeals Tribunal (AAT) against an access decision was lodged in 2009–10. One request was made to the Ombudsman.

There was one application received under section 48 of the FOI Act for amendment of records.

The department met fully its obligations under sections 8 and 9 of the FOI Act, including the provision of statistical reports to the Department of the Prime Minister and Cabinet. Our statement in accordance with section 8 of the FOI Act is at Appendix 5.

TABLE 7. REQUESTS PROCESSED UNDER THE FREEDOM OF INFORMATION ACT 1982

	2009–10	2008-09	2007-08
Requests for information			
Access granted in full	13	7	14
Access granted in part	52	39	39
Access refused	11	12	6
Requests transferred or withdrawn	22	32	19
Total	98	90	78
Requests subject to review or legal appeal			
Requests for internal review (s.54)	6	5	4
Appeals lodged with the AAT (s.55)	1	3	2
Ombudsman	1	0	2

Historical publications and information

The department continued to research and publish in the field of Australian foreign and trade policy. Our publications remained a valuable resource for scholars and members of the public interested in the historical context of Australian foreign and trade policy. They also provided a valuable means of explaining the nature of the department's work.

In August 2009, the then Secretary, Mr Michael L'Estrange, launched the biography, *Trusty and Well Beloved: A Life of Keith Officer, Australia's First Diplomat*, written by departmental officer Mr Alan Fewster. The biography provides insights on the formative years of Australian diplomacy including the foundations of our most important bilateral relationships.

In February 2010, to commemorate the centenary of Australian diplomatic relations with the United Kingdom, the Minister for Foreign Affairs launched *The High Commissioners: Australia's Representatives in the United Kingdom, 1910–2010.* The book was edited by Professor Carl Bridge and Dr Frank Bongiorno from the Menzies Centre, King's College and David Lee from the department's Historical Publications and Information Section. The launch at Australia House, London was attended by Queen Elizabeth II, Prince Philip and the then UK Foreign Secretary, Mr David Miliband.

In November 2009, the department and the National Archives of Australia (NAA) jointly hosted the fourth R G Neale lecture. This lecture series focuses on foreign policy issues, utilising thirty-year-old Commonwealth records released each year by the NAA. Emeritus Professor Donald Denoon from the Australian National University delivered the lecture on 'Australia, Papua New Guinea and the Torres Strait Treaty'.

Archival examination

Under section 40 of the *Archives Act 1983*, our archival records that are more than 30 years old are available to public researchers on application to the NAA. Prior to release to the public, the NAA refers records to the department for expert assessment regarding possible exemption in light of sensitivities relating to intelligence, security or international relations of the Commonwealth of Australia. We are also responsible for approving applications for Special and Official access to Commonwealth records under section 56(2) of the *Archives Act 1983*.

Table 8 outlines requests we received for review under the *Archives Act 1983*. These included files or documents relating to:

- ANZUS (Security Treaty between Australia, New Zealand and the United States of America)—Council of Ministers (1963–1964)
- Joint Intelligence Organisation—Organisation and Responsibilities (1971–1980)
- The political situation in China (1968–1976)
- Malaysia—Political Parties—The Malayan Chinese Association (1970–1972)
- United States Weekly Reports on Vietnam (1973)
- Singaporean Defence Forces (1965–1966)
- Pakistan—Nuclear Policy (1977–1979)
- India's relations with Pakistan (1971–1973)
- India—Nuclear Weapons Testing (1973–1980)
- Australian relations with Solomon Islands—Political (1978–1980)
- Australian policy towards Indo-China: Refugees (1977)

We also cleared records for the 2009 R G Neale Lecture on the Torres Strait Treaty and for the University of Tasmania's research on Australia and the OECD; as well as 1980 Cabinet Records due for public release in January 2011 under the 30-year rule.

TABLE 8. REQUESTS ASSESSED UNDER THE ARCHIVES ACT 1983

	2009–10	2008-09	2007-08
Requests received	543	913	499
Total requests assessed	456	462	445
Requests completed	456	462	441
Number of folios assessed	82 413	69 118	84 080
Open access	214	287	132
Wholly or partly exempt	242	175	309
Subject to review	2	2	5
Subject to appeal	4	0	2

Of the 543 requests received, 242 files or documents were the subject of a recommendation for at least one exemption on national security or international relations grounds and 214 were released in full. We referred for clearance 121 files or documents to other agencies (the Australian Secret Intelligence Service, Australian Security Intelligence Organisation, Australian Federal Police and the Department of Defence) and 61 requests to foreign governments (the United Kingdom, United States, New Zealand and Canada). We processed five requests from foreign governments (the United States, United Kingdom and New Zealand) and 67 requests from other agencies (the Department of Defence, Australian Security Intelligence Organisation, the Department of the Prime Minister and Cabinet and the Office of National Assessments).

Recordkeeping

The department has continued to promote and improve its records management programs through ongoing implementation of the Strategic Plan for DFAT Records Management 2008–11. The plan provides a proactive approach to department-wide training in recordkeeping best practice and targeted outreach programs to overseas posts.

Following the successful pilot of the new Electronic Document and Records Management System (EDRMS) during 2009, the department commenced full rollout of the system in January 2010. The system is being rolled out through a phased two-year program to over 4500 users in Canberra, overseas posts and state and territory offices.

The EDRMS provides the department with an effective and efficient records management system which will significantly increase our ability to manage our electronic records in compliance with legislative recordkeeping obligations. The system is also introducing significant long-term efficiencies to departmental work processes.

We completed 15 records management projects, including 13 sentencing and disposal projects; six in Canberra divisions, six at overseas posts and one in a state office. Other projects focused on enhancing records management systems in line with action items in the Strategic Plan. We also provided specialist recordkeeping registry services requested by divisions. We transferred over 290 linear meters of 'Retain as National Archives' files to the National Archives of Australia following its creation of additional storage space for such records.

Outlook

We expect the media will retain a close interest in major foreign and trade policy developments and high-profile consular cases. Providing accurate information to media representatives will remain a priority for the department.

We will continue to deliver key messages to the Australian community on the benefits of trade and investment, as well as providing specific statistics to the public about our trading partners. We will continue to accord priority to the production and dissemination of information and advocacy material to the media, stakeholders and the public on issues such as WTO and FTA negotiations.

We will support major public diplomacy initiatives, including the ongoing India Strategy and AICC cultural promotions in China and the Republic of Korea in the coming year. We will refocus the International Media Visits program to a smaller number of more targeted visits. The Aboriginal and Torres Strait Islander Program will work on a new touring exhibition featuring urban Indigenous art to be launched in July 2011.

In advance of the Australia Network contract expiring in August 2011, we will provide advice to the Minister on succession planning.

In the lead-up to a decision by the FIFA Executive in December 2010, we will continue to work with FFA in support of Australia's bid to host the 2022 FIFA World Cup.

We will introduce a new web content management system and review website content and architecture. We will launch a series of web-based short videos based on themes from our flagship publication, *Australia in brief* and assess the outcomes of the review of public diplomacy materials.

We will continue to provide public diplomacy support for Australia's UN Security Council candidacy, including by preparing materials clearly outlining Australia's credentials.

We will continue to provide a high-quality experience for visitors to the Australian pavilion at the Shanghai World Expo, until the Expo's conclusion at the end of October. We will take advantage of the presence in Shanghai of Australian business, academic and other leaders to enhance understanding of Australia.

In 2010–11, in preparation for the entry into force from November 2010 of the Government's major reforms to the FOI and Archives Acts (through the *Freedom of Information Amendment (Reform) Act 2010*), the department will continue preparing changes to its processes to ensure the reforms are fully implemented.

In particular we will prepare new guidance, in light of the reforms to the exemption regime under the FOI Act, for departmental decision makers on FOI requests. We are also preparing for the new framework of proactive publication of information by agencies through the Information Publication Scheme for the department, which will be prepared by the deadline of May 2011, as required by the reforms to the FOI Act.

We will continue reviewing our procedures for the examination of archival records, with a view to continuing to fulfil our legislative obligations following amendments to the *Archives Act 1983* that will bring forward the open access period for most Commonwealth records from 30 to 20 years, to be phased-in from January 2011.

We will continue to publish books of historical interest and significance, including a documentary history of Australia and the United Kingdom, 1960–75, to be published in September 2010. We will take forward work on a history of Australia's involvement in the United Nations, due for publication in late 2011.

Implementation of the Strategic Plan for DFAT Records Management 2008–11 and ongoing improvement to records management practice across the department will be continuing priorities, laying the basis for effective uptake and operation of the EDRMS. We will continue the rollout of the EDRMS across the department, aiming to deliver the system to 75 per cent of users by June 2011. We will continue planning for the long-term management of the system after the rollout.

PROGRAM 1.2: PAYMENTS TO INTERNATIONAL ORGANISATIONS (ADMINISTERED ITEM)

Program 1.2 Objective

• To advance Australia's foreign, trade and security interests by administering the payments of Australian Government contributions to international organisations.

Program 1.2 Deliverable

Payments of Australian Government contributions to international organisations.

Program 1.2 Key performance indicator

 The department's delivery of payments to international organisations is correct, appropriate, on time and within budget.

The department made payments totalling \$259.9 million, consisting of \$97.4 million to 29 international organisations and international treaty secretariats, including the United Nations, and \$162.5 million to 15 United Nations peacekeeping operations (see appendix 11). We made these payments in full and on time.

PROGRAM 1.3: PUBLIC INFORMATION SERVICES AND PUBLIC DIPLOMACY (ADMINISTERED ITEMS)

Program 1.3 Objective

• To advance the national interest through the department's public diplomacy, cultural and media activities, which will project a positive and contemporary image of Australia and promote a clear understanding of Government policy and programs.

Program 1.3 Deliverables

- Effective management of the contract with the Australian Broadcasting Corporation (ABC) to deliver an Asia-Pacific television service which provides a credible and reliable voice in the region, and presents images and perceptions of Australia in an independent and impartial manner.
- Grants in support of the Government's foreign and trade policy goals, including through bilateral foundations, councils and institutes, which help promote people-to-people links and a contemporary and positive image of Australia.
- Management of Australia's participation in Shanghai World Expo 2010, including
 delivery of an Australian pavilion and comprehensive business, culture and
 communications programs, all of which will highlight Australia's business expertise,
 innovation, creativity, culture and values to the Chinese market and a wider
 global audience.

Program 1.3 Key performance indicators

- The department's delivery of public diplomacy, cultural and media programs is efficient and effective, including in:
 - promoting an image of Australia that is accurate and up-to-date
 - fostering an understanding of Australian foreign and trade policies
 - strengthening people-to-people links and trade and economic ties.

The department continued to manage the \$92.4 million contract with the Australian Broadcasting Corporation (ABC) to deliver the Australia Network Asia-Pacific television service.

The department administered grants in 2009–10 totalling \$8 460 000. Grants were administered in accordance with the Commonwealth Grant Guidelines. See Appendix 11 for further details of the grants programs administered by the department. Information on department-administered grants is also available online (see: www.dfat.gov.au/dept/grants).

The Australian pavilion at the Shanghai World Expo was delivered on time and on budget. Its balance of an exhibition based experience for visitors, with a targeted program of over 200 business events, and a diverse engaging program showcasing the depth and quality of Australian creative capabilities, drew larger than expected interest and enthusiasm from our Chinese audiences. We welcomed around 6 000 more people per day than

the 40 000 originally foreseen. Our active communication program, which resulted in over 5500 positive media reports, helped project our core messages of Australian innovation, creativity and values beyond the Expo precinct to a broader Chinese and international audience.

PROGRAM 1.4: OTHER ADMINISTERED ITEMS

Program 1.4 Objective

• To advance the national interest by administering on behalf of the Commonwealth a range of programs, activities and services that promote Australia's international political, security, economic and multilateral policy agenda.

Program 1.4 Deliverables

- Administration of the Export Finance and Insurance Corporation (EFIC) National Interest Account (under the *Commonwealth Authorities and Companies Act* 1997).
- · Services to diplomatic and consular representatives in Australia.
- Preparations for the hosting of the 35th Antarctic Treaty Consultative Meeting in 2012.
- Management of cases of compensation for detriment caused by defective administration.

Program 1.4 Key performance indicator

 The department's management of administered programs, activities and services on behalf of the Commonwealth is efficient, effective, timely and accountable.

The department managed, in accordance with the national interest provisions of the *Export Finance and Insurance Corporation Act 1991*, whole-of-government coordination of National Interest Account (NIA) transactions. This involves assessing the risks and benefits of proposed transactions in consultation with other departments and EFIC. In 2009–10, the value of exports to be supported on the NIA increased compared with the previous year, due to the scale of the PNG LNG facility signed during the year. We also oversaw EFIC's NIA reporting under the *Commonwealth Authorities and Companies Act 1997*. The department managed efficiently, in liaison with the Department of Finance and Deregulation, national interest payments and receipts involving EFIC and the Commonwealth. More information on this is available in EFIC's annual report.

We continued to provide high quality and timely services to members of the diplomatic and consular corps, placing a strong emphasis on security. We received positive feedback from the corps on the efficient delivery of services in relation to credentials ceremonies, diplomatic estate issues, support for dependant employment and privileges and immunities issues.

The department began preparations for hosting the 35th Antarctic Treaty Consultative Meeting in Hobart in 2012. This represents a timely start given the scale of the meeting, which is expected to be attended by more than 300 delegates from 48 treaty parties. Detailed project planning has enabled us to use resources efficiently and accountably over the life of the project. We identified a venue which will allow us to realise this opportunity to showcase Australia's Antarctic credentials. We also commenced detailed discussions with the Tasmanian Government on how it can support this major event.

Thirty-two cases were lodged under the compensation scheme for detriment caused by defective administration. Twenty-one were resolved during the year (including six from

previous financial years), resulting in 11 payments made from administered funds (two additional payments were processed in the subsequent financial year). In six cases, compensation under the scheme was found not to be warranted (including one from a previous year). Nineteen cases (including two from the previous years) remained in progress at the end of the financial year.

OUTCOME 2

The protection and welfare of Australians abroad and access to secure international travel documentation through timely and responsive travel advice and consular and passport services in Australia and overseas

Program 2.1: Consular services (departmental)

Program support:

Program management (consular)

Program 2.2: Passport services (departmental)

Program support:

Program management (APO)

Program 2.3: Consular services (administered)

Administered item:

Consular services (TELs and CES)

Program 2.4: Passport services (administered)

Administered item:

Special Appropriation FMA Act, 1997 s28 (A)1

OUTCOME PERFORMANCE INFORMATION

Outcome 2 strategy

The department is committed to supporting Australians overseas through a highly effective consular service, accurate and timely travel advice, practical contingency planning and rapid crisis response. With the additional resourcing for Travellers Emergency Loans and Consular Emergency Services provided through the Budget, the department can continue to provide a timely response to Australians in need of financial assistance overseas.

The department will continue to give priority to managing the growing demands of consular casework. It will focus on further educating Australians about the importance of making informed travel choices and having realistic expectations of the consular services the department can provide.

The department has adopted more accurate passport forecasting models to enhance its operational planning to meet growing passport demand and maintain short turnaround times. Work is continuing to further enhance the department's passport fraud detection, investigation and prevention measures. Passport security remains a focus and progress will be made in 2009–10 on the release of the next passport series.

PROGRAM 2.1: CONSULAR SERVICES (DEPARTMENTAL)

Program 2.1 Objective

 To protect the welfare of Australians abroad by supporting and assisting Australian travellers and Australians overseas through high-quality consular services, including timely travel advice, practical contingency planning and rapid crisis response.

Program 2.1 Deliverables

- High-quality consular services to an increasing number of Australian travellers and Australian citizens living overseas, including notarial services and assistance with welfare issues, whereabouts inquiries, arrest or detention matters, deaths and medical emergencies.
- High-quality travel advisory services, including issuing up-to-date travel information on travel destinations, promotion of this information through the smartraveller campaign using various media and travel-oriented networks, and management of an online travel registration service.
- Effective consular contingency planning for major events or high-risk scenarios, including through regular reviews of procedures and available resources, training of staff, and coordination with other government agencies and foreign governments.
- Coordination of whole-of-government responses to large-scale crises involving conflict, civil unrest, natural disasters or tragic accidents.

Program 2.1 Key performance indicators

- The department's delivery of consular services is effective, efficient, timely and responsive, and within the scope of Australian Government responsibility.
- The department's travel advisory services are up-to-date, accurate, responsive and
 effective in reaching a broad audience and encouraging a greater awareness of
 potential risks and the extent of Australian Government assistance, and public use of
 the online registration service and smartraveller website continues to grow.
- Consular contingency planning accurately anticipates high-risk events and scenarios, the necessary resources for response are readily available, the procedures and networks remain valid and viable, and plans are tested and reviewed regularly to satisfaction.
- Coordination of whole-of-government responses to large-scale crises is targeted, timely, consultative, resourceful and effective in maintaining the welfare of the maximum possible number of Australians involved.

Program 2.1. Consular services (departmental)

Overview

The numbers of Australians travelling overseas increased again in 2009–10 and we provided consular assistance to the many who sought our help. We maintained a comprehensive system of travel advisories to help Australians make informed decisions about their security, safety and well-being, particularly in high-risk destinations. We used our *smartraveller* public information campaign to help Australians prepare for their travel and promote safe travel messages such as the importance of subscribing to our travel advice, registering travel plans online and taking out travel insurance.

Our casework in dangerous and remote areas continued to grow as more Australians travelled to these locations. The increasing popularity of adventure tourism also had an impact on our consular caseload, as did the numbers of Australians travelling overseas to attend major events, including sporting events. Contingency planning was a key part of our work in 2009–10, both for general consular preparedness and in relation to specific major events, such as the 2010 FIFA World Cup in South Africa and Anzac Day commemorations in Turkey and France.

We refined our crisis management capacity while responding to a number of major incidents overseas, including several in which Australians were killed. We also undertook further work on our technical and communications support for consular work both in Canberra and overseas and reviewed our network of Regional Consular Officers. Both measures were part of our work to enhance our ability to respond quickly to consular incidents, particularly in remote locations or where our consular representation is less concentrated.

Consular services

At 30 June 2010, Australians had access to consular services in 174 locations around the world through:

- 85 diplomatic and consular missions, one representative office and 48 consulates headed by honorary consuls managed by the department
- 16 consular missions and three consulates headed by honorary consuls managed by Austrade
- the Australian Commerce and Industry Office in Taipei
- 20 Canadian diplomatic missions under Australia's Consular Sharing Agreement with Canada.

Australians also had access to notarial services through the department's state and territory offices in Adelaide, Brisbane, Darwin, Hobart and Perth, and through our passport offices in Sydney, Melbourne and Canberra.

Australians had access to advice on safety and security conditions in other countries through the *smartraveller* website. The site's subscription service enabled Australians to receive emails each time a travel advisory was updated.

Our 24-hour Consular Emergency Centre (CEC) and consular duty officers on call in Canberra complemented Australia's extensive overseas consular network. The CEC provided a direct and permanently-staffed point of contact for Australians overseas in need of emergency consular assistance. It received more than 44 000 telephone calls in 2009–10, up from 37 000 the previous year.

Our network of Regional Consular Officers bolstered our ability to respond quickly and effectively to consular incidents in areas where our consular presence is less concentrated. We reviewed the network in 2009–10 and retained Regional Consular Officers in Mexico City, Abu Dhabi and Pretoria, while relocating one from Santiago to London to enhance our coverage across Europe and the Middle East.

We continued our close practical cooperation with Canada, New Zealand, the United Kingdom and the United States to enhance delivery of consular services, including in areas where we have no resident consular representation.



Staff working in the Crisis Centre during the coordination of the Australian Government's responses to the Pacific tsunami and the Sumatra earthquake. Both natural disasters occurred within 24 hours of each other in late September 2009.

Assisting Australians overseas

In 2009–10, consular staff provided 186 235 consular services compared with 194 523 in 2008–09, a decrease of 4.45 per cent. There was also a slight decrease (0.86 per cent) in demand for notarial services from 166 662 in 2008–09 to 165 240. These reflect the magnitude of major overseas incidents in the previous year, particularly the volume of whereabouts inquiries following airport closures and a nightclub fire in Thailand.

More broadly, we saw growing public expectations of the range and quality of the consular services the department should provide. We sought to manage expectations through consistent public messages, including that Australians need to abide by local laws overseas and take out travel insurance appropriate to their travel plans.

The media continued to give wide coverage to consular cases. To respond to the high level of interest, we issued 760 sets of media talking points on consular matters in 2009–10, down from 911 in 2008–09. The decrease was a result of efforts to streamline production of talking points.

Our consular caseload continued to be diverse, complex and challenging (see Table 9 on page 162). This reflected Australians' propensity to travel widely, often to geographically remote or politically unstable locations where the department is not represented, and to engage in a broad range of activities including adventure tourism.

We coordinated the whole-of-government response to the crash of an Airlines PNG aircraft near Kokoda on 11 August 2009 in which nine Australians were killed. We arranged for an Australian Federal Police team to travel to the crash site, recover the bodies and undertake Disaster Victim Identification processing. We then secured the assistance of the Department of Defence to repatriate the bodies to Brisbane, Melbourne and Perth, in accordance with the wishes of the victims' families, using an Australian Defence Force aircraft.

We led a whole-of-government response to the kidnapping of an Australian in Somalia. We deployed our Regional Consular Officer based in Pretoria, along with consular staff from Canberra and elsewhere, to Nairobi a number of times over a fifteen-month period to coordinate and cooperate with local authorities and other stakeholders until the victim's release.

Our consular staff provided assistance and support to 1410 Australians arrested or imprisoned overseas. We ensured arrested Australians had access to legal assistance. Our consular staff attended their trials to ensure they did not suffer discrimination by local police or courts.

Consular staff also made regular visits to Australians in custody awaiting trial, or serving sentences, to ensure they were treated properly and had access to adequate food and medical care. We kept their families closely updated on their welfare.

We made extensive efforts to ensure a fair trial in China for Mr Stern Hu, a Rio Tinto, Australia executive, on charges of accepting bribes and violating commercial secrets. We made repeated representations through diplomatic channels to the Chinese authorities seeking access for our consular staff to the whole trial, including the closed parts dealing with commercial secrets.

We continued to devote considerable resources to locating Australians overseas where their families held well-founded concerns for their welfare. In 2009–10, consular staff undertook 9310 missing persons' enquiries overseas. This was significantly fewer than the previous year, which had seen an unusually high number of enquiries (17 966) as a result of events such as airport closures and a nightclub fire in Bangkok, Thailand; and terror attacks in Mumbai, India.

We continued to liaise with other countries on consular assistance and cooperation, and strengthened our ability to influence consular issues affecting Australians in those areas. In particular, we engaged with China and Vietnam in our annual senior officials talks, held in Beijing in August and Hanoi in November 2009. We negotiated and finalised a memorandum of understanding with the Government of the United Arab Emirates in

February 2010 and an Australia–Indonesia Consular Arrangement with the Government of Indonesia in March 2010. The latter will increase our ability to help Australians in trouble in Indonesia, by setting out timeframes for their arrest and detention, and establishing regular consultations on consular matters.

Responding to and preparing for consular crises

The department led whole-of-government responses to a number of incidents arising from natural disasters, political crises, tragic accidents and large international sporting events:

- Plane crash in Indian Ocean—July 2009
- Earthquake in China—July 2009
- Hotel bombings in Jakarta, Indonesia—July 2009
- Tent collapse at a music festival in Slovakia—July 2009
- Train crash in Croatia—July 2009
- Plane crash in Iran—July 2009
- Bus crash in Russia—July 2009
- Plane crash at Kokoda, Papua New Guinea—July 2009
- Plane crash in Koh Samui, Thailand—August 2009
- Ferry sinking in Tonga—August 2009
- Cruise ship attacked on the Amazon—August 2009
- Earthquake in West Java, Indonesia—September 2009
- Aircraft hijack in Mexico—September 2009
- Floods in north-west Turkey—September 2009
- Floods in the Philippines—September 2009
- Typhoon Ketsana in Vietnam—September 2009
- Earthquake and tsunami in Samoa and the South Pacific—September 2009
- Earthquake in Sumatra, Indonesia—September 2009
- Ferry sinking in India—October 2009
- Mudslides in Italy—October 2009
- Train collision in northern India—October 2009
- Explosions at Helena Bazaar, Peshawar, Pakistan—October 2009
- Explosions in Rawalpindi, Pakistan—November 2009
- Ferry collision in Guangzhou—November 2009
- Bus crash in Samoa—November 2009
- Train derailment in Russia—November 2009
- Air services disruption, Noumea, New Caledonia—December 2009
- Fire in Medan, Indonesia—December 2009
- Explosion in Perm, Russia—December 2009
- Train crash in The Hague, the Netherlands—December 2009

- Cyclone Mick in Fiji—December 2009
- Cargo vessel sinking off Lebanon—December 2009
- Ferry sinking in the Philippines—December 2009
- Plane crash in Bengun, Papua New Guinea—December 2009
- Earthquake in Haiti—January 2010
- Flooding in Machu Picchu, Peru—January 2010
- Jeep crash in Phuket, Thailand—January 2010
- Earthquake in Solomon Islands—January 2010
- Plane crash in Lebanon—January 2010
- Cyclone Oli in French Polynesia—February 2010
- Cyclone Pat in the Cook Islands—February 2010
- Bomb blast in Pune, India—February 2010
- Train crash in Belgium—February 2010
- Bus crash in Peru—February 2010
- Earthquake in Chile—March 2010
- Cyclone Tomas in Fiji—March 2010
- Bus crash in New Zealand—March 2010
- Explosions in Moscow, Russia—March 2010
- Civil unrest in Kyrgyzstan—April 2010
- Plane accident in Indonesia—April 2010
- Train accident in Italy—April 2010
- Civil unrest and protests in Bangkok, Thailand—April 2010
- Earthquake in Qinghai, China—April 2010
- Explosions in Burma during New Year Festival—April 2010
- Volcanic ash and disruptions to air travel, Europe—April 2010
- Bomb blast outside IPL cricket match, Bangalore, India—April 2010
- Plane crash in Tripoli, Libya—May 2010
- Plane crash in Afghanistan—May 2010
- Plane crash in southern India—May 2010
- Cruise ship fire off Norway—May 2010
- Train crash in India—May 2010
- Gaza Flotilla incident off Israel—May 2010
- Plane crash in Congo—June 2010
- Boat accident in Thailand—June 2010

We activated the Crisis Centre to coordinate whole-of-government responses to assist Australians affected by the bombings of two hotels in Jakarta in July 2009; an air crash near Kokoda in Papua New Guinea in August 2009; an earthquake and tsunami affecting Samoa and Tonga in September 2009; an earthquake in Sumatra, Indonesia, in September 2009; and civil unrest in Thailand in April 2010.

Consular Contingency Plans for our overseas network and countries of accreditation ensure our capacity to deliver effective and efficient responses to a range of risk scenarios. In 2009–10, together with the Department of Defence, we conducted Contingency Planning Assistance Team (CPAT) visits to several overseas posts to refine and update their contingency planning for a range of risks. CPATs visited India in preparation for the 2010 Commonwealth Games; South Africa in the lead up to the 2010 FIFA World Cup; the United Arab Emirates; Vietnam; and the Middle East (Cyprus, Lebanon, Jordan and Israel).

We drew up specific contingency plans for a number of large-scale events overseas which were attended by Australians. In doing this, we worked closely with Football Federation Australia and the Australian Olympic Committee on contingency planning for the 2010 FIFA World Cup in South Africa and the 2010 Winter Olympics in Vancouver, Canada. We engaged with the Indian authorities and the Australian Commonwealth Games Association as part of Australia's preparation for the Commonwealth Games in New Delhi in October 2010. Our work included consular planning for the large number of Australians expected to attend the games and work with India on security measures for athletes, officials and spectators. The March 2010 Hockey World Cup in New Delhi, attended by the Minister for Foreign Affairs, Mr Smith, provided a useful test of India's games preparations. In May 2010, we established a Commonwealth Games Task Force to coordinate whole-of-government preparations for the Games.

We worked with the Department of Veterans' Affairs and other agencies on contingency planning for the 2010 Anzac Day events in Gallipoli and Villers-Bretonneux.

Based on our contingency planning and risk assessments, we sent Consular Response Teams to Turkey for 2010 Anzac Day commemorations and to South Africa for the 2010 FIFA World Cup to manage the anticipated increase in requests for consular assistance.

We implemented further measures under the four-year Consular Enhancement Program announced in the 2006–07 Budget, including running new training courses on contingency planning and crisis management and response. We rolled-out new consular emergency communications equipment to support our Regional Consular Officers and Emergency Response Teams so they can establish consular operations in remote areas within short time frames and independent of local infrastructure. We now have consular emergency communications kits ready for deployment at short notice and a growing number of staff trained to use them.

Keeping Australians informed

Our travel advisories helped Australians make well-informed decisions about their travel by providing clear, current and practical information on safety and security overseas. We continued to liaise closely with the National Threat Assessment Centre (NTAC) and our consular partners (United States, United Kingdom, Canada and New Zealand) to ensure travel advice was supported by the best available threat information. We reissued 740 travel advisories in 2009–10.

We published new travel bulletins for major issues, events and incidents including the 2010 FIFA World Cup, Anzac Day in Turkey, the 2010 Commonwealth Games in New Delhi and disruptions caused to air travel in Europe by the eruption of a volcano in Iceland. Our

new *Partying Overseas* travel bulletin attracted immediate media interest. We regularly updated travel bulletins on the H1N1 virus and Avian Influenza.

The *smartraveller* website recorded 27.9 million page-views in 2009–10, an increase from 26.6 million in 2008–09. The *smartraveller* travel advice subscription service had 69 991 subscribers at 30 June 2010 (70 124 at 30 June 2009). The service enabled users to receive updated travel advisories and bulletins by email as soon as they were posted on the *smartraveller* website. Public awareness of our online registration service grew but the percentage of travellers registering was still low compared with the total number travelling. The Consular Assistance Information System project, which will deliver a new registration system, continued to experience delays due to software development issues.

The automated *smartraveller* telephone service, which received 16 292 calls in 2009–10, made travel advice available to Australians without internet access or with visual impairment.

We undertook research to evaluate the success of the second phase of the *smartraveller* campaign which concluded in 2009–10 and also to prepare for the third phase, starting in 2010–11. This research will enable us to target specific segments of the travelling population more effectively.

We refreshed many of our consular publications which provide targeted information and hints for specific segments of the travelling community (for example *Travelling Seniors*, *Travelling Women* and *Travelling Parents*), or advice on specific concerns or situations (for example *Travelling Well*, *Death Overseas*, *When Someone is Missing Overseas*, and *Sexual Assault Overseas*). We also developed an insurance card to encourage Australians to take out comprehensive travel insurance before travelling overseas. As part of our preparations for the 2010 FIFA World Cup, we developed a wallet-size consular card, containing key information and emergency contacts for Australians at the event. As in past years, we also produced consular cards for Anzac Day.

In August 2009, we produced a flyer promoting safe travel messages to young Australians travelling overseas for end-of-school celebrations. We encouraged them to register online, take out travel insurance and subscribe online for travel updates. We also promoted safe travel messages through print and electronic media in the lead up to the Christmas holiday season. A flyer targeting business travellers was well received by national and state peak industry and business organisations and disseminated to their members and posted on their websites.

We continued our close relationship with the travel industry to promote travel advice and other *smartraveller* messages, including important information on insurance and health issues. We convened two meetings of the Smartraveller Consultative Group to communicate safety and security messages to travel agents/operators, airlines and Australian travellers. We reinforced safe travel messages to travel industry contacts at events arranged by our Smartraveller Consultative Group partners. We briefed members of the Australian Society of Travel Writers on the *smartraveller* campaign, resulting in a number of articles in electronic travel bulletins. We also took part in travel expos and travel industry events to increase public and travel industry awareness of *smartraveller*, especially its safety and security messages.

As part of our ongoing outreach program, we reinforced strong anti-drug trafficking messages to a group of around 600 young Vietnamese Australians at a 'Don't do drugs' community forum in Brisbane in November.

Continuing support for the Charter for Safe Travel—membership of which grew to 2891 by 30 June 2010 from 2662 a year earlier—reflected the travel industry's continued satisfaction with the quality of our information and services to travellers. We used travel expos and other industry events to disseminate *smartraveller* safe travel messages directly to the Australian travelling public. Feedback through focus groups and other market research mechanisms was generally positive and provided a useful foundation for further refinements to outreach programs.

Media activities throughout 2009–10 continued a strong advertising presence in non-English speaking media, especially newspapers. In addition to this we actively promoted the *smartraveller* website in magazines and through digital advertising. In consultation with industry partners we developed flyers and brochures for Australian business travellers to encourage them to play a greater role in their travel preparations, particularly in relation to safety and security issues.

Personal Profile:

Tracey Wunder



One of DFAT's most experienced consular officers, Tracey Wunder was awarded the Public Service Medal for the provision of consular assistance to the victims and families of the 2002 Bali bombings. She also provided consular assistance during many other crises, including the September 11 terrorist attacks, the 2004 Indian Ocean tsunami, the 2006 Lebanon crisis, the 2007 Garuda plane crash, the Thai airport closures in 2008, and the 2010 Red Shirt protests in Bangkok.

As the First Secretary and Consul at the Australian embassy in Bangkok, Tracey oversees consular services to Australians at our busiest consular post. In 2009, our Bangkok Embassy and our Honorary Consuls in Phuket, Koh Samui and Chiang Mai assisted 143 Australians hospitalised in Thailand, 19 who suffered assault, including sexual assault, 54 who were arrested, 19 serving prison sentences and 301 seeking welfare assistance. They also supported the families of 97 Australians who died in Thailand that year.

"As a consular officer I feel privileged to do the job I do. To be able to assist Australians in what may be the most difficult times of their lives gives a real sense of pride and personal achievement. Consular work can be stressful and emotionally taxing, but being witness to the personal strength, human spirit, and mateship demonstrated by our fellow Australians in the face of real tragedy makes it all worthwhile."

2010 FIFA World Cup



The joint DFAT and Defence Contingency Planning and Assistance Team (CPAT) inspecting the Moses Mabhida Stadium in Durban, the venue for Australia's opening match against Germany on 13 June 2010. The CPAT visited South Africa in February to help refine the Australian High Commission in Pretoria's consular planning for the World Cup.

Australians were one of the largest groups of supporters in South Africa for the 2010 FIFA World Cup. Australians purchased over 43 000 tickets to World Cup matches—including the three matches in June 2010 in which the Socceroos played.

DFAT, through the high commission in Pretoria, put in place unprecedented measures to assist Australians during the tournament, including:

- two 'mobile consular embassies' providing assistance at each of the Socceroos matches and at other major locations where Australian fans congregated
- the establishment of World Cup Facebook and Twitter pages, to deliver consular information in a timely and accessible way
- the deployment of additional consular staff to assist Australians in need
- the establishment of a 24-hour consular hotline for Australians in South Africa.

Prepared over a period of nine months, the high commission's extensive consular contingency plan was underpinned by close engagement with South African authorities, Australian tour groups and Football Federation Australia in the lead up to and during the event. We also ensured effective interdepartmental cooperation on World Cup consular issues by coordinating the efforts of other Commonwealth departments and agencies, both in South Africa and Australia.

Together with our consular contingency planning, we provided Australian fans with up-to-date travel advice and *smartraveller* information to help make their World Cup experience safe. We also published a wallet-size World Cup consular card and a dedicated travel bulletin for Australian fans travelling to South Africa. Significantly, the figures for South Africa in the Smartraveller Online Register of Australians Overseas more than doubled in the weeks leading up to the tournament, indicating that DFAT's pre-World Cup outreach was successful.

Consular Service Charter

We used a range of mechanisms to obtain and monitor feedback on the consular assistance and travel advice we provided to the Australian public in accordance with our Consular Service Charter.

During 2009–10, the department received 764 letters and emails (through the consular feedback form on the *smartraveller* website). Of these 35 commented positively on services provided in specific consular cases and on our *smartraveller* services. Some correspondents sought clarification of travel advisories or provided suggestions for improving advice to the public. The remaining letters and emails sought general consular or notarial information. This feedback contributed to improvements we made to our consular services.

Outlook

The number of Australians travelling and living overseas will almost certainly continue to increase. This growth will continue to build demand for consular services, as will the increasing popularity of travel to remote and dangerous locations. The increasing number of Australians travelling to major international events, including sporting events, will test the department's capacity to provide consular services for very large concentrations of Australians overseas.

To address these challenges we will focus on providing timely and comprehensive public information for Australians travelling overseas; educating them on the limits to consular services; and strengthening our consular preparedness and response capacity.

Public information and risk mitigation

We will use the results of research we have commissioned on traveller behaviour, needs and expectations to inform the development of phase III of the *smartraveller* campaign. In our public messages, we will emphasise the importance of considered preparation, travel insurance and avoiding risky behaviour and dangerous destinations. We will promote public understanding of realistic expectations of consular services. We will continue strategically-targeted outreach activities, including to community organisations and through industry stakeholders.

Consolidating the enabling environment

We will implement the final two years of the Consular Enhancement Program, by providing specialised training courses in core consular skills as well as crisis preparedness, management and response. We will continue work on a new consular management information system to underpin our delivery of services to travelling Australians, including an improved registration system.

We will consolidate consular cooperation with other countries and will host annual consular consultations with China, Vietnam and the United Arab Emirates.

Contingency planning and preparedness

We will implement reforms to our crisis management processes and Crisis Centre staffing arrangements, to enhance our ability to respond to future crises and serious incidents overseas and to meet the increasing demands on the departmental crisis management systems. We will undertake Contingency Planning Assessment Team visits to overseas posts, to test and refine their plans to respond to incidents that affect the safety and welfare of Australians.

Personal Profile:

Betty Sutinen



Betty Sutinen (second from right), with consular officers (Tony Feeney, Robyn Barlow and Matt Skelly) at the launch of the mobile consular vans during the 2010 FIFA World Cup in South Africa.

As the Regional Consular Officer in Pretoria, Betty Sutinen is responsible for the consular workload for South Africa and its six other countries of accreditation. She also provides consular support to our high commissions in Abuja, Accra, Nairobi and Port Louis, and to our embassy in Harare. Her role in Africa is to enhance consular contacts in those countries where Australia does not have in-country representation. She also identifies and mentors honorary consuls in an increasing number of African countries.

Betty has fostered relationships with consular staff in like-minded embassies and high commissions throughout Africa. She meets with companies and African officials to discuss local emergency services that can be offered to Australians in need. She also meets with Australian companies to discuss their consular contingency planning.

Betty was heavily involved in consular contingency planning and services for the FIFA Football World Cup 2010 in South Africa. She staffed the consular mobile vans at all the Australian football matches.

"Consular work in Africa is interesting and challenging. You never know what your day will bring—whether you will be travelling to one of our missions to help in a crisis, visiting an Australian who has been arrested in another country, or dealing with a kidnapping case."

TABLE 9. CONSULAR SERVICES PROVIDED TO AUSTRALIAN TRAVELLERS

2005-06	2006-07	2007-08	2008-09	2009–10
5 000 860	5 300 830	5 878 445	6 009 033	6 938 303
819	1 093	1 260	1 480	1 467
82	67	46	32	29
811	912	994	1 038	1 143
68	5 209	51	39	29
8 457	13 025	13 598	17 966	9 3102
752	934	970	1 019	1 086
291	188	211	223	252³
6 225	12 385	8 405	5 992	7 6794
17 505	33 927	25 987	27 861	20 995
115 418	135 347	159 005	166 662	165 240
132 923	169 274	184 992	194 523	186 235
393	301	384	334	286
	5 000 860 819 82 811 68 8 457 752 291 6 225 17 505 115 418 132 923	5 000 860 5 300 830 819 1 093 82 67 811 912 68 5 209 752 934 291 188 6 225 12 385 17 505 33 927 115 418 135 347 132 923 169 274	5 000 860 5 300 830 5 878 445 819 1 093 1 260 82 67 46 811 912 994 68 5 209 51 752 934 970 291 188 211 6 225 12 385 8 405 17 505 33 927 25 987 115 418 135 347 159 005 132 923 169 274 184 992	5 000 860 5 300 830 5 878 445 6 009 033 819 1 093 1 260 1 480 82 67 46 32 811 912 994 1 038 68 5 209 51 39 8 457 13 025 13 598 17 966 752 934 970 1 019 291 188 211 223 6 225 12 385 8 405 5 992 17 505 33 927 25 987 27 861 115 418 135 347 159 005 166 662 132 923 169 274 184 992 194 523

¹ This figure draws on ABS data and includes permanent departures, long-term departures and short-term departures of Australian residents.

It includes Australian citizens (5 837 542) and other residents (1 100 761)who reside in Australia on a permanent or temporary basis.

² This figure includes inter alia whereabouts inquiries in crises in the South Pacific (1124), Chile (889) and Indonesia (549).

³ The total number of cases of Australians imprisoned during 2009–10 was 324. Two figures are provided for Australians in prison. 'Cases of Australians in prison overseas' is the total number of cases assisted throughout 2009–10. Some of these cases may have been resolved during that year. The 'number of Australians in prison at 30 June' is a 'snapshot' of the Australian overseas prisoner population on 30 June 2010.

⁴ Welfare and guidance figure includes the following sub-categories: assaults (231), theft (1115), welfare of children (167) and other welfare matters (6166).

⁵ Figure includes notarial acts performed by overseas posts, in Canberra and state and territory offices in Australia.

PROGRAM 2.2: PASSPORT SERVICES (DEPARTMENTAL)

Program 2.2 Objective

 To provide Australians access to secure international travel documentation through the delivery of high-quality passport services.

Program 2.2 Deliverables

- High-quality passport services to Australians, including processing new passport applications, registering lost or stolen passports, issuing emergency passports, and detecting passport fraud.
- Rollout of a new passport series with enhanced security features and a more durable design.
- Effective management of an increasing workload, including maintenance of security standards, promotion of web-enabled services, and adherence to the client service commitment of passport issue within ten working days.

Program 2.2 Key performance indicators

- Public and travel industry clients are satisfied with the department's efficiency
 and effectiveness in delivering passport services, with routine passports issued
 within ten working days and urgent passport issues dealt with in a timely and
 responsive manner.
- The demand for passport services is managed effectively, including in a way that maintains security, efficiency and responsiveness, and that builds on information technology capabilities and innovative solutions.

Program 2.2. Passport services (departmental)

Overview

During a year of record demand, the department worked to provide an efficient and responsive passport service for Australian citizens. To achieve this, we used our network of passport offices in nine cities around Australia, diplomatic and consular missions overseas, our call centre (Australian Passport Information Service) and 1700 Australia Post outlets.

While the number of passports issued was 16 per cent higher than in 2008–09, we maintained our ten-day internal turnaround time service level and reduced our average internal turnaround time from 5.1 days last year to 4.1 days this year.

To ensure our processes would remain responsive to ongoing growth in demand and emerging security challenges, we planned a program to introduce new systems and technology, which will be funded over six years. Funding of \$100.8 million for this program was announced in the 2010–11 Budget.

We began designing new online and interview systems to strengthen the integrity of the issuing process, to improve productivity and to provide more streamlined passport services. To enhance the security of our travel documents, we also tested and rolled-out new passport printers and continued design work on the next-generation 'P-series' passport.

Incidents of abuse of Australian passports in 2009–10 intensified the need to keep improving security. We increased the resources dedicated to tackling passport fraud, and the number of fraud cases detected and investigated grew as a result. We gave greater emphasis to high-value cases, and better intelligence capabilities opened a new stream of fraud identification.

We took part in national identity management initiatives, particularly through the National Identity Security Strategy and the Strategic Border Management Plan. We contributed to international programs to promote the security of travel documents and border security, including through the International Civil Aviation Organization (ICAO) and the Five Nations Passport Conference.

Passport services

The surge in demand for passports evident in the second half of 2008–09 continued throughout 2009–10, with the total number of passports issued increasing to a new annual record of 1 774 224. As a result, the number of valid Australian passports currently on issue rose to 10 412 587 (as at 30 June 2010), as compared with 9 950 061 (as at 30 June 2009).

By using more clearly defined risk-based assessments and decision-making, we were able to manage the substantial growth in demand without compromising the integrity of our issuing processes. The expansion of our Business Assurance Unit contributed to overall enhancements to the quality assurance of our systems and procedures.

The department responded effectively to increased workloads. In 2009–10, the average internal turnaround time for passport production was 4.1 days, well within our advertised commitment of 10 working days. This compared favourably with benchmark countries (the United States, the United Kingdom, Canada and New Zealand).

To obtain their passports within 48 hours, 191 532 applicants paid the priority processing fee. We refunded fees to 10 applicants where we did not meet the 48-hour turnaround service level.

Uptake of our online services continued to grow, with 28 per cent of all passports issued using online forms. We advanced the design of an enhanced online application process and streamlined interview arrangements. These will strengthen and automate identity confirmation practices and help us manage the growth in demand efficiently.

Following successful trials, we introduced centralised overseas passport processing arrangements, diverting some functions from our London and Washington regional production centres to the Canberra Regional Eligibility Centre. This program delivered a greater level of consistency and integrity in the passport issuing process.

We produced 1 753 197 passports in Australia and 21 027 at our production centres in London and Washington. In 2009–10, Australian diplomatic missions abroad issued 7500 emergency passports to Australians who required consular assistance.

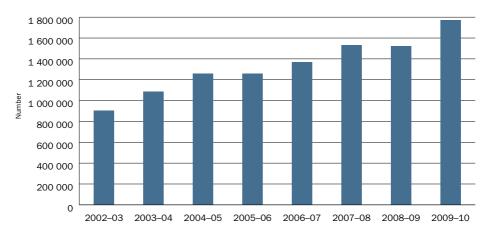
Responding to the significant increase in demand for passport services on our overseas network, we established a dedicated unit to support overseas posts with their passport operations.

To improve the integrity of the passport issuing process, we released a new e-learning system across the network. We expanded our overseas training program, providing face-to-face training twice a year for staff in all regions. We launched new training for experienced eligibility officers (who assess passport applicants' eligibility for travel documents) to further enhance the consistency of decision-making. These *Eligibility Leaders Forums* will be run throughout 2010–11 following successful pilots in 2009–10.

The number of passports reported as lost or stolen rose to 36 099 (from 34 788 in 2008–09), but remained below the levels recorded before the introduction of stringent measures in the *Australian Passport Act 2005* to manage this issue.

The number of passports reported as missing in the mail following despatch from our production centres was 115, compared with 128 in 2008–09. We worked closely with the Office of the Commonwealth Ombudsman regarding an inquiry into passports lost in the mail. While this inquiry related primarily to the operations of Australia Post and the handling of passports by holders and other parties, we welcomed and implemented two recommendations to improve our advice to the public about the secure handling of travel documents.

FIGURE 14. TRAVEL DOCUMENTS ISSUED



Passport security

To meet projected passport demand and improve security and fraud prevention, the department continued to develop a new, centralised passport business system.

In the 2010–11 Budget, the Government announced funding of \$100.8 million over six years for a new passport system to underpin the Passport Redevelopment Program (PRP). In January 2010, we issued a Request for Expressions of Interest (EOI) for this program. We began evaluation of the responses to the EOI and will invite a shortlist of respondents to participate in a select Request for Tender (RFT) process in 2010–11. We also continued to consult closely with other agencies to ensure the PRP follows industry best practice.

We trialled new passport printers in the Canberra Production Centre. Once these are installed in all passport offices, our travel documents will be more secure and durable.

We continued development work on the next-generation passport, the 'P-series'. The continual evolution of our passports enables us to stay ahead of efforts to forge our travel documents.

Passport redevelopment program

The Australian passport is the most widely held identity document in the Australian community and is an essential element of the Government's National Identity Security Strategy. In 2009–10, DFAT issued more than 1.7 million passports. Demand is projected to exceed 2 million by 2012 and to rise by between 70 and 100 per cent within 10 years.

The Passport Redevelopment Program will provide a more secure, efficient and responsive passport system through four key elements:

- eScan—which will enable large-scale scanning of passport application forms and supporting documents
- eFlow—which will manage the flow of data through the stages of the passports approval processes, ensuring quality decision-making
- eCase—which will provide significantly enhanced fraud investigation, analytical and intelligence capabilities and case management functions
- ePrint—which will allow for quality-assured, bulk centralised printing of personal information into passports (including biometric chip encoding).

The new system will take advantage of the latest technologies and will improve the integrity of Australia's travel documents as demand for them increases. It will enable efficient and economical production of high volumes of passports, combat identity theft and improve secure passport operations.

Fraud detection and prevention

The department continued to detect, investigate and prosecute passport fraud offences under the *Australian Passports Act 2005*. In 2009–10, we investigated 644 new cases. The increase over 2008–09 (525 cases) was attributable to the higher application rate and an increased emphasis on fraud detection. Work was also undertaken in early 2010 to establish an operational intelligence capability to assist in the prevention of passport fraud.

The Minister for Foreign Affairs, Mr Smith, cancelled 118 Australian passports under the Passports Act during the year for reasons concerning law enforcement, security and child sex tourism. We conducted a review of the management of passport cancellations under section 13 of the Passports Act and implemented procedural improvements.

We assisted in the investigation of the abuse of Australian passports in relation to the assassination of Mahmoud al-Mabhouh in Dubai in January 2010. The integrity of the Australian passport system, the protection of the Australian travelling public and our national security interests were key issues underpinning the investigation.

We worked actively with state and federal agencies on elements of the National Identity Security Strategy (NISS). Our examination of issues surrounding the national management of death records led to the establishment of a Commonwealth Reference Group within the NISS to investigate these matters further.

Client Service Charter

Under our Client Service Charter, we used a range of methods to obtain and respond to feedback on the passport services we provide to the Australian public. These included feedback forms available at passport offices, online feedback facilities, in-house surveys and mystery-shopper exercises (in which researchers pose as genuine users of our services) conducted by an independent market research firm. The feedback we obtained remains an essential element of our business improvement program.

Our 2009–10 mystery shopper exercise began in April 2010. As a result of the previous exercise, we rolled-out a client service training program at passport offices and the department's emergency call centre. This training program will be delivered to the department's overseas network in the second half of 2010.

Outlook

The perennial challenges of security and rapid growth in demand will underpin the department's passport service agenda in 2010–11.

We will continue to be under pressure to respond promptly to shifts in demand for passport services. We will undertake a comprehensive review of our forecasting mechanisms in 2010–11 to ensure they remain responsive to changing economic circumstances.

Following funding announcements in 2009–10, we will issue a select RFT for the Passport Redevelopment Program. Taking advantage of emerging identity capture and confirmation technologies, these systems will assist the department to identify and manage security risks and respond to increasing demand for passport services.

Fraud prevention will guide the development of Australia's next-generation passport. We will also participate actively in the NISS and related forums to improve identity management in Australia.

PROGRAM 2.3: CONSULAR SERVICES (ADMINISTERED ITEM)

Program 2.3 Objective

 To protect the welfare of Australians abroad by administering on behalf of the Commonwealth consular programs and activities that support and assist Australian travellers and Australians overseas.

Program 2.3 Deliverables

- Payment and administration of Travellers Emergency Loans (TELs) to Australians in need, in accordance with the guidelines of the DFAT Consular Handbook.
- Delivery of increased consular emergency services to Australians overseas, including medical evacuations and repatriations, in accordance with the guidelines of the DFAT Consular Handbook.
- · Revenue collection of consular fees, and recovery of loan debts.

Program 2.3 Key performance indicators

- Payment of Travellers Emergency Loans is administered in a timely and efficient manner, in accordance with established guidelines and practices.
- Revenue collection of consular fees and recovery of loan debts is administered efficiently and effectively in accordance with established guidelines.
- Consular emergency services are delivered in a timely and responsive manner.

Program 2.3. Consular services (administered)

The emergency loans and emergency services programs had a combined Appropriation of \$750 000 in 2009–10, an increase of \$250 000 from the Appropriation in 2008–09. With increasing numbers of Australians travelling each year, the additional resourcing provided the department with greater flexibility to help those needing emergency funds overseas. The two programs are able to use the funds flexibly, drawing on the total combined appropriation as required up to the level of the joint cap. The numbers of Australians needing this assistance fluctuates, as does the extent of assistance required in individual cases, and in 2009–10 there were fewer calls on this facility than in previous years.

Travellers emergency loans

In 2009–10, the department granted emergency loans to 286 Australian travellers to the total value of \$320 456 compared with loans issued in the previous year to 334 Australian travellers to the value of \$415 767. In accordance with guidelines in our Consular Handbook, we provided loans on a case-by-case basis, rigorously assessing individual client needs and their access to other sources of finance (including family members in Australia). We ensured all loan recipients signed legally enforceable deeds of undertaking to repay.

Loans issued during 2009–10 included those made under the Prisoner Loans Scheme to 60 Australians imprisoned overseas. These enabled Australian prisoners in approved countries to buy adequate food and other essentials not provided by prison authorities.

In 2009–10, we recovered \$196 447 from Australians who had been issued loans, compared with \$181 789 in 2008–09. As we issued loans according to travellers needs and not their capacity to repay, this pattern of recovery reflected the success of our debt management and recovery efforts. These included rapid follow-up contact with debtors offering a number of different repayment options, such as by instalment, and linking debtors' eligibility for a new passport to the repayment of the outstanding loan.

Consular emergency services

In 2009–10, the department granted payments of \$12 387 to five Australian travellers, against the consular emergency services financial support mechanism introduced in 2007–08. This allows payment for in-kind services to destitute Australians and minors, and covers Australian paupers' funeral costs where it is not practical or legally possible for an undertaking to repay to be signed.

PROGRAM 2.4: PASSPORT SERVICES (ADMINISTERED ITEM)

Program 2.4 Objective

 To provide Australians access to secure international travel documentation by administering on behalf of the Commonwealth passport programs and activities which contribute to the delivery of high-quality passport services.

Program 2.4 Deliverables

Revenue collection and administration of passport fees.

Program 2.4 Key Performance Indicators

• Passport fees are collected and administered in a timely, efficient and accountable manner, in accordance with established guidelines and practices.

The department delivered high quality passport services, providing all eligible citizens with access to secure international travel documentation. We collected and administered passport fees in a timely, efficient and accountable manner.

OUTCOME 3

A secure Australian Government presence overseas through the provision of security services and information and communications technology infrastructure, and the management of the Commonwealth's overseas owned estate

Program 3.1: Other departmental

Program support:

Program management (security and IT)

Program 3.2: Overseas property

Program support:

Special Account, Overseas Property Account—Finance determination 2002–01 (D)

OUTCOME PERFORMANCE INFORMATION

Outcome 3 strategy

The department gives the highest priority to the safety of Australian Government personnel overseas, and the security of our diplomatic and consular posts. In 2009–10 the department will enhance the protection of Australian diplomatic and consular posts by undertaking works which will strengthen security measures at a number of priority posts in line with the evolving security environment. This includes construction of new embassies in Jakarta and Bangkok in more secure locations.

The department will continue to manage the Government's overseas network in an efficient and effective manner, including its owned overseas estate. In managing the overseas network, the department operates in an inherently high risk overseas environment and needs to maintain a capability to respond promptly when new or unforeseen security-related challenges arise.

The department will maintain a strategic forward five-year rolling plan for its overseas property that identifies future requirements for capital works and other major expenditure. In terms of the owned overseas estate, the plan will continue to aim to ensure that financial objectives, including the annual return of an agreed dividend to Government, a sound return on investment and a management-expense ratio consistent with property industry benchmarks, are achieved within the context of the Government's broader policy objectives.

PROGRAM 3.1: OTHER DEPARTMENTAL (SECURITY AND IT)

Program 3.1 Objective

 To ensure a secure Australian Government presence overseas by sustaining and improving security, and strengthening information and communications technology (ICT) capability at Australia's overseas missions.

Program 3.1 Deliverables

- Enhance security measures at a number of priority overseas posts in line with the evolving security environment.
- Classified information safeguarded through effective management of ICT systems and security vetting processes, as well as through security training to staff to ensure a high level of security awareness and vigilance.
- Continued implementation of the department's ICT Asset Refresh Program to 2010–11, which will lay the foundation for the progressive upgrade of the department's ICT network infrastructure.
- Implementation of the agreed recommendations of the independent Review of the Australian Government's Use of ICT—the Gershon Review—including strengthened ICT capability through the recruitment of skilled ICT professionals and implementation of ICT training and development programs.
- High-quality overseas ICT services to other government agencies.

Program 3.1 Key performance indicators

- Security risks relating to safeguarded classified information are minimised to the extent possible, as evidenced by a low number of sensitive security breaches.
- Effective risk mitigation strategies in response to heightened security risks.
- Client satisfaction with the accessibility, reliability and effectiveness of the secure cable network (Official Diplomatic Information Network—ODIN) and the secure telecommunications infrastructure.

Program 3.1 Other departmental (security and IT)

Overview

The department intensified its overseas protective security activity during the year in light of developments in the international security environment, particularly the terrorist bombings in Jakarta on 17 July 2009. We put in place a consolidated threat-rating reporting system, combining foreign intelligence service (FIS) ratings with threat ratings for politically motivated violence, crime and civil disorder for all DFAT posts. Contingency and incident-response planning continued in cooperation with relevant agencies for all posts and in particular for posts in high-threat security environments, such as Afghanistan, Iraq and Pakistan.

The year saw continued growth in demand for DFAT ICT services. We provided global ICT systems services to some 6700 users on our in-confidence network (Satin Low) and to 4800 users on our secret network (Satin High). Of these two groups, 3000 users access both systems. We introduced a new remote log-in solution. The new solution is used by Ministerial staff and other staff who have regional responsibilities. This compliments the pandemic solution developed in 2008–09. We also finalised the implementation of the key findings of the Gershon review and completed the three-year ICT Assets-Refresh Project at overseas posts.

Managing security of overseas missions

The department maintained its program of security inspections to ensure physical, operational, technical, and information and communications technology (ICT) security measures matched security threats to chanceries and residences. We put in place significant new security measures at a range of posts, and relocated or refurbished five chanceries (Abu Dhabi, Phnom Penh, Kuala Lumpur, Seoul and Kabul). Through our training programs, we continued to give priority to ensuring a high level of security awareness and practice among staff in Canberra and overseas.

We advised agencies on international security threats and countermeasures, including through the maintenance of appropriate guidelines and standards. These covered the development of personnel security, protective physical, technical and operational security, and the formulation of ICT security policy both within Australia and overseas.

Effective risk mitigation

The department sustained efforts to improve security at all posts, but also directed greater focus and resources to the security needs of three high-risk posts (Baghdad, Kabul and Islamabad) and nine security-critical posts (Abuja, Bali, Beirut, Colombo, Dili, Harare, Jakarta, Nairobi and Riyadh). In support of Australia's expanding relations with Afghanistan, Iraq and Pakistan, we established a new work unit specialising in high-threat environments, to provide an increased level of security advice and strategic support.

New and enhanced security measures were implemented in Kabul, including physical-security development and the commencement of the fit-out of new embassy headquarters and accommodation for staff. An accelerated security-measures package

was delivered in Islamabad, including the installation of anti-ram perimeter walls at the chancery. Work continued with the Department of Defence on the shape and scope of the transition to a civilian-led security operation in Baghdad. Security fit-out works were completed for posts in the Holy See, Nicosia, Stockholm and Suva, while security planning and design work continued on the development of a new chancery for Jakarta. We improved security at other posts by enhancing guarding arrangements, installing additional walk-through metal detectors, increasing the number of armoured vehicles and upgrading building exteriors, perimeter fences and barriers. We also improved operational systems, such as access control and CCTV monitoring.

Safeguarding classified information

In June 2010, the department completed the installation of a new internet gateway. This will further enhance security and provide greater ease of access for the department's remote working capability, which was developed in 2009.

ICT capability building



Washington-based Local Area Network Administrator Mr Edward Yardley assisting with the deployment of the REACH (Remote Emergency Auxiliary Communications Hub) Satellite Antenna at the Ambassador's residence during the REACH/Business Continuity Plan trial in Washington in February 2010.

During 2009–10, Satin High use increased by 60 per cent among other government agencies in Australia, reflecting the increasing whole-of-government interest in the system. Partner agencies at 35 other sites now access Satin High on 597 terminals. The growth of Satin High, Satin Low and complementary web browser-based access systems

accounts also increased significantly in 2010 among non-DFAT users. We are currently commissioning additional high-capacity servers to prevent delays in the system and to provide additional capacity for expansion.

In June 2010, we completed the three-year ICT Asset-Refresh program for overseas posts, on schedule and under budget. This provides enhanced communications to missions, and ensures continuity of reliable communications in high-risk environments. We implemented the legal Knowledge and Matter Management System project, which now provides the department's legal branches with a flexible and user-friendly information and case management system.

Replacing emergency radio networks at 13 posts helped enhance staff security. Uninterrupted power supply upgrades at 16 overseas locations further improved business continuity capabilities.

We carried out an initial assessment of our ICT project management capability, and drafted our capability improvement plan, in line with Australian Government Information Management Office guidelines.

Availability and reliability of communications

During the reporting period, diverse links and back-up satellite facilities enabled us to maintain communications during crises, natural disasters and equipment failures.

Security clearances

All staff who handle classified information must have an appropriate level of security clearance. During the reporting period, the department granted 313 security clearances to new staff; recognised 92 clearances for personnel transferring from other agencies; renewed the security clearances of 232 existing staff; and completed 185 other security-related procedures, including police checks, reactivations and upgrades. In addition, our overseas posts processed 27 initial clearances and renewals for existing staff. In consultation with the Attorney-General's Department, we developed procedures to allow the immediate employment of personnel holding Top Secret (Positive Vet) clearances issued by other agencies.

All but two active departmental employees had current security clearances as at 30 June 2010. We continued to align our personnel security practices with the Government's Protective Security Policy Framework. We maintained a high level of security awareness and vigilance among staff, including through a briefing program for all officers travelling overseas, staff security training and advice, and a rigorous clear desk policy and security breach reporting system.

Security training

To ensure a high level of security awareness and practice among staff in Canberra and overseas, we provided security awareness and related training to 790 DFAT and other government agencies office staff, anti-carjacking training to 80 staff at posts in Africa and armoured vehicle training to 47 drivers at various locations around the world.

We review our courses regularly to ensure they remain relevant to, and consistent with, the changing overseas security environment. Officers within the Diplomatic Security Branch sharpened their skills by attending a range of professional courses and conferences. Specialist recruitment rounds ensured we continued to employ professional security experts to enhance our capacity to deliver targeted and effective security programs.

Government ICT review outcomes

The department successfully implemented key elements of the Government's ICT Reform Program, which incorporates the outcomes of the Gershon Review. These included converting ICT contract staff to permanent APS positions, and reducing costs in line with agreed savings targets. We secured funding of \$3.4 million from the ICT Reinvestment Fund, to cover the migration of a number of legacy software applications to our standardised development platform. We also began planning to replace the global communications network, in the light of whole-of-government and national security policy and operational considerations.

ICT training and development

To ensure we have the necessary skills to provide and maintain support services to posts and partner agencies in future years, we:

- continued to convert ICT contract positions to APS staff to ensure better staff retention rates, in line with the Gershon Review recommendations
- provided tailored on-the-job and technical college training through the Technical Officer
 Development Program. Selected staff complete a two-year program designed to
 broaden and improve their skills and prepare them for posting as a Regional Technical
 Officer (RTO). The RTOs deliver critical, on-the-spot service for our communications
 network at posts
- planned to create a number of apprenticeships in the coming year to attract and train entry level ICT officers in line with the whole-of-government Strategic Workforce Plan.

ICT client services

We implemented a memorandum of understanding (MOU) on a new ICT services framework in 2009–10. This is based on industry best practice, and we have reached agreement with 34 partner agencies that need to use our ICT services.

After tender, we appointed a new ICT Service Desk provider and the transition of services progressed smoothly. A program began in 2010 to transform the role of the Global Support Centre to a single point of contact for all ICT services, including voice support, equipment loan services, desktop refresh and audit services. This will continue in 2011. As at 30 June 2010, the ICT service desk had received 121 450 contacts, including service requests and follow-up telephone calls and emails.

Our Client Services Section managed the successful implementation of a number of partner-agency programs in 2010. These included the refresh of 125 Department of Immigration and Citizenship (DIAC) desktops at post, the transition of DIAC to a new inbound voice solution at post and the installation of 55 Satin High terminals at the Department of Climate Change and Energy Efficiency. We also coordinated the migration of Australian Education International users to Satin services at post.

Outlook

In protecting government officials serving overseas and Commonwealth assets, the department will sustain efforts to focus on new and improved security activities. This will be underpinned by the thorough assessment of international security threats; the preparation of appropriate risk mitigation strategies; the establishment of reliable and workable minimum security standards and guidelines; and the research, promotion, and testing of security products and technical specifications and performance criteria. We will implement further specialist training to ensure staff serving in high-threat environments are as well-equipped as possible to carry out the Government's expanding role in these locations.

We will aim to provide enhanced service, while also improving operational efficiency and reducing costs. We will closely scrutinise the technology used for the networks and other underlying capabilities to keep abreast of rapid changes in ICT. Emerging technology will be evaluated to provide improved business tools and strengthen the alignment of ICT with business priorities. We will initiate the ICT Capability Improvement Plan, in order to improve our capability to commission, manage and realise benefits from our ICT-enabled business change initiatives.

We will work to provide enhanced secure phone capability, extended secure video conferencing and enhanced data storage capacity. Our ICT operating environment will be influenced by the increasing use of the internet, a greater focus on whole-of-government programs and solutions, a continuing increase in the number of staff from other agencies using our ICT systems and environmental considerations.

PROGRAM 3.1 ADDITIONAL INFORMATION

	2009–10	2008-09	2007-08
Number of posts and Australian Government entities with access to the secure communications network and secure telecommunications infrastructure	* 145	* 142	116
Number of client agencies receiving ICT services	** 42	** 42	33
Number of cables	166 580	168 113	185 423
cables to overseas posts	83 221	80 766	83 766
cables from overseas posts	83 359	87 347	101 657
Number of visits to overseas missions to address protective security issues	187	140	125
Number of security clearances and reviews processed	849	1029	846

Quantity shown as number of sites. Detailed breakdown as follows:
 DFAT-managed posts 91; non-DFAT-managed posts 2; DFAT state and territory offices, including Thursday Island 8; R G Casey Building 1;
 Passports 1; Partner Agency Sites 32; Parliament House 1; Electoral Offices 4; Commonwealth Parliamentary Offices 2.

 $[\]ensuremath{^{**}}$ Number of government business entities across portfolios.

PROGRAM 3.2: OVERSEAS PROPERTY

Program 3.2 Objective

 To ensure a secure Australian Government presence overseas through the effective management of the Commonwealth's overseas owned estate, including through effective contract management.

Program 3.2 Deliverables

- Effective management of a substantial construction program in the overseas property estate, including new chancery construction projects in Jakarta and Bangkok.
- Effective management of outsourced property contract arrangements.
- Effective management of the overseas property Special Account, consistent with the provisions of the Australian Government Property Ownership Framework.
- Progression of a feasibility study and planning towards a secure, purpose-built Australian embassy in Kabul, Afghanistan.

Program 3.2 Key performance indicators

- Management of the overseas property estate meets the Government's property needs, achieves an appropriate return on investment, and accords with the principles set out in the Australian Government Property Ownership Framework.
- Management of the property services contract and construction project contracts is
 effective and accountable, and ensures that contractors deliver on intended results
 within agreed performance and cost targets.
- Tenant satisfaction with the condition and utility of the estate.

Program 3.2 Overseas property

Overview

The department's Overseas Property Office (OPO) is responsible for managing all aspects of the Government's overseas owned property estate, and provides advisory services to posts and other areas of the department which manage chanceries and staff residential accommodation leased on the commercial market. Our work also covers the construction, refurbishment and maintenance of embassies and staff accommodation.

We managed the estate through the application of sound commercial practices and in accordance with the framework set down by the Department of Finance and Deregulation (Finance), in particular the Australian Government Property Ownership Framework. We paid a dividend to the Government and maintained a management expense ratio consistent with industry standards. A negative rate of return on investment reflected reduced revenues and current market conditions.

The Australian National Audit Office (ANAO) completed a performance audit of the operation of the overseas owned estate during 2009–10, with the report tabled in Parliament on 28 April 2010. The report focused on administrative processes. It acknowledged the department's implementation of a range of good practices and made four recommendations aimed at strengthening management of the overseas owned estate. The recommendations related to tenant–agency arrangements, improving the property condition rating system, strengthening building compliance auditing and performance indicators and reviewing with Finance the effectiveness of the current commercial management model. The department has agreed to these recommendations and is in the process of implementing them. In particular, we will be undertaking a joint review with Finance of the overseas property operating framework with the objective of reporting to ministers during 2010–11. The ANAO has also begun a performance audit of the overseas leased estate. The ANAO report is expected to be tabled during 2010–11.

The difficult international security environment continued to pose significant challenges for our management of overseas property. We ensured that new projects complied with security requirements.

Construction program

OPO managed a varied construction program across the owned and leased estates during 2009–10. The embassy in Seoul was relocated and phase one of the refurbishment of the residential apartment complex at the Tokyo embassy compound was completed. We completed the refurbishment of the locally heritage-listed head of mission residence in The Hague which involved the removal of asbestos, a major services upgrade and internal redesign to improve the building's functionality. We made substantial progress in constructing staff apartments in Baghdad and in relocating the chanceries in Stockholm, Nicosia and the Holy See—all of which are expected to be completed later in 2010.

Progress in finalising the design of the new embassy compound in Jakarta continued on schedule. The project involves construction of a secure compound including a chancery of approximately 20 000 square metres gross floor area, a head of mission residence

designed for optimum use for representational activities, residential accommodation for 32 diplomatic personnel and their families, recreational facilities and a medical clinic. Parliament approved the project on 20 August 2009 following detailed consideration and a report by the Parliamentary Joint Standing Committee on Public Works.

We signed a thirty-year lease for a block of land for the construction of a new embassy compound in the Pathumwan District of central Bangkok with the Thai Crown Property Bureau (CPB).

Outsourced property services contract

The department provided a range of property, facilities management and financial services for the overseas estate through its outsourced property services provider, UGL Services Pty Ltd (UGL). For the owned estate, UGL provided the full range of services including repairs and preventive maintenance of plant, equipment and buildings, revenue collection and operational and financial reporting. For chanceries and head of mission residences leased on the commercial market, UGL undertook biannual inspections and provided technical advice on matters such as essential services and building safety and compliance. UGL's services include a global network of 21 on-site facilities managers.

We reviewed the operation and outcomes of the first year of the new four-year contract for outsourced property services with UGL against the new contract requirements and the contract key performance indicators (KPIs). Some contract and operational modifications were made to reflect the evolving overseas operating environment and to refine administrative procedures. We worked closely with UGL to improve service delivery and the quality of UGL's reporting on the performance of the overseas owned estate.

Overseas Property Special Account

The department is funded for its management of the overseas owned estate through the operation of a Special Account established by the then Minister for Finance and Administration in 2002. The account is separate from the department's Budget appropriations. Funding is raised through revenues derived from commercially-based rents paid by agencies that occupy government-owned property overseas.

The Special Account met the funding needs of the overseas property estate, including construction and maintenance. The expiry in June 2009 of a ten-year agreement with agencies for supplementary rental payments, however, created a shortfall in anticipated Special Account reserves. This funding shortfall, amounting to \$42 million per annum, impeded OPO's ability to develop forward planning in relation to capital works in the overseas owned estate. The future of funding arrangements for the Special Account is one of the critical elements of the joint DFAT/Finance review of the overseas property operating framework due to be finalised by the end of 2010–11.

The department paid a dividend to the Government of \$986 200 in 2009–10. This amount, which was agreed between the Minister for Foreign Affairs, Mr Smith, and the Minister for Finance and Deregulation, Mr Tanner, was smaller than in previous years because of the unavailability of the \$42 million in agency rents mentioned above and the current heavy capital works program.

Kabul embassy

In the 2009–10 Budget, the Government approved feasibility funding of \$3 million to undertake planning for construction of a new chancery and secure staff residential compound in Kabul. The study was undertaken by OPO's consultants in Afghanistan, the Snowy Mountains Engineering Corporation (SMEC). The Government also approved \$19.4 million for the purchase of land in Kabul for the compound.

Negotiations to purchase a suitable site in Kabul were ultimately unsuccessful. Given the lack of suitable sites and the complexities of the Afghan land tenure and legal systems, there are no current plans to purchase land in Kabul. In November 2009, however, the department leased two properties in Kabul, one for use as a chancery and one for staff residential accommodation. These properties are currently being refurbished and are expected to be operational before the end of 2010.

Meeting the Government's overseas property needs

In 2009–10, OPO managed owned properties in 61 countries valued (at 30 June 2010) at \$1641 million. The leased estate, which comprises properties leased on the commercial market from private landlords, is funded by departmental appropriations with OPO providing management advice and oversight.

By managing a mix of owned and leased properties, the department met the office and staff residential accommodation needs of agencies representing the Government's interests overseas.

We maintained a program of continuous assessment of the overseas estate through annual property inspections by facilities managers and consulted closely with agencies on overseas property issues, particularly agency requirements for new and/or relocated chanceries.

In accordance with industry standards, we determined priorities for maintaining, upgrading and refurbishing properties under a five-year rolling program approved annually by the Departmental Executive. We also initiated longer-term planning over a twenty-year horizon for major capital works. Acquisitions and disposals of properties were implemented in accordance with the Australian Government Property Ownership Framework and the Lands Acquisition Act 1989.

The rate of return on investment was negative 0.5 per cent in 2009–10, reflecting reduced income revenue and an appreciating Australian dollar, which lowered overall asset values.

The management expense ratio for 2009–10 was 1.366 per cent. This measure indicates the relationship between costs of management and the value of the estate.

The department returned \$5.9 million to consolidated revenue from property divestments in 2009–10.

Tenant satisfaction

OPO assessed the extent to which its tenants were satisfied with service delivery by UGL through direct survey, regular consultations with agencies in Canberra and regular post inspections. The overall assessment was between satisfactory and good. OPO continued to work closely with UGL and tenants to improve the efficiency and effectiveness of service delivery.

Outlook

We will continue to manage a significant construction program in the overseas property estate in 2010–11. The program of regular assessments and inspections of the overseas estate will continue with the objective of maintaining and enhancing the value of the estate in compliance with appropriate standards.

The outcomes of the joint DFAT/Finance review of the overseas property operating framework will be the key to shaping the department's future approach to overseas property management.

Below Emeritus Professor Donald Denoon of the Australian National University delivering the 2009 R G Neale lecture on 'The Hundred Fathers of the Torres Strait Treaty: Australia, Papua New Guinea and the Torres Strait Treaty' in Canberra on 5 November 2009. Photo: Angus Kendon

Below Reinforcement being put in place for the construction of the new perimeter wall around the Australian embassy in Baghdad.





Opposite Ms Deborah Cheetham and Company performing at the Department's 2009 NAIDOC Week celebrations in Canberra. L-R: Ms Toni Lalich; Mr Zoy Frangos; Ms Deborah Cheetham; Mr Don Bemrose; Mr Tiriki Onus. Photo: Chris Canham



CORPORATE MANAGEMENT AND ACCOUNTABILITY SECTION 3





CORPORATE MANAGEMENT AND ACCOUNTABILITY

Overview

Corporate governance

External scrutiny

Management of human resources

Management of financial resources

Overview

The department demonstrated strong and flexible resource management in response to the Government's new policy initiatives and budget priorities. These included extending Australia's diplomatic presence in Afghanistan; combating people smuggling; the International Commission on Nuclear Non-Proliferation and Disarmament; the United Nations Security Council campaign; enhancing our engagement with Latin America, Africa and the Pacific; and beginning work on expanding our diplomatic presence in Lima, Chennai, Mumbai and Addis Ababa.

In response to the Government's new bargaining framework, we negotiated a new Enterprise Agreement for 2010–11, which included a number of enhancements to existing entitlements.

The department initiated new management mechanisms to strengthen coordination across the portfolio and the government.

Corporate governance

Flexibility and innovation underpinned the department's robust governance framework. In 2009–10 we initiated new management mechanisms to strengthen whole-of-portfolio and whole-of-government coordination, commenced an appraisal of risk management initiatives, and completed a comprehensive review of the department's business continuity management and planning.

Senior executive

During the reporting period the then Secretary, Mr Michael L'Estrange, the Acting Secretary, Ms Gillian Bird and, from January 2010, the Secretary, Mr Dennis Richardson, oversaw all significant foreign and trade policy and corporate management issues and decided all placements for senior executive staff. The deputy secretaries supported the Secretary through their management of the department's work units (see Figure 1 on page 13 for our organisational structure and the deputy secretaries' areas of responsibility). They also represented the Government at high-level meetings in Australia and overseas and chaired key corporate governance bodies.

Senior management committees and their roles

Portfolio coordination

As the lead agency in the foreign affairs and trade portfolio, the department worked closely with portfolio agencies to coordinate objectives and ensure their consistency. In addition to routine consultation at the working level, from January 2010, we held weekly consultations at the senior level through the Secretary's policy meeting, to discuss foreign and trade policy issues, with a senior officer from each of AusAID and Austrade.

We continued to hold portfolio coordination meetings with the Australian Centre for International Agricultural Research (ACIAR) to discuss strategic and corporate issues.

We were also represented at deputy secretary level on the Development Effectiveness Steering Committee (DESC), a body charged with strengthening whole-of-government coordination of the aid program. The committee also advised government on the overseas development assistance strategy and budget proposals.

Whole-of-government coordination

Effective whole-of-government coordination is essential to the department's policy and organisational work. We worked closely with a wide range of other agencies to achieve whole-of-government objectives, including in hosting major international meetings, in responding to consular crises, in regional counter-terrorism cooperation, and in coordinating policy approaches to bilateral and multilateral trade negotiations.

Whole-of-government coordination at our overseas posts is crucial to their operations, given the increasing numbers of attached agency staff.

As a part of this, the department issued a revised Prime Minister's Directive on the Guidelines for the Management of the Australian Government Presence Overseas. The Directive set out the guiding principles for the operation of the Australian Government's overseas operations and applies to all government agencies overseas. It helps promote an effective and coordinated approach to our overseas representation and the efficient use of public resources.

Mr Rudd's December 2008 National Security Statement gave prominence to diplomacy in achieving national security objectives. Consistent with this policy, the department contributed its perspectives and expertise on the international dimensions of national security issues, including through the new structures and processes set up to achieve greater coordination and integration on national security.

Inter-Departmental Committees (IDCs) also play a vital role in ensuring effective interagency coordination. We agreed to a set of whole-of-government principles and practices relating to IDCs, to ensure meetings remain focused, effective and relevant. As part of a whole-of-government twice-yearly review, we reviewed the number of IDCs (or similar meetings/committees/activities) that we chair.

Over the last couple of years, Government demands during responses to international and domestic crises and natural disasters have increased. As a result, a whole-of-government review of the existing processes and systems for responding to such events took place. The department identified a series of reforms which will enhance the way we respond to international incidents, including the way the Crisis Centre is staffed during major overseas crises.

Management mechanisms and meetings

On taking up the position in January 2010, the Secretary, Mr Richardson, addressed all departmental staff, and subsequently met staff from each division and state and territory office.

The regular Senior Executive meeting was replaced by a Departmental Executive meeting with a broader membership from across the department. It met weekly from January 2010 and focused on strategic resource management and priorities, including the budget, and other matters requiring high-level attention.

The Secretary's policy meeting was established in January 2010 and took place weekly to discuss current, emerging and medium- to long-term foreign and trade policy issues. Its membership included senior departmental staff and senior officers from the Office of National Assessments, the Department of the Prime Minister and Cabinet, AusAID and Austrade.

The Secretary met division heads every week to communicate the department's foreign and trade policy and corporate priorities. Further information was conveyed to staff through administrative circulars, the department's intranet and the staff newsletter.

We kept our overseas network informed of policy and corporate issues through:

- · regular formal and informal channels of communication with divisions in Canberra
- regional heads of mission/post meetings
- regional management conferences
- post liaison visits led by a deputy secretary.

The department's **Audit and Risk Committee** (ARC) provides independent assurance and assistance to the Secretary and the Departmental Executive on our risk, control and compliance framework, and our external accountability responsibilities. In 2009–10 the committee met four times.

Our **Ethics Committee** met three times during the year to oversee the development and implementation of our conduct and ethics policy. The committee promotes the highest standards of conduct and ethics within the department. Chaired by a deputy secretary, it comprises 12 members from various staffing levels and areas within the department.

In 2009–10, the Ethics Committee oversaw improvements to ethics-related training and the publication of the Conduct and Ethics Manual.

The **Workplace Relations Committee** is the primary consultative forum for management and staff representatives. A deputy secretary chairs the committee. Membership includes representatives from management areas and elected staff representatives. The Community and Public Sector Union, the Australian Manufacturing Workers' Union, the Media, Entertainment and Arts Alliance and the Association of Foreign Affairs and Trade Employees are also represented on the committee.

In 2009–10, the committee focused on a range of issues including overseas conditions of service, ICT teleworking options and the management of personnel files.

Conduct and ethics

The department's Conduct and Ethics Unit (CEU) investigates allegations of fraud and misconduct and promotes the Australian Public Service (APS) Values and Code of Conduct. It also provides conduct and ethics training.

Our Conduct and Ethics Awareness Program regularly reminded staff of their responsibilities. The program included training, policy circulars and briefings on overseas conduct and ethics issues, for heads of mission, deputy heads of mission and senior administrative officers.

In addition to the APS Values and APS Code of Conduct, the department obliges employees posted overseas to abide by our own Code of Conduct for Overseas Service for Australia-based staff. This addresses our significant overseas representational role.

We also reviewed the CEU to ensure that its procedures follow best practice.

Countering fraud

The department's fraud prevention, investigation, reporting and data collection procedures and processes meet our specific needs and comply with Commonwealth Fraud Control Guidelines.

Our fraud control plan is focused on raising awareness among staff, through fraud prevention training, fostering an ethical and professional working environment aligned with the APS Values and APS Code of Conduct, and maintaining strong internal control and audit processes that reduce fraud risks.

CERTIFICATION OF COMPLIANCE WITH THE COMMONWEALTH FRAUD CONTROL GUIDELINES 2002

- I, Dennis Richardson, certify that I am satisfied that for 2009-10, the Department of Foreign Affairs and Trade had in place:
 - · fraud risk assessments and a fraud control plan; and
 - appropriate fraud prevention, detection, investigation, reporting and data collection procedures and processes

that met the specific needs of the department and complied with the Commonwealth Fraud Control Guidelines 2002.

Dennis Richardson Secretary

9 September 2010

Evaluation and planning

Our performance was evaluated throughout the year to ensure resources were directed most effectively to support the Government's foreign and trade policy goals. Our performance expectations and planned use of resources were outlined in our Portfolio Budget Statements.

Divisional evaluation reviews are conducted each year in July–August. These enable the Departmental Executive to evaluate the performance of each division and to determine or refine divisional priorities for the period ahead.

The Budget Allocation Review (BAR) and the Capital Management Plan (CMP) are the primary mechanisms through which decisions are made on allocating funding within the department. Work units, both in Australia and overseas, have the opportunity to bid for

funds through the BAR/CMP and mid-term BAR/CMP each year. Bids are considered by the Departmental Executive. This consolidated process allows for strong budget planning and expenditure forecasting, and ensures our internal processes are aligned with the Government's Budget timetable. BAR/CMP meetings were held in May 2010, with mid-term BAR/CMP meetings in November 2009.

We are reviewing the process for evaluating the performance of posts and state and territory offices. New arrangements will be in place for 2011. These will continue to involve seeking feedback from other agencies and departments.

In 2009–10 deputy secretaries led small teams to nine posts—Abu Dhabi, Abuja, Accra, Islamabad, Kuwait City, Nairobi, Port Moresby, Pretoria and Suva—to conduct post liaison visits to assess at first hand each post's performance against agreed objectives.

Risk management and business continuity planning

The Audit and Risk Committee is responsible for risk management and business continuity planning.

In 2009, we refined our 'critical risk list', in order to enhance corporate governance and assurance processes and to ensure that current and emerging risks are appropriately identified and addressed. We also provided a submission to the annual Comcover risk management benchmarking survey.

We completed a comprehensive review of our business continuity management and planning in 2009. This involved finalising and testing business continuity plans, which we have standardised across overseas missions, state and territory offices and Canberra work units to achieve organisational consistency.

Internal audit

Internal audit forms an important part of the department's governance framework, providing an integral contribution to governance, risk management and control. Internal audits presented to the Audit and Risk Committee in 2009–10 included:

- sixteen post compliance audits
- superannuation delegations audit (annual requirement)
- performance audit of service level agreement relationships at posts
- performance audit of business continuity planning management at posts.

All recommendations arising from these audits were either satisfactorily addressed during the year or were in the process of being addressed.

External scrutiny

In 2009–10, the Auditor-General tabled in Parliament the following reports by the Australian National Audit Office (ANAO) related to the department's operations:

Report No.2: Campaign Advertising Review 2008–09

This cross-agency review included DFAT. As part of the ANAO's role in reviewing proposed advertising campaigns for compliance with the June 2008 guidelines, the Auditor-General advised the Joint Committee of Public Accountants and Audit (JCPAA) that the ANAO would provide regular summary reports on its advertising review activities to Parliament.

DFAT reviewed ANAO's assessment of government advertising campaigns to ensure continued compliance.

Report No.14: Agencies' Contract Management

The ANAO completed a performance audit of agencies' contracts management. The department was one of three agencies reviewed. The ANAO found overall that DFAT's practices were reasonable. More broadly it recommended that all agencies should review and where required strengthen their compliance with Finance Regulations, with specific reference to management of contract records. It also recommended that agencies managing a broad range and large number of contracts develop a systematic approach to disseminating information on contract management including periodically reviewing aggregate contract management information to identify trends in contract management performance to improve contract management processes.

The department reviewed its contract management processes and procedures to ensure ongoing compliance with Finance Regulations and took steps to reinforce with staff the requirement for compliance. It also began investigating options to further enhance contract information management systems to facilitate more strategic use of aggregate contract data. The department is currently undertaking a review of the content and delivery of contract management training to develop a more systematic approach to disseminating information on contract management.

Report No.17: Audits of the Financial Statements of Australian Government Entities for the period ended 30 June 2009

Financial statement audits are an independent examination of the financial accounting and reporting of public sector entities. This report complements the interim phase report and provides a summary of the final results of the audits of the financial statements of all Australian Government entities, including the Consolidated Financial Statements for the Australian Government.

Personal Profile:

William Ewing



William Ewing joined DFAT as a graduate trainee in February 2009. He worked with legal counsel on the Japan and Korea Free Trade Agreements (FTAs), and was involved in a number of FTA negotiation rounds, including one in Seoul. He has also worked in the Korean Peninsula and Mongolia Section and the Solomon Islands Section. William also acted as liaison officer for high-ranking foreign officials visiting Australia under DFAT's Special Visits Program. He recently coordinated a visit by the Governor of the Central Bank of Solomon Islands.

William will shortly begin his first posting, as Third Secretary in the Australian High Commission in Honiara, Solomon Islands. His responsibilities will include liaising with representatives of the Solomon Islands Government, the private sector and non-governmental organisations, and reporting on bilateral developments and the political and economic situation.

"My exposure to a wide range of DFAT's core tasks has prepared me well for my first posting. I'm looking forward to applying the skills and knowledge I've learnt in Canberra to help advance Australia's relationship with Solomon Islands—a regional partner of great strategic importance."

Report No.32: Management of the Overseas Owned Estate

The objective of this audit was to assess the effectiveness of OPO's management of the overseas owned estate. In particular, the audit examined whether: sound arrangements are in place to effectively plan and oversee the management of the overseas estate; OPO effectively manages owned property on a day-to-day basis; the condition of the overseas owned estate is adequately maintained by structured and systematic repair and maintenance arrangements; OPO has appropriate information to manage the owned estate effectively; and OPO consults appropriately with stakeholders.

The report made four recommendations which related to tenant agency arrangements, improving the property condition rating system, strengthening building compliance auditing and performance indicators and reviewing with Finance the effectiveness of the current commercial management model. The department has agreed to these recommendations and is in the process of implementing them. An improved property condition rating system will be implemented in 2010–11. We will be undertaking a joint review with Finance of the overseas property operating framework with the objective of reporting to ministers during 2010–11.

Report No.38: Campaign Advertising Review July 2009 – March 2010

This cross-agency review included DFAT and supplements the reviews included in report No.2 above. As part of the ANAO's role in reviewing proposed advertising campaigns for compliance with the June 2008 Guidelines, the Auditor-General advised the JCPAA that the ANAO would provide regular summary reports to Parliament on its advertising review activities.

DFAT reviewed ANAO's assurance report on campaign advertising and will endeavour to incorporate the report's findings into future *smartraveller* advertising campaigns.

Report No.41: Effective Cross-agency Agreements

This cross-agency audit of 21 agencies, including DFAT, assessed whether agreements between Australian Government (Commonwealth) agencies reflected sound administrative practices. To meet this objective, the audit reviewed current government policy and a range of better practice guidelines, conducted interviews with agencies and examined cross-agency agreements, to formulate suitable audit criteria and subsequently develop better practice principles.

DFAT noted the contents and recommendations contained in the ANAO's report and will endeavour to implement the better practice principles contained in the report when negotiating or renegotiating new and current cross-agency agreements respectively.

Report No.50: The Interim Phase of the Audit of Financial Statements of Major General Government Sector Agencies for the Year Ending 30 June 2010

The interim audit of agencies related to their financial reporting responsibilities, and examined relevant internal controls, including information technology system controls.

Courts and administrative tribunals

The department was involved in a number of legal matters during the year. There were no decisions that had a significant legal impact on the operations of the department. Details of matters in which the department was involved are at Appendix 7.

Commonwealth Ombudsman

The Commonwealth Ombudsman investigated 27 approaches/complaints with respect to the department's activities in 2009–10, making no findings of administrative deficiency. No formal reports were issued.

Fair Work Ombudsman

On jurisdictional grounds, the department has objected to a complaint lodged with the Fair Work Ombudsman by a locally engaged staff member.

Legislation

The process for all portfolio-related legislation has been managed effectively.

Amendments to the South Pacific Nuclear Free Zone Treaty Act 1986 made by the Crimes Legislation Amendment (Serious and Organised Crime) Act (No. 2) 2010 began

on 20 February 2010. Amendments to the Export Market Development Grants Act 1997 made by the Crimes Legislation Amendment (Serious and Organised Crime) Act (No. 2) 2010 began on 20 February 2010. Further amendments made by the Export Market Development Grants Amendment Act 2010 commenced operation on 30 June 2010. The Statute Law Revision Act 2010 repealed the Papua New Guinea (Application of Laws) Act 1973 on 1 March 2010 and made a number of minor amendments to Acts on 19 March 2010 to Acts administered by the portfolio.

The department facilitated the enactment and amendment of a number of regulations and determinations. Among them were regulations to implement Australia's obligations under the United Nations Security Council resolutions to impose sanctions upon several countries, a declaration to impose trade sanctions and determinations to implement amendments to the *Australian Passports Determination 2005*.

The department provided input to legislation managed by agencies within the portfolio and to legislation managed by other agencies that affected foreign affairs and trade portfolio legislation.

Privacy

No reports were served on the department under section 30 of the *Privacy Act 1988* (the Privacy Act), nor were there any determinations made by the Privacy Commissioner relating to the actions of the department under sections 52 or 53 of the Privacy Act.

We are in consultation with the Office of the Privacy Commissioner (OPC) about replacing Public Interest Determination 7 with a new enhanced Public Interest Determination. This new Public Interest Determination would aid the department's consular staff overseas when assisting Australians abroad by being able to share information with medical staff in hospitalisation cases, and to provide further details to next of kin and authorities when responding to whereabouts enquiries.

In 2009–10, three complaints were made directly to the department. We concluded our investigations into one case, finding no breach of privacy. In another case, we found a breach of privacy had occurred and we offered an apology to those affected. We are continuing to investigate the other complaint.

The OPC completed one own-motion investigation in the year, finding that our handling of the issue was appropriate. It initiated another own-motion investigation in the year and found on 20 August 2010 that the department handled the issue appropriately. We continue to work with the OPC on the conciliation of a complaint it received in 2007–08, where we had found no breach of privacy.

We concluded our investigations into two of the three complaints received during 2008–09. In one matter, we found no breach of privacy. In the other, we found a breach of privacy had occurred and we offered an apology to the complainant. We are continuing an investigation into a complaint and a department-initiated investigation, both from the previous year.

A Privacy Impact Assessment (PIA) was completed and another two are being undertaken, one as part of a data sharing project between the Australian Passport Office and the

Department of Immigration and Citizenship and the second will inform the design and development of an online passport application system.

We took part in interdepartmental consultations on proposed reforms to the *Privacy Act 1988*.

Parliamentary committees

The department made submissions and/or gave evidence to 10 parliamentary committee inquiries. In addition, departmental staff appeared before the Joint Standing Committee on Treaties in relation to 15 proposed treaty actions (see Appendix 6 for further details).

Compensation for detriment caused by defective administration

Thirty-two cases were lodged under the compensation scheme for detriment caused by defective administration. Twenty-one cases were resolved during the year (including six from previous financial years), resulting in 11 payments made from administered funds (two additional payments were processed in the subsequent financial year). In six cases, compensation under the scheme was found not to be warranted (including one case from a previous year). Nineteen cases (including two from the previous year) remained in progress at the end of the financial year.

Management of human resources

The department managed staff flexibly and effectively in response to the Government's policy priorities in 2009–10, including the International Commission on Nuclear Non-Proliferation and Disarmament and the United Nations Security Council campaign; combating people smuggling; enhancing our engagement with Latin America, Africa and the Pacific; extending Australia's diplomatic presence in Afghanistan; and commencing work on expanding our diplomatic presence in Lima, Chennai, Mumbai and Addis Ababa.

In line with the government's changing priorities, funding was provided during 2009–10 for new positions, including 31 new A-based positions overseas, 17 new locally engaged staff positions overseas, and 25 new positions in Canberra. These additional resources enhanced productivity and strengthened the department's capacity to perform the full range of its foreign, trade, security, consular and passport responsibilities.

Workforce planning, staff mobility and retention

In response to a dynamic policy environment and the need to deploy staff overseas, the department continued to carry out regular placements and posting rounds to ensure we filled positions with skilled staff. We continued to develop our employees' skills and experience to allow them to move readily between positions in Canberra, overseas and state and territory offices.

Seventy-nine ongoing staff separated from the department in 2009–10.

Human resource management information system

The department expanded its human resource management information system, PeopleSoft, to include locally engaged staff (LES) in Port Moresby. This was the first step in improving global LES payroll management.

Recruitment

In 2009–10, the department completed 65 recruitment processes resulting in over 273 offers of employment.

Thirty-nine graduate trainees and eight corporate and financial management trainees (CFMTs) started work in the department in 2010. The department's 2011 graduate recruitment program attracted well-qualified applicants, with 2234 applications received for the graduate trainee intake and 194 for the CFMT intake.

Personal Profile:

Sandra Tam



Sandra Tam joined the department in 2009 as a Corporate Financial and Management Trainee (CFMT). She has completed rotations in the Performance Management Unit, the Procurements, Contracts and Governance Section, and the Audit and ICT Finance Management Sections. These rotations have given her hands-on experience in human resources, legal issues and the financial management of the department's resources.

Sandra also worked in Cairo, on a short-term mission, as Vice-Consul. She oversaw property

renovations to the chancery and the Ambassador's residence, and assisted the post with finance and consular matters.

Over the two-year CFMT program, Sandra's training in the financial, consular policy and corporate management roles has helped her develop the skills required for her first overseas posting. As well as practical on the job training, CFMTs undertake further financial or corporate management studies—and Sandra has just qualified as a Chartered Accountant.

"It's been great to rotate through different areas of the department, because it gives you an insight into where your career in DFAT can take you."

Workplace diversity

Our key workplace diversity events included NAIDOC Week in July 2009 and International Women's Day in March 2010.

Through our overseas network and state and territory offices, we recognised and promoted the contributions women make to society in Australia and globally, by hosting

celebrations to commemorate International Women's Day on 11 March 2010. The events focused on the many challenges faced by women in leadership roles.

We continued our active engagement in APS-wide initiatives to promote workplace diversity, Indigenous employment and enhanced employment opportunities for people with disabilities, including through the celebration of Families Week and Harmony Day.

Reconciliation Action Plan

Our Reconciliation Action Plan (RAP) 2007–10 contributes to Australia's National Strategy of Action, the overarching objective of which is closing the seventeen-year life expectancy gap between Indigenous and non-indigenous Australians. The RAP reflects our Indigenous Recruitment and Career Development Strategy 2007–10, which seeks to improve recruitment and retention rates of Indigenous staff and ensure these staff maximise their career potential in the department.

Commonwealth disability strategy

The department met its responsibilities under the *Disability Discrimination Act 1992*, the *Workplace Relations Act 2006* and the objectives in the Management Advisory Committee report on *Employment of People with Disability in the APS*, in accordance with the Commonwealth Disability Strategy Performance Reporting Framework. We are committed to equity in employment and the elimination of harassment and discrimination of employees with a disability. Our 2009–10 Collective Agreement and human resource policies set out mechanisms to achieve Commonwealth disability strategy objectives.

We continued to implement our 'Disability Action Plan for Employing People with Disability 2007–10'. We developed appropriately tailored individual employee programs designed to: foster reasonable adjustments, behaviours, attitudes, systems and knowledge; successfully engage with people with a disability as employees; and implement proactive strategies to attract and retain talented people with a disability. The department reviewed and developed new Selection Advisory Committee Guidelines to be more inclusive of employing and retaining employees with disabilities.

As at June 2010, 28 staff had identified as having disabilities.

Training and development

The department provided a range of induction, management, leadership, policy and professional skills and overseas training programs, many of which utilised the expertise of external training consultants. Staff had access to over 175 courses, seminars and workshops during 2009–10. We concluded a memorandum of understanding (MOU) on education and training with the Indonesian Ministry of Foreign Affairs. The MOU sets out a framework for cooperation between officials, students and lecturers, as well as exchanges of information and joint training activities.

In September 2009, we introduced a 'Support for Professionals Scheme' to further our commitment to support staff to pursue professional development opportunities directly relevant to the department's work. The scheme provides for the reimbursement of fees and training costs required to retain membership of relevant professional associations.

Trainee programs

In February 2010, 39 **graduate trainees** (one less than last year) commenced a two-year training program. The program consists of four work placements to build the trainees' skills in bilateral, trade, multilateral and corporate policy areas.

Eight **corporate and financial management trainees** joined the department in February 2010 (the same number as last year). Recruited with a minimum of a bachelor's degree minor in accountancy, they are trained to be corporate policy specialists.

The two-year **Administrative Development Program** provides a pool of skilled staff to fill administrative positions in Australia and overseas. This program is offered to employees at the APS2 to EL1 levels of the department. In 2009–10, 11 staff participated in the program.

We assisted seven cadets with their tertiary studies through the **Indigenous Cadetship Program**. One of the cadets completed the program and is engaged in employment outside the department. We are assisting the remaining six cadets with their studies, until they graduate and join as full-time employees.

Studies assistance

Our Studybank scheme provided leave and financial assistance to 39 staff to complete academic courses in areas relevant to the department's work.

Language Training

The department continued to place a high priority on training staff in languages that reflect Australia's foreign and trade policy interests and consular priorities. Over the year, 91 employees undertook long-term language training in Australia and overseas. A further 55 staff undertook short-term 'survival' language training of four weeks, in preparation for their postings. Total expenditure on language training was over \$3.78 million (compared with \$2.7 million last year).

Performance management

Performance appraisal of employees is an important component of the department's human resource strategy. Our performance management system (PMS) sets performance objectives and indicators for each employee, provides the key means for evaluation and feedback, and is used to identify personal training and development needs.

The PMS was a key consideration during negotiations for the department's 2009–10 Collective Agreement (CA). The outcome of those negotiations introduced some substantial changes to previous arrangements. The key changes to the PMS were:

- movement of the performance cycle from the year ending 30 June to the year ending 31 March
- introduction of a system comprising four categories of performance assessment
- provision of annual pay-point movements for staff who perform in the top two categories, or a performance bonus (two per cent of annual base salary) for staff at the top of a broadband or band.

Locally engaged staff

Our performance at overseas posts is significantly enhanced by the work of locally engaged staff (LES). Under the 2009 Prime Minister's Directive, the department manages the appointment, termination, salary and conditions of service of all LES, except Austrade and AusAID, in accordance with contemporary Commonwealth management principles, local labour and other relevant laws and good employer practice. The department is the legal employer of more than 3050 LES, over 1460 of whom were employed on behalf of other government agencies.

The department implemented the Machinery of Government decision to transfer the Australian Education International function from DEEWR to Austrade, which affected 60 LES positions at 21 posts.

Workplace arrangements

Consistent with the Government's workplace relations framework, we use Determinations made under section 24(1) of the *Public Service Act 1999* to supplement the collective agreement terms and conditions for non-SES staff. SES officers' entitlements are delivered using Determinations under the same provision from the *Public Service Act 1999*.

During the year the department transitioned the majority of staff covered by Australian Workplace Agreements (AWAs) onto section 24(1) Determinations.

The department's 2009–10 collective agreement and supplementary workplace arrangements helped deliver increased productivity and a high-performing, motivated workforce. This was achieved through our strong performance-based culture and an emphasis on high-quality management of human resources to achieve excellence in foreign and trade policy and client service.

Remuneration of senior executives

During 2009–10, all ongoing SES staff were placed on Determinations made pursuant to section 24(1) of the *Public Service Act 1999*. There was an annual increase of 2.8 per cent of base salary.

Enterprise Agreement

Negotiations took place on a new Enterprise Agreement as the department's existing 2009–10 Collective Agreement expired on 6 July 2010. The new agreement came into effect on 7 July 2010 and expires on 30 June 2011. It includes a number of enhancements to existing entitlements, including flex-time and time-off in-lieu, personal/carers' leave and maternity/adoption leave. It also provides for a salary increase of 2.9 per cent.

Personal Profile:

Casey Beath



Casey Beath is a graduate of the Indigenous Cadetship Program, and is currently working in the Canada and Latin America Section at DFAT in Canberra. She joined the Department in 2007 as an Indigenous Cadet, while completing her degree in International Relations at the Australian National University.

After joining the department full-time in 2009, Casey gained experience in a wide range of Australia's foreign and trade issues, including through placements in the Indonesia Political and Trade Sections, and the Consular Information Section. She is currently the desk officer

responsible for Haiti and Peru, and provides ministerial briefing, submissions and advice on our relationships with these countries.

"I am grateful for the opportunities presented by both the Indigenous Cadetship and Graduate programs. I'm looking forward to developing my career in the department, and one day representing Australia overseas."

Non-salary benefits

Our staff were entitled to a range of non-salary benefits, as offered by both the collective agreement and individual workplace arrangements. These included performance-based bonuses and a range of flexible and family-friendly working practices. Allowances for overseas service are a non-salary benefit available to compensate staff posted overseas for the costs and, in some cases, hardship conditions, associated with a posting.

Staff welfare

Our Medical Unit, Staff Counselling Office and Family Liaison Officer provide specialist welfare services to our staff. In addition to providing advice to the department and individual employees on health-related issues, the Medical Unit managed 77 medical evacuations over the year. Over 470 Australia-based staff, their families and locally engaged staff received counselling.

The Family Liaison Officer worked with the Community Liaison Officer network at overseas posts to provide assistance to posted employees and their families on spouse recognition and employment, educational needs of children, cultural adjustment, general living conditions at post and other issues.

Management of financial resources

The department's operations in Australia and overseas are underpinned by a sound and prudent financial resource management framework, which includes effective internal controls and regular budgeting performance reports.

In the ANAO's Interim Phase of the Audit of Financial Statements of General Government Sector Agencies for the Year ending 30 June 2010, tabled in Parliament in June 2010, the ANAO acknowledged that the department has effective internal controls in place to ensure good financial management and a sound financial reporting framework. The ANAO found no audit issues of a significant nature in our financial statements.

In the 2009–10 Budget, the Government provided additional funding to enhance the ability of the department to advance the interests of Australia and Australians internationally:

- \$281.3 million over four years in new departmental funding (non-property)
- \$51.8 million to reverse savings that were due to impact on the department's budget in 2009–10
- \$163.6 million over four years for property projects.

Through the 2009–10 Additional Estimates, the Government provided additional funding of \$33.6 million for new measures and routine adjustments, net of a reduction of \$6.7 million to deliver savings to the Government.

In 2009–10 the department paid to the Consolidated Revenue Fund a dividend of \$986 200 from the Overseas Property Special Account.

There have been no developments since 30 June 2010 that have affected or may significantly affect future operations or financial results of the department.

Financial management information system

The department commenced a large-scale program of work to upgrade the financial management information system, SAP. This work will be undertaken over the next two financial years. The program will deliver productivity improvements and enhanced functionality.

Assets management

A rigorous capital funding process was in place to ensure work units provided well-argued business cases to seek capital funds. Bids are assessed twice a year by the Executive. Concurrently, the Executive, in addition to receiving monthly budget reports, reviews in detail the progress of previously approved projects. Work areas continually review and update their asset purchasing and disposal needs as part of a five-year asset plan.

In 2005–06, the department moved to a five-year rolling cycle for asset revaluations. Under the rolling plan, asset classes are revalued once every five years. The only exceptions are land and buildings, which are revalued every year. Informal reviews and impairment testing of asset classes are conducted annually to ensure asset values are fairly stated in the end of year accounts. In 2009–10, the Information Technology

equipment and Land and Building asset classes were formally revalued under the rolling cycle.

Competitive tendering and contracting

The department commenced a continuous improvement program of procurement guidelines and templates in response to recommendations from a recent ANAO performance review. It participated in the evaluation of the procurement of the Whole-of-Australian-Government Air Travel and Travel Management Services.

Purchasing performance

Our procurement policy and the contractual arrangements entered into by the department comply with all relevant Commonwealth procurement policies and legislation, in particular the *Commonwealth Procurement Guidelines*.

All competitive tendering and contracts of \$100 000 or more (inclusive of GST) let during the reporting period allow access for the Auditor-General to the contractors' premises.

Exempt contracts

There were no contracts in excess of \$10 000 or standing offers exempted from being published in the Purchasing and Disposal Gazette (AusTender) on the basis that publication would disclose exempt matters under the *Freedom of Information Act 1982*.

Consultancy services

During 2009–10, 48 new consultancy services contracts were entered into involving total actual expenditure of \$2 031 090 (inclusive of GST). In addition, 11 ongoing consultancy contracts were active during the 2009–10 year, involving total actual expenditure of \$1 470 798 (inclusive of GST).

A detailed list and actual expenditure of all consultancy contracts let during the year to the value of \$10 000 or more is available in Appendix 12: Consultancy services.

Annual reports contain information about actual expenditure on contracts for consultancies. Information on the value of contracts and consultancies to the value of \$10 000 or more is available on the AusTender website www.tenders.gov.au.

Personal Profile:

Nathan Leonard



Nathan Leonard joined the department in February 2006, as Manager of the Canberra Passport Office. In 2009, he was selected to undertake a two-year traineeship as part of the Administrative Development Program (ADP). This departmental program is designed to further develop individuals' administrative skills and corporate knowledge, to enhance the effective management of administrative processes in Australia's overseas missions.

As part of the ADP, Nathan has completed a number of placements in Australia and overseas, including in the Consular Operations Section and the Audit and Evaluation Section. He will soon begin a short-term mission in Riyadh, Saudi Arabia, as acting Senior Administrative Officer.

"The Administrative Development Program has proved to be a fantastic opportunity. It has provided me with a broad range of skills and experience that I look forward to applying in the overseas environment."

Overseas property—leased estate

The department leases approximately 530 properties overseas, including chanceries, head of mission residences, staff accommodation and other facilities.

Overseas leased estate projects underway, or in the planning and development stages in 2009–10, included relocation of the chanceries in Ho Chi Minh City, Nicosia and Stockholm, as well as establishment of new chanceries in Addis Ababa, Lima and the Holy See and new offices for DFAT-led consulates-general in Chennai and Mumbai. The relocation of the chancery in Seoul to new premises was completed during the year.

Domestic property

The department leases office accommodation for its operations in Canberra, each of the state capitals, Darwin and Newcastle, as well as on Thursday Island, where it also owns a residence.

The department continued its commitment to incorporating environmentally sustainable measures in its operations. Its Environmental Management System (EMS) for the R G Casey Building in Canberra underwent recertification in May 2010 and continues to comply with International Standard ISO 14001.

Outlook

In 2010–11, the department will work to strengthen its risk management framework, to increase training of staff on risk management issues and to keep under review strategies to mitigate against the department's critical risks. We will also work to embed best practice business continuity management across the department following our comprehensive review of practices in 2009–10.

The department will continue to work closely with other portfolio agencies to coordinate policy responses. The expansion of the aid program will require continued close coordination between AusAID and DFAT, particularly through the DESC, to ensure a whole-of-government focus is maintained.

We will continue to monitor closely our budget expenditure. The department will focus on the efficient implementation of new policy objectives of the Government, including the expansion of our diplomatic presence in Afghanistan, strengthening of Australia's consulates-general in Chennai and Mumbai, the transfer of security arrangements at our embassy in Baghdad and the establishment of a diplomatic presence in Lima and Addis Ababa.

The implementation of the new one-year enterprise agreement will be a priority. Negotiation of a new enterprise agreement will also be required.

We will undertake a number of initiatives to improve efficiencies, including the implementation of Whole-of-Australian-Government Travel Management Services, upgrading our financial management system to enable improved business practices, implementing an ICT Capability Improvement Plan and delivering efficiencies in payroll services.

Below In March 2010, Australia hosted the Five Nations Passport Conference, a gathering of senior officials responsible for passport services in Australia, Canada, New Zealand, the United Kingdom and the United States. Delegates, who meet annually to share innovation in passport security, technology and issuing systems, were welcomed to Sydney by the Koomurri Dance Troupe.
Photo: Jason McCormack

Below Australian High Commissioner to Samoa, Mr Matt Anderson (far right), speaking with members of the Queensland Urban Search and Rescue (USAR) team at the Lalomanu Forward Operating Base during the response to the earthquake and tsunami, which struck Samoa on 29 September 2009. The USAR team were a crucial part of the initial Australian response to the tsunami. They undertook more than 550 hours of search and recovery in physically confronting conditions, and which included numerous aftershocks. One hundred and fifteen Australian personnel were deployed to Samoa as part of an \$12 million response package.





Opposite The then Deputy Head of Mission of the Australian Embassy in Manila, Mr Stephen Scott (front), visiting the Women for Social Development, Inc. (WSDI) in Lavezares, Northern Samar, Philippines, in Leading local efforts to promote greater community participation in managing solid waste segregation and disposal. The Embassy's Direct Aid Program supported this initiative through the provision of 26 bicycles with sidecars (pedicabs) for each of the municipal barangays (villages).



APPENDIXES SECTION 4





APPENDIXES

- 1. Ministerial responsibilities
- 2. Staffing overview
- 3. Agency resource statement and outcome resource summaries
- 4. Occupational health and safety
- 5. Freedom of information
- 6. Inquiries by parliamentary committees
- 7. Matters before courts and administrative tribunals
- 8. Ecologically sustainable development and environmental performance
- 9. Purchaser-provider arrangements
- 10. Advertising and market research
- 11. Grants and contributions
- 12. Consultancy services
- **13.** List of sponsors
- **14. Summary of the overseas network**

MINISTERIAL RESPONSIBILITIES

Minister for Foreign Affairs and Trade, The Hon. Stephen Smith, MP



Mr Smith has responsibility for the Foreign Affairs and Trade portfolio, including administration of the Department of Foreign Affairs and Trade. He is responsible for bilateral political relationships, international political, multilateral and legal issues, including the treaty-making process, UN engagement, human rights, arms control and disarmament issues.

Mr Smith is responsible for pursuing Australia's trade and investment interests through trade and economic diplomacy and negotiations. He is responsible for Australia's engagement with the World Trade Organization (WTO), including the

Doha Development Round of world trade talks, trade dispute settlement and other key global trade matters, along with Organisation for Economic Co-operation and Development (OECD) trade issues. Mr Smith actively pursues Australia's trade and economic interests, through the Asia-Pacific Economic Cooperation (APEC) forum, the ASEAN–Australia–New Zealand FTA, negotiations to advance the Trans-Pacific Partnership Agreement (TPP) and PACER Plus with our South Pacific neighbours and through the pursuit of other FTAs with trading partners.

Mr Smith is responsible for development assistance, consular and passport functions and the management of Australia's overseas estate.

Mr Smith has primary carriage of public affairs activities and questions of protocol.

Mr Smith shares responsibility for international security and counter-terrorism issues with the Minister for Defence.

He has responsibility for the administration and management of AusAID (the Australian Agency for International Development), the Australian Secret Intelligence Service (ASIS), the Australian Safeguards and Non-Proliferation Office (ASNO), the Australian Centre for International Agricultural Research (ACIAR), Austrade (including the Export Market Development Grants Scheme, TradeStart, Investment Attraction and Brand Australia) and the Export Finance and Insurance Corporation (EFIC).

Parliamentary Secretary for International Development Assistance, The Hon. Bob McMullan, MP



Mr McMullan supports the Minister for Foreign Affairs in implementing Australia's international development policy and is responsible for the day-to-day management of issues related to the aid program. This involves working closely with AusAID, international development partners, other donor governments and international organisations to advance Australia's development objectives. He is also responsible for raising the awareness of the Government's aid policies and priorities among the Australian public through the media and public events.

Parliamentary Secretary for Trade, The Hon. Anthony Byrne, MP



Mr Byrne supports the Minister for Trade in promoting and advocating the Government's trade and investment attraction policy. Mr Byrne works with the Minister for Trade, the Department of Foreign Affairs and Trade and Austrade to implement export, business development and investment attraction programs. He is responsible for raising the awareness of the Government's trade and investment policies and priorities among the Australian public through media and public events. Mr Byrne represents the Minister for Trade at trade-related functions. He also seeks to help Australian companies capitalise

on new market access opportunities resulting from multilateral, regional and bilateral agreements, especially with respect to the ASEAN–Australia–New Zealand FTA and the Australia–Chile FTA.

TABLE 10. EMPLOYEES BY CLASSIFICATION, GENDER AND LOCATION (EXCLUDING LOCALLY ENGAGED EMPLOYEES OVERSEAS)

STAFFING OVERVIEW

		Female			Male		Total Staff	Total Staff
Classification*	Canberra	State Offices	Overseas	Canberra	State Offices	Overseas	30 June 2010	30 June 2009
APS 1	0	0	0	0	0	0	0	0
APS 2	7	∞	0	Т	0	0	16	40
APS 3	19	52	⊣	9	12	0	06	55
APS 4	92	62	15	35	16	18	222	373
APS 5	132	82	55	22	27	35	386	230
APS 6	79	1	20	55	2	18	175	279
Exec. Level 1	237	10	92	272	17	110	738	558
Exec. Level 2	89	1	45	133	5	26	308	298
Non SES Unattached**	89	0	0	40	0	0	129	133
SES Band 1	19	T	18	55	0	31	124	120
SES Band 2	9	0	4	16	1	23	50	47
SES Band 3	1	0	0	5	0	16	22	15
SES (Spec.) Band 1	0	0	0	1	0	0	1	1
SES (Spec.) Band 2	T	0	0	0	0	0	н	1
SES Unattached**	8	0	0	12	0	0	20	24
Director of Safeguards***	0	0	0	1	0	0	1	1
Secretary	0	0	0	1	0	0	н	1
Cadet	3	0	0	2	0	0	2	2
Graduate	50	0	0	38	0	0	88	38
Medical Officer Class 3	0	0	2	0	0	3	2	9
Medical Officer Class 4	0	0	0	7	0	П	က	1
Total	795	217	252	730	80	311	2385 +	2226

^{*} Broadband classifications applicable to APS 1–6, Executive Levels 1–2, Cadets and Graduates are identified in Table 18 on page 217.

Note: Staffing figures are based on a headcount.

^{***} Director of Safeguards, a statutory officer responsible to the Minister for Foreign Affairs, occupies the position of Director General of the Australian Safeguards and Non-Proliferation Office. ** Includes staff on leave without pay, on long service leave, seconded to other agencies and staff covered by the Members of Parliament (Staff) Act 1984.

wide Gershon Review recommendations and additional resources received through the 2009–10 Budget process. The additional APO staff were funded by the Passports Funding Agreement with the Department + The rise in staff is attributable to an increase in Australian Passport Office staff (to service a growing demand for passports), the conversion of IT contractors to ongoing positions in implementing the APSof Finance and Deregulation.

TABLE 11. ONGOING AND NON-ONGOING EMPLOYEES (EXCLUDING LOCALLY ENGAGED EMPLOYEES OVERSEAS), FULL-TIME AND PART-TIME

Ongoing e	mployees	No-ongoing	employees	Total	Total
Full-time	Part-time	Full Time	Part Time	30 June 2010	30 June 2009
2142	138	95	10	2385	2226

TABLE 12. EMPLOYEES BY CATEGORIES OF EMPLOYMENT (AS DEFINED UNDER SECTION 22 AND 74 OF THE PUBLIC SERVICE ACT 1999)

Category	Female	Male	Total 30 June 2010	Total 30 June 2009
Ongoing employees	1197	1083	2280	2152
Non-ongoing employees	67	38	105	74
Overseas employees (locally engaged employees)	800	786	1586	1577
Total	2064	1907	3971 †	3803

[†] The increase in staff is attributable to an increase in Australian Passport Office Staff (to service the increase in demand for passports), the conversion of IT contractors to ongoing positions in implementing the APS-wide Gershon Review recommendations, additional resources received through the 2009–10 Budget process and additional LES funded through the Service Level Agreement to provide common administrative services to other Commonwealth agencies. The additional APO staff were funded by the Passports Funding Agreement with the Department of Finance and Deregulation, while the additional LES were funded though Service Level Agreements with other agencies.

TABLE 13. SENIOR EXECUTIVE SERVICE BY LEVEL AND LOCATION

otal	Total
010	30 June 2009
98	87
27	25
6	5
1	1
1	1
1	1
26	33
23	22
16	10
1	1
20	24
220	210
	23 16 1 20

^{*} Director of Safeguards, a statutory officer responsible to the Minister for Foreign Affairs, occupies the position of Director General of the Australian Safeguards and Non-Proliferation Office.

^{**} Includes staff on leave without pay, on long service leave, seconded to other agencies and staff covered by the Members of Parliament (Staff)

Act 1984

TABLE 14. SENIOR EXECUTIVE SERVICE BY GENDER

Category	Female	Male	Total 30 June 2010	Total 30 June 2009
SES Band 1	27	71	98	87
SES Band 2	6	21	27	25
SES Band 3	1	5	6	5
SES Specialist Band 1	0	1	1	1
SES Specialist Band 2	1	0	1	1
Director of Safeguards*	0	1	1	1
Head of Mission Band 1	11	15	26	33
Head of Mission Band 2	4	19	23	22
Head of Mission Band 3	0	16	16	10
Secretary	0	1	1	1
SES Unattached**	8	12	20	24
Total	58	162	220	210

^{*} Director of Safeguards, a statutory officer responsible to the Minister for Foreign Affairs, occupies the position of Director General of the Australian Safeguards and Non-Proliferation Office.

TABLE 15. SENIOR EXECUTIVE SERVICE: GAINS AND LOSSES DURING THE YEAR

	Total
Commenced in the department*	29
Separated from the department	19

 $[\]ensuremath{^{*}}$ Includes promotions of non-SES staff from within the department.

TABLE 16. SENIOR EXECUTIVE SERVICE: INTER-AGENCY MOBILITY DURING THE YEAR

	Band 1	Band 2	Band 3	Total
To the department	1	1	1	3
From the department	0	1	1	2

^{**} Includes staff on leave without pay, on long service leave, seconded to other agencies and staff covered by the Members of Parliament (Staff) Act 1984.

TABLE 17. EMPLOYEES BY LOCATION AND GENDER AS AT 30 JUNE 2010

Location	Australia- based female:	Australia- based: male	Australia- based: total	Locally engaged: female	Locally engaged: male	Locally engaged: total
Canberra						
Subtotal	795	730	1525			
Overseas post regions						
North Asia	29	48	77	120	79	199
South and South-East Asia	71	91	162	229	294	523
Americas	33	40	73	96	77	173
Europe	58	61	119	179	143	322
Middle East and Africa	33	39	72	82	108	190
New Zealand and the South Pacific	28	32	60	94	85	179
Subtotal	252	311	563	800	786	1586
State and territory offices						
New South Wales	72	20	92			
Northern Territory	8	2	10			
Queensland	37	15	52			
South Australia	14	5	19			
Tasmania	4	5	9			
Victoria	59	21	80			
Western Australia	23	12	35			
Subtotal	217	80	297			
Total	1264	1121	2385	800	786	1586

TABLE 18. EMPLOYEES COVERED BY COLLECTIVE AGREEMENT, AUSTRALIAN WORKPLACE AGREEMENTS AND SECTION 24 (1) DETERMINATIONS UNDER THE PUBLIC SERVICE ACT 1999 AS AT 30 JUNE 2010

	Colle	Collective agreement	nent	AWA		Section 2	Section 24(1) Determination	ation	
APS Level	Salary min	min Salary max No of staff	No of staff	Salary min Salary max No of staff	staff	Salary min	Salary min Salary max No of staff	of staff	Total
APS 1-3, Broadband 1 (includes graduates and cadets)	38,569	55,151	205	n.a.	0			0	205
APS 4-5, Broadband 2	56,701	66,810	640	n.a.	0			0	640
APS Level 6	68,935	77,510	184	n.a.	0		*	2	186
Exec. Level 1	85,844	96,023	765	n.a.	0	103,708	122,621	11	776
Exec. Level 2 **	103,708	117,127	305	n.a.	0	132,402	135,380	30	335
Medical Officers		n.a.	0	n.a.	0	138,063	163,332	7	7
Sub-total non-SES			2099		0			50	2149
SES ***		n.a.	0	*	2	135,380	226,172	204	206
Sub-total SES			0		2			204	206
Total			2099		7			304	2355 #

n.a. not applicable

* Where there is a possibility that payments to individuals may be identified (i.e. five or fewer employees at a classification level) the salary range is not shown.

st** Includes Executive Level 2 staff deployed to Head of Mission SES positions overseas.

*** The Secretary and the Director General of the Australian Safeguards and Non-Proliferation Office have not been included in the above figures as their remuneration is set by Prime Ministerial Determinations and the Remuneration Tribunal respectively.

Note: This table excludes 28 staff on temporary transfer, including to the Office of the GovernorGeneral, Parliament House and other government agencies.

Performance pay

Performance pay information reported in this section relates to outcomes for the performance appraisal period 1 July 2008 to 30 June 2009 and for the period 1 July 2009 to 31 March 2010, following the introduction of a new performance management cycle in 2009–10.

Appraisal period from 1 July 2008 to 30 June 2009

Performance-related bonuses for the 2008–09 period totalled \$4.76 million (up from \$4.41 million for 2007–08). The increase reflected one-off adjustments to compensate for changes to the performance management system and higher pay scales in 2008–09. The additional one-off payment of three per cent of annual base salary was paid to employees with banked ratings which could not be transferred to the new performance management system.

For non-SES employees, performance-related bonuses totalled \$2.98 million, an increase of 6.8 per cent on the \$2.79 million paid in 2007–08).

SES employees rated Outstanding received a 12 per cent bonus; those rated Superior received a six per cent bonus; and those rated Fully Effective received a three per cent bonus. SES bonuses for the 2008–09 period totalled \$1.78 million, an increase of 10.6 per cent on the \$1.61 million paid in 2007-08.

TABLE 19. PERFORMANCE BONUS PAYMENTS BY LEVEL: 2008-09 PERFORMANCE CYCLE

	Number	Aggregated amount (\$'000)	Average amount (\$)	Range of payments (\$)*
Non-SES				
APS 3	31	81	2 619	682–6 618
APS 4	22	79	3 570	2 119–4 963
APS 5	151	498	3 295	739–8 017
APS 6	23	106	4 625	1 801–9 301
Exec. Level 1	302	1 407	4 659	726–11 522
Exec. Level 2**	142	809	5 700	1 116–14 406
Subtotal non-SES	671	2 980	4 441	682–14 406
SES Band 1	141	837	5 936	2 281–17 910
SES Band 2	48	541	11 270	2 221–21 947
SES Band 3	23	398	17 304	3 038–43 125
Subtotal SES	212	1 776	8 377	2 281–43 125
Total	883	4 756	5 386	682–43 125

^{*}Low minimum payment figures are due to the payment of pro-rata bonuses to staff who worked only part of the performance management cycle.

Note: The difference in the amount of performance bonus payments between the table above and the Executive Remuneration disclosures in the Financial Statements at Note 14A is due, inter alia, to the latter not including amounts paid to senior executives employed where the person worked during the financial year wholly or mainly outside Australia (e.g. heads of mission).

^{**}Exec. Level 2 includes medical officers.

Appraisal period from 1 July 2009 to 31 March 2010

The first period of the new performance management system was shortened to nine months (1 July 2009 to 31 March 2010) to allow for the change in timing for subsequent cycles.

Performance-related bonuses for the shortened 2009–10 performance period totalled \$1.94 million (a drop of 59.2 per cent from 2008–09).

For non-SES employees, performance-related bonuses totalled \$1.29 million (a decrease of 56.8 per cent from the \$2.98 million paid in the previous cycle). A total of 783 non-SES employees received bonuses in this performance management period, an increase of 16.7 per cent from 2008–09. However, the decrease in the size of bonus payments this year, compared with 2008-09, reflected changes in the 2009–10 Collective Agreement that introduced a two per cent bonus based on annual salary for eligible employees.

Transitional arrangements in the 2009–10 Collective Agreement included a \$1000 one-off bonus for eligible APS 6 employees totalling \$131 540.

SES bonuses for the shortened 2009–10 cycle totalled \$0.65 million, down from \$1.78 million in 2008–09. This represented a drop of 63.3 per cent. Bonus payments ranged from \$1 535 to \$7 187. Eligible SES officers were paid two per cent bonus on annual base salary, recognising that SES do not have access to incremental advancement. This new arrangement explains the difference in payments from previous cycles.

TABLE 20. PERFORMANCE BONUS PAYMENTS BY LEVEL: 2009–10 PERFORMANCE CYCLE (PERIOD FROM 1 JULY 2009 TO 31 MARCH 2010)

	Number	Aggregated amount (\$'000)	Average amount (\$)	Range of payments (\$)*
Non-SES				
APS 3	37	39	1 066	441–1 103
APS 4	0	_	_	-
APS 5	153	195	1 276	363-1 336
APS 6	142	137	967	283–1 550
Exec. Level 1	311	586	1 885	522–2 031
Exec. Level 2	140	330	2 359	1 235–2 840
Subtotal non-SES	783	1 287	1 643	283–2 840
SES Band 1	132	387	2 929**	1 563–2 985
SES Band 2	49	179	3 652	3 380–3 657
SES Band 3	18	87	4 869	4 316–7 187
Subtotal SES	199	653	3 281	1 535–7 187
Total	982	1 940	1 975	283–7 187

^{*}Low minimum payment figures are due to the payment of pro-rata bonuses to staff who worked only part of the performance management cycle.

Note: The difference in the amount of performance bonus payments between the table above and the Executive Remuneration disclosures in the Financial Statements at Note 14A is due, inter alia, to the latter not including amounts paid to senior executives employed where the person worked during the financial year wholly or mainly outside Australia (e.g. heads of mission).

^{**}The reduction in SES Band 1 bonus payments from 2008–09 reflects in part the new arrangements for EL2 HOM/HOPs to elect either a pay point movement at their substantive EL2 level or an SES bonus payment.

AGENCY RESOURCE STATEMENT AND OUTCOME RESOURCE SUMMARIES

TABLE 21. DEPARTMENT OF FOREIGN AFFAIRS AND TRADE RESOURCE STATEMENT 2009-10

		Actual	Payments	Balance
		available	made	remaining
		appropriation	2009–10	2009–10
		for 2009-10	\$'000	\$'000
		\$'000	(b)	(a) – (b)
		(a)		
Ordinary Annual Services				
Departmental appropriation ¹	_	1,418,871	1,012,217	
Total	_	1,418,871	1,012,217	406,655
Administered expenses				
Outcome 1		393,896	307,966	
Outcome 2		750	265	
Payments to CAC Act Bodies		6,000	3,486	
Total		400,646	311,717	
Total ordinary annual services	A	1,819,517	1,323,933	
Other services ²				
Departmental non-operating				
Equity injections		119,298	22,291	97,007
Previous years' outputs		42,127	39,557	2,570
Total	_	161,425	61,848	99,577
Administered non-operating	_			·
Administered Assets and Liabilities		75,000	0	
Payments to CAC Act Bodies – non-operating		,	0	
Total	_	75,000	0	
Total other services	В	236,425	61,848	
Total available annual appropriations and	_	•		
payments	_	2,055,942	1,385,781	
Special appropriations				
Special appropriations limited by criteria/ entitlement				
Special appropriations limited by amount				
Special Appropriation FMA Act, 1997 section 28			767	
Total special appropriations	С		767	
Special Accounts				
Opening balance		262,835		
Appropriation receipts ³		103,553		
Appropriation receipts – other agencies ⁴		32,261		
Non-appropriation receipts to Special Accounts		24,098		
Payments made		,	119,711	
Total Special Account	D			303,037
Total resourcing and payments A+B+C+D		2,055,942	1,324,700	•
	_	,	,,	
Less appropriations drawn from annual or special appropriations above and credited to				
Less appropriations drawn from annual or special appropriations above and credited to special accounts and/or CAC Act bodies through				
special appropriations above and credited to	_	31,000		

¹ Appropriation Bill (No.1) 2009-10 and Appropriation Bill (No.3) 2009–10 and also includes prior year departmental appropriation and s31 relevant agency receipts.

² Appropriation Bill (No.2) 2009-10 and Appropriation Bill (No.4) 2009-10.

³ Appropriation receipts from DFAT's annual and special appropriations for 2009-10 included above.

⁴ Appropriation receipts from other agencies credited to DFAT's special accounts.

TABLE 22. EXPENSES AND RESOURCES FOR OUTCOME 1

Outcome 1: The advancement of Australia's international, strategic, security and economic interests including through bilateral, regional and multilateral engagement on Australian Government foreign and trade policy priorities.	Budget* 2009–10 \$'000 (a)	Actual Expenses 2009–10 \$'000 (b)	Variation 2009–10 \$'000 (a) – (b)
Program 1.1: Other Departmental – DFAT		(~)	
Departmental expenses			
Ordinary annual services (Appropriation Bill No. 1)	513,849	414,929	98,920
Revenues from independent sources (Section 31)	48,969	74,899	-25,930
Expenses not requiring appropriation in the Budget year	1,809	880	929
Total for Program 1.1	564,627	490,708	73,919
Program 1.2: Payments to International Organisations			
Administered expenses	054.540	000 507	0.007
Ordinary annual services (Appropriation Bill No. 1)	251,510	260,507	-8,997
Total for Program 1.2	251,510	260,507	-8,997
Program 1.3: Public Information Services and Public Diplomacy			
Administered expenses			
Ordinary annual services (Appropriation Bill No. 1)	65,951	59,764	6,187
Total for Program 1.3	65,951	59,764	6,187
Program 1.4: Other Administered			
Administered expenses			
Ordinary annual services (Appropriation Bill No. 1)	85,093	25,130	59,963
Total for Program 1.4	85,093	25,130	59,963
Outcome 1 Totals by appropriation type			
Administered Expenses			
Ordinary annual services (Appropriation Bill No. 1)	402,554	345,401	57,153
Departmental expenses			
Ordinary annual services (Appropriation Bill No. 1)	513,849	414,929	98,920
Revenues from independent sources (Section 31)	48,969	74,899	-25,930
Expenses not requiring appropriation in the Budget year	1,809	880	929
Total expenses for Outcome 1	967,181	836,109	131,072
A	2008-09	2009–10	Variation
Average Staffing Level (number)	2,150	2,017	133
Australian-based staff	1,240	1,294	-54
Locally engaged employees overseas	910	723	187

st Full year budget, including any subsequent adjustment made to the 2009–10 Budget.

TABLE 23. EXPENSES AND RESOURCES FOR OUTCOME 2

Outcome 2: The protection and welfare of Australians abroad and access to secure international travel documentation through timely and responsive travel advice and consular and passport services in Australia and overseas.	Budget* 2009–10 \$'000 (a)	Actual Expenses 2009–10 \$'000 (b)	Variation 2009-10 \$'000 (a) - (b)
Program 2.1: Consular Services (Departmental)			
Departmental expenses			
Ordinary annual services (Appropriation Bill No. 1)	83,220	72,238	10,982
Expenses not requiring appropriation in the Budget year	37	130	_93
Total for Program 2.1	83,257	72,368	10,889
Program 2.2: Passport Services (Departmental)			
Departmental expenses			
Ordinary annual services (Appropriation Bill No. 1)	203,821	176,922	26,899
Expenses not requiring appropriation in the Budget year	88	318	-230
Total for Program 2.2	203,909	177,240	26,669
Program 2.3: Consular Services (Administered)			
Administered expenses			
Ordinary Annual Services (Appropriation Bill No. 1)	200	12	188
Travellers' Emergency Loans	550	228	322
Total for Program 2.3	750	240	510
Program 2.4: Passport Services (Administered)			
Administered expenses			
Special appropriations	650	722	-72
Total for Program 2.4	650	722	-72
Outcome 2 Totals by appropriation type			
Administered Expenses			
Ordinary annual services (Appropriation Bill No. 1)	200	12	188
Other Administered Appropriation Items	550	000	200
Travellers' Emergency Loans	550 650	228 722	322 -72
Special appropriations	650	122	-12
Departmental expenses Ordinary annual services (Appropriation Bill No. 1)	287,041	249,160	37,881
Expenses not requiring appropriation in the Budget year	125	448	-323
Total expenses for Outcome 2	288,566	250,570	37,996
	_55,555		-1,000
	2008-09	2009–10	Variation
Average Staffing Level (number)	994	970	24
Australian-based staff	662	532	130
Locally engaged employees overseas	332	438	-106

^{*} Full year budget, including any subsequent adjustment made to the 2009-10 Budget.

TABLE 24. EXPENSES AND RESOURCES FOR OUTCOME 3

Outcome 3: A secure Australian Government presence overseas through the provision of security services and information and communications technology infrastructure, and the management of the Commonwealth's overseas owned estate.	Budget* 2009-10 \$'000 (a)	Actual Expenses 2009–10 \$'000 (b)	Variation 2009–10 \$'000 (a) – (b)
Program 3.1: Foreign Affairs and Trade Operations			
Departmental expenses			
Ordinary annual services (Appropriation Bill No. 1)	152,757	107,501	45,256
Expenses not requiring appropriation in			
the Budget year	59	196	-137
Total for Program 3.1	152,816	107,697	45,119
Program 3.2: Overseas Property			
Departmental expenses			
Special Accounts	70,007	67,929	2,078
Total for Program 3.2	70,007	67,929	2,078
Outcome 3 Totals by appropriation type			
Departmental expenses			
Ordinary annual services (Appropriation Bill No. 1)	152,757	107,501	45,256
Special Accounts	70,007	67,929	2,078
Expenses not requiring appropriation in			
the Budget year	59	196	-137
Total expenses for Outcome 3	222,823	175,626	47,197
	2008-09	2009-10	Variation
Average Staffing Level (number)	511	589	-78
Australian-based staff	309	317	-8
Locally engaged employees overseas	202	272	-70

^{*} Full year budget, including any subsequent adjustment made to the 2009-10 Budget.

OCCUPATIONAL HEALTH AND SAFETY

Information in this appendix is provided in accordance with section 74 of the *Occupational Health and Safety Act 1991* (the OHS Act).

Health and safety management arrangements

The department attaches a high priority to the health, safety and wellbeing of its employees and is committed to facilitating an organisational culture that actively seeks to improve work practices and to foster attitudes which sustain healthy and safe work environments. The department's Health and Safety Management Arrangements (HSMA) provide the structural framework within which OH&S is managed, and outline the responsibilities of management, supervisors, employees and their representatives.

The department's Workplace Relations Committee (WRC), Occupational Health and Safety sub-committee meets quarterly, representing the collective interests of the employer, employees, contractors, clients and visitors. OH&S forums also operate in state and territory offices and at overseas posts. The forums facilitate cooperation on OH&S matters between management and employees and assist in the dissemination of health and safety information.

Potential Comcare clients include all of our APS employees located in Australia and overseas and some locally engaged staff at overseas posts. The case manager is also available to assist staff not covered by Comcare, including locally engaged staff covered under overseas insurance arrangements and contract employees.

Initiatives taken during the year to ensure the health, safety and welfare at work of employees and contractors

The OH&S/rehabilitation case manager arranged for external ergonomic consultants to undertake 97 individual work-station assessments for employees and three group work-station awareness sessions. Seventy-one in-house work-station assessments were undertaken by the OH&S Manager. Training in safe lifting and handling techniques was provided by an external consultant. The department continued to provide first aid training and maintain a register of first aid trained staff on the department's intranet. This includes 84 staff in Canberra and 212 staff in state and territory offices and overseas posts. Health and safety awareness messages (throughout Australia and overseas) were conveyed through the department's SATIN network. Other measures included employer-subsidised eyesight testing for screen-based work and training for fire wardens and health and safety representatives. The department offered influenza vaccinations to employees covered by the 2009-10 Collective Agreement.

Health and safety outcomes achieved

Sixty-nine OH&S incidents were reported to the OH&S/rehabilitation case manager in accordance with the department's incident notification and reporting procedures. Relevant remedial action was undertaken to eliminate or minimise recurrences. The OH&S/rehabilitation case manager continued to liaise with the department's Medical Unit, the Staff Counselling Office and personnel and property managers to promote a safe and healthy workplace.

Reporting requirements under the Act

One incident was notified to Comcare under section 68 of the Act.

No directions were given to the department under section 45 of the Act.

No notices were issued under section 29, section 46 or section 47 of the Act.

No investigations were conducted.

TABLE 25. OCCUPATIONAL HEALTH AND SAFETY STATISTICS

	2007-08	2008-09	2009–10
Total departmental staff covered by Comcare (includes employees located in Australia, Australia-based employees overseas and, where applicable, locally engaged staff overseas)	2577	2704	2874
Number of claims accepted by Comcare:			
• falls, trips and slips	3	4	4
hitting objects	0	1	1
being hit by a moving object	2	1	0
sound and pressure	0	1	2
body stressing	8	4	4
• heat/chemical, biological or other substances	2	0	0
mental stress	2	2	1
• other	1	0	2
Total	18	13	14
Average cost of compensation claims to date*	\$14 393	\$2 312	\$5 350
Departmental premium for Comcare coverage (as a percentage of total departmental wages and salaries) as at 30 June 2010**	0.52	0.76	0.50

^{*} Based on customer information data compiled by Comcare as at 30 June 2010; covers cost of sick leave taken and hospital/medical/ pharmaceutical costs. These figures are represented in the year the injury or illness occurred and can change from year to year as additional claims are lodged or costs incurred.

^{**} The Comcare coverage premium for current and previous years is reviewed annually by Comcare based on the changes during the year in the number of claims and the average cost of all claims relating to injury or illness.

FREEDOM OF INFORMATION

This statement is provided in accordance with section 8 of the *Freedom of Information Act* 1982 and is correct to 30 June 2010. It covers:

- · the organisation, functions and decision-making powers of the department
- access to records under the Freedom of Information Act 1982
- access to records under the Archives Act 1983
- outside participation
- · categories of documents
- · registers of Australian births overseas
- documents for sale and free of charge.

Organisation, functions and powers

The broad functions of the department are described in the Departmental Overview in Section 1 of this report. A chart showing the department's senior executive structure as at 30 June 2010 appears on page 13. Further information on the organisation of the department can be found in Section 3: Corporate Management and Accountability. Legislation administered by the department is published in the Administrative Arrangements Order, which is available at http://www.dpmc.gov.au/parliamentary/docs/aao.pdf

Access to records under the Freedom of Information Act 1982

The *Freedom of Information Act 1982* extends the right to obtain access to documents in the Government's possession. Access is limited only by exemptions that protect essential public interests and the private and business affairs of people about whom departments and statutory authorities collect and hold information.

Members of the public seeking access to documents should lodge a formal Freedom of Information request. This must be made in writing, be accompanied by the \$30 application fee, and include a telephone number, a fax number (if available) and an address within Australia to which notifications are to be addressed. Requests should be sent to:

Director, Freedom of Information Section Department of Foreign Affairs and Trade R G Casey Building John McEwen Crescent Barton ACT 0221

Tel: (02) 6261 3775 Fax: (02) 6261 2144 The department's state and territory offices can also be contacted for this purpose (see inside back cover of this annual report for contact details).

Decisions on granting access to documents under the *Freedom of Information Act 1982* are generally made by the departmental Senior Executive Service member responsible for the work area to which the request relates.

The department levies the applicable fees and charges imposed under the Freedom of Information Regulations (Fees and Charges). Such fees and charges may be remitted, reduced or not imposed for any reason, including if grounds of financial hardship or general public interest can be established. Further advice regarding fees and charges may be obtained from the department's FOI Section.

Access to records under the Archives Act 1983

Currently an application can be lodged with the National Archives of Australia for public access to records that are in the 'Open Period' – i.e. records that are 30 or more years old. However, with the introduction of the *Freedom of Information Amendment (Reform) Act 2010* the 'Open Period' will be reduced to 20 years, over a phasing-in period of 10 years, commencing on 1 January 2011.

Inquiries regarding public access to archival records under the *Archives Act 1983* should be addressed to:

National Archives of Australia PO Box 7425 Canberra Business Centre ACT 2610

Tel: 1300 886 881 Fax: 1300 886 882

The Archives Act 1983 also allows the department to grant approved individuals special access to records not generally available to the public. Inquiries about eligibility for special access should be addressed to:

Document Access Unit Information Resources Branch Department of Foreign Affairs and Trade R G Casey Building John McEwen Crescent Barton ACT 0221

Tel: (02) 6261 9836 Fax: (02) 6261 1445

The department publishes a comprehensive range of public information on our website at http://www.dfat.gov.au/.

See Program 1.1.13 for further information on the department's processing of FOI and archival access examination requests.

Outside participation

Members of the public are able to write to the portfolio minister about the range of policy and other matters dealt with by the department.

The department is open to the views of outside organisations and provides opportunities for members of the community to contribute to developing aspects of Australia's international relations through:

Representation on various bodies

- Australia-China Council
- Australia France Foundation (whose director is located in the Australian embassy in Paris)
- Australia-India Council
- Australia-Indonesia Institute
- Australia International Cultural Council
- Australia–Japan Foundation
- Australia–Korea Foundation
- Australia–Malaysia Institute
- Australian National Commission for UNESCO
- Australia–Thailand Institute
- Council for Australian–Arab Relations
- Council on Australia Latin America Relations
- National Consultative Committee on International Security Issues

Consultations regarding Australia's multilateral, regional and bilateral trade negotiations

- state and territory governments
- industry associations, peak bodies and organisations
- · companies and business people
- non-government organisations and public interest and community groups
- academic institutions
- individuals seeking consultation
- individuals or groups responding to calls for public submissions
- statutory authorities

Consultations regarding development and prosecution of Australia's approach to dispute settlement cases and issues in the WTO through the department's WTO disputes inquiry point	 companies and business people industry associations, peak bodies and organisations other groups and individuals seeking consultation
Formal arrangements for consultations with interested bodies on trade-related matters	statutory authoritiesIntellectual Property Consultative Group
Consultations regarding Australian participation in international expositions	 companies and business people industry associations, peak bodies and organisations state and territory governments
Consultation on Australia's policy approach to the Asia-Pacific Economic Cooperation (APEC) forum	 APEC Business Advisory Council (ABAC) Australian Chapter of the Pacific Economic Cooperation Committee (PECC)
Consultation on security in the Asia-Pacific region	academic communityforeign and strategic policy institutions
Business relations programs operated by the department's state and territory offices	 companies and business people identified interest groups and stakeholders within each state and territory
Liaison regarding agriculture, industrial products and services	 Commonwealth agencies with relevant technical competencies Industry associations, peak bodies and organisations state and territory governments
Consultations concerning negotiations affecting specific multilateral environment treaties	 environmental organisations industry associations, peak bodies and organisations state and territory governments

Regular exchanges of views	 Amnesty International and other human rights organisations United Nations Association of Australia
Consultations on international humanitarian law	 Australian Red Cross International Committee of the Red Cross
Consultations regarding Australia's approach to human rights	non-government organisations
Consultations on Antarctica	tourism companiesnon-government organisations
Consultations concerning UN sanctions	 industry and business associations, peak bodies and organisations/other groups
Consultations concerning the freezing of terrorist assets	Australia's financial sector
Consultations on nuclear non-proliferation, disarmament and arms control issues	non-government organisations
Consultation with bodies on promoting awareness and use of the department's travel advisories	 Australian Federation of Travel Agents and other peak travel industry bodies smartraveller Consultative Group

Categories of documents

Documents are captured, managed and maintained in accordance with the department's recordkeeping policy. Documents not needed for current business are transferred into archival custody or destroyed in accordance with an authorised disposal schedule. Australia's overseas posts have document holdings of their own, which may parallel or complement those the department holds in Canberra and in state and territory offices.

The department has extensive document holdings including:

Documents relating to relations and communications with foreign governments, the United Nations, United Nations agencies and other international organisations

- briefs for Australian delegations and ministers visiting overseas
- cables, minutes, memorandums, file notes and emails
- database of ministerial commitments
- discretionary grants program annual review papers
- documents and database records relating to foreign diplomatic and consular missions, international organisations and personnel in Australia
- documents and database records relating to visa applications referred for clearance under Public Interest Criteria 4003 of the Migration Regulations
- documents received from foreign governments, including notes verbale and aides-mémoire
- documents received from the UN, UN agencies and other international organisations, including notes verbale
- · documents relating to human rights
- documents relating to international environment policy and programs
- programs for ministers visiting overseas
- reports on meetings and conferences
- submissions to portfolio ministers and senior officers
- texts of speeches and press statements on foreign affairs and trade

Documents relating to the administration of UN sanction enforcement laws

- applications for permits under UN sanction enforcement laws and associated documents
- documents and written information produced under s30 of the Charter of the UN Act
- other correspondence and inquiries relating to the implementation of UN sanctions in Australia

Documents relating to treaties

- arrangements of less-than-treaty status
- Australian treaty collection
- database of all treaties to which Australia is a party and related metadata including access to texts via the electronic Australian Treaties Library maintained by the Australasian Legal Information Institute
- documents and databases relating to multilateral and bilateral treaties and arrangements
- national interest analyses on treaties submitted to Parliament's Joint Standing Committee on Treaties

Documents relating to multilateral, regional and bilateral trade policy, including negotiations for trade agreements and the World Trade Organization

- briefs for Australian delegations and ministers visiting overseas
- · cables, minutes, memorandums, file notes and emails
- submissions to portfolio ministers and senior officers
- · draft agreements and negotiating texts
- official WTO documents, including reports, meeting agendas, declarations, statements and technical working papers
- reports on meetings and conferences
- texts of speeches and press statements on trade issues
- reports and papers analysing the impact of trade liberalisation and other aspects of trade policy
- submissions from stakeholders
- documents received from foreign governments
- statistical trade data

Documents relating to international security issues, including disarmament, arms control and nuclear non-proliferation

- briefs for Australian delegations and ministers visiting overseas
- · cables, minutes, memorandums, file notes and emails
- documents and database records relating to international counter-terrorism cooperation
- documents and database records relating to the negotiation and implementation of international security treaties to which Australia is a party
- texts of speeches and press statements on international security issues
- submissions to portfolio ministers and cabinet
- reports and strategic policy papers analysing crosscutting global, political and strategic issues

Documents relating to public diplomacy, including information and cultural programs

- documents relating to cultural promotion activities and visits programs
- documents relating to international expositions
- documents relating to public diplomacy and advocacy
- documents relating to international scholarships
- public information materials projecting Australia and its policies overseas on film, video cassette, radio tape, CD, slide, DVD and written forms

Documents relating to the history of the portfolio

- publications register
- research papers and drafts of manuscripts and related material compiled to inform authors and editors preparing material for publication in stand-alone publications and/or series papers (note: publications are available for purchase from the department's website at: www.dfat.gov.au/publications. Draft manuscripts may also be held by the National Archives of Australia and other research institutes.)

Documents relating to passports and secure travel identification

- · documents on fraud investigations
- documents related to seizure of foreign passports under the Foreign Passports (Law Enforcement and Security) Act 2005
- records of passport issue details, electronic record of passport applications and relevant attachments
- working files, including passport case files and case management databases, and correspondence related to issuing passports and other travel documentation under the Australian Passports Act 2005

Documents relating to provision of consular services to Australian citizens abroad

- emergency task force papers
- working files, including consular case files and case management databases and correspondence
- documents on consular contingency plans in relation to the department's operations abroad

Documents relating to overseas property management

 documents relating to overseas property management, including maintenance records, leasing and security

Documents relating to personnel management

- information on employment histories and biographical details
- documents and databases relating to human resources management including personnel records and documents on personnel planning, conditions of service, career development counselling, discipline, reviews undertaken pursuant to section 33 of the Public Service Act 1999 and termination matters
- documents and databases relating to staff employed overseas (locally engaged staff), their salaries, conditions, classifications and numbers
- personal security files on security-cleared personnel
- · records of travel, removals and storage
- training material in various forms

Documents relating to financial management

- documents and database records relating to procurement and contract management including résumés and contracts for contractors/consultants
- documents and databases relating to budget resources management and property and accommodation matters within Australia
- documents relating to funding, financial operations, debtors and payment of claims in Australia and overseas
- financial and expenditure records

Documents relating to internal departmental administration

- documents and databases relating to the design, implementation and operation of the department's electronic business systems
- documents on personnel security, physical and protective security, funding of protective security measures, post inspection reports, technical and information technology security, and contingency plans in relation to the department's operations abroad and in Australia
- internal procedures and instructions including sets of administrative circulars and master sets of *DFATNEWS*, an internal departmental bulletin

Documents relating to parliamentary services

- ad hoc reports on overseas official travel by federal and state members of parliament
- briefings for ministers on possible parliamentary questions, records of appearances by departmental officers before the Joint Standing Committee on Foreign Affairs, Defence and Trade, and other parliamentary committees
- Cabinet submissions and decisions
- Federal Executive Council minutes and accompanying documentation
- ministerial correspondence
- Portfolio Budget Statements and Portfolio Additional Estimates Statements

Documents relating to legal matters

 documents and database records relating to litigation, legal advice, international legal process, FOI, Ombudsman and *Privacy Act 1988* matters Documents relating to the Export Finance and Insurance Corporation Act 1991 documents and database records related to policy and transactional issues under the Export Finance and Insurance Corporation Act 1991 (note: EFIC's activities under parts 4 and 5 of the Act are exempt from the Freedom of Information Act 1982)

Registers of Australian births overseas

The Department of Immigration and Citizenship (DIAC) records details of Australians born overseas. People may seek extracts from the registers through that department. Consular officials of the Department of Foreign Affairs and Trade performing functions under the *Australian Citizenship Act 2007* at Australian overseas posts also maintain registers of Australians born overseas. Although data entered in our registers are regularly notified to DIAC, the registers themselves are held at the posts concerned. People may request and obtain extracts from the relevant posts.

Documents for sale and free of charge

A range of documents, including the department's annual report, are available either for purchase or free of charge from the department. Many documents are presented in electronic form on the publicly accessible websites maintained by the department at http://www.dfat.gov.au/ and at http://www.dfat.gov.au/publications/.

INQUIRIES BY PARLIAMENTARY COMMITTEES

During the review period, the department provided submissions and/or gave evidence to the following parliamentary committees.

Senate Standing Committee on Foreign Affairs, Defence and Trade

- Supplementary Estimates 2009–10, hearing attended on 22 October 2009
- Additional Estimates 2009–10, hearing attended on 11 February 2010
- Budget Estimates 2010–11, hearings attended on 2 and 3 June 2010
- Inquiry into matters relating to the Torres Strait Region, submission made in October 2009, hearings attended 18 December 2009 and 18 June 2010

Joint Standing Committee on Foreign Affairs, Defence and Trade

- Inquiry into Human Rights Mechanisms and the Asia Pacific, hearing attended on 13 August 2009
- Inquiry into Australia's Trade and Investment Relations with Asia, the Pacific and Latin America, submission made in November 2009, hearing attended on 25 November 2009
- Inquiry into Australia's Relationship with the countries of Africa, submission made in March 2010, hearing attended on 20 April 2010

Standing Committee on Public Works

 Inquiry into Midlife Engineering Services Refurbishment of the Australian Embassy, Paris, submission made in September 2009, hearing attended on 26 October 2009

Senate Education, Employment and Workplace Relations Committee

 Inquiry into the Welfare of International Students, submission made in September 2009, hearing attended on 18 September 2009

Senate Standing Committee on Rural and Regional Affairs and Transport

 Inquiry into the possible impacts and consequences for public health, trade and agriculture of the Government's decision to relax import restrictions on beef, submission made in November 2009 and hearings attended on 14 December 2009, 5 February 2010, 22 February 2010, 25 February 2010 and 14 May 2010

Joint Standing Committee on Treaties

Departmental officers appeared before the Joint Standing Committee on Treaties in respect of proposed treaty actions.

The department appeared on 17 August 2009 in respect of:

 Optional Protocol to the Convention on the Safety of United Nations and Associated Personnel

The department appeared on the **7 September 2009** in respect of:

- Proposed Amendment of the Articles of Agreement of the International Monetary Fund to Enhance Voice and Participation in the International Monetary Fund—adopted by the IMF Board of Governors on 28 April 2008
- Proposed Amendment of the Articles of Agreement of the International Monetary Fund to Expand the Investment Authority of the International Monetary Fund—adopted by the IMF Board of Governors on 5 May 2008
- Proposed Amendment of the Articles of Agreement of the International Bank for Reconstruction and Development to Enhance Voice and Participation in the International Bank for Reconstruction and Development—adopted by the IBRD Board of Governors on 30 January 2009
- Convention between Australia and New Zealand for the Avoidance of Double
 Taxation with Respect to Taxes on Income and Fringe Benefits and the Prevention of
 Fiscal Evasion

The department appeared on the **14 September 2009** in respect of:

- Agreement between the Government of Australia and the Government of Jersey for the Allocation of Taxing Rights with respect to Certain Income of Individuals and to Establish a Mutual Agreement Procedure in respect to Transfer Pricing Adjustments
- Agreement between the Government of Australia and the Government of Jersey for the Exchange of Information with Respect to Taxes
- Second Protocol Amending the Agreement between Australia and the Kingdom of Belgium for the Avoidance of Double Taxation and the Prevention of Fiscal Evasion with Respect to Taxes on Income

The department appeared on **1 February 2010** in respect of:

 Agreement between Australia and the Republic of Lebanon regarding Cooperation on Protecting the Welfare of Children

The department appeared on **22 February 2010** in respect of:

- Measure 16 (2009) Amendment of Annex II to the Protocol on Environmental Protection to the Antarctic Treaty
- Extradition Treaty between Australia and the Republic of India
- Treaty between Australia and the Republic of India on Mutual Legal Assistance in Criminal Matters

The department appeared on 15 March 2010 in respect of:

 Agreement on Cooperative Enforcement of Fisheries Laws between Australia and France in the Maritime Areas Adjacent to the French Southern and Antarctic Territories, Heard Island and the McDonald Islands

The department appeared on 10 May 2010 in respect of:

- Czech Republic on social security and agreement with the former Yugoslav Republic of Macedonia on social security
- Exchange of letters amending the agreement with New Zealand concerning a joint food standards system

Briefings provided to parliamentary committees

The department provided briefings to the following committees:

Senate Foreign Affairs, Defence and Trade References Committee

Burma on 25 February 2010

Joint Standing Committee on Foreign Affairs, Defence and Trade

- South Pacific Forum on 16 September 2009
- Human Rights Council's Universal Periodic Review on 13 May 2010

Standing Committee on Health and Ageing

Torres Strait Treaty on 19 August 2009 and 2 September 2009

MATTERS BEFORE COURTS AND ADMINISTRATIVE TRIBUNALS

During the year the department was involved in the following matters before courts and administrative tribunals.

Courts

The department continued to assist an inquiry by the Coroner's Court of Victoria into the death of an Australian overseas.

The department pursued costs awarded in the department's favour in three matters and recovered costs in relation to one other matter.

The department was involved in a Federal Court action brought against the Commonwealth alleging that the Commonwealth was complicit in the maltreatment of an Australian overseas.

The Full Federal Court unanimously upheld a decision by the Minister for Foreign Affairs that the plaintiff's presence in Australia was contrary to Australia's foreign policy interests.

A Federal Court decision regarding the Minister's decision to cancel a passport was remitted by consent to the Administrative Appeals Tribunal for a re-hearing.

The department continued to be involved in two employment actions in overseas courts brought by two former locally engaged staff members.

The department continued to defend an appeal with respect to an employment action brought in a foreign court by a former locally engaged staff member.

The department continued to defend an employment action brought in a foreign court by a former locally engaged staff member seeking reinstatement.

The department continued to oppose appeals with respect to employment actions brought in a foreign court by two former locally engaged staff members.

A plaintiff discontinued a High Court action against the department to recover costs in relation to previous litigation.

The department settled a workplace relations action brought against the Commonwealth in the Federal Magistrates Court.

The department settled an employment action brought in a foreign court by a former fixedterm local contractor.

The department continued to seek a settlement relating to an unfair dismissal action brought in a foreign court by a former locally engaged staff member.

The department settled an action brought by the department in a foreign court in relation to a locally engaged staff member's employment.

The department settled an action brought in a foreign Court by a former attached agency locally engaged staff member relating to personal injury suffered in the course of employment.

The department continued to defend an employment action brought in a foreign court by a former household staff member of a departmental officer at an overseas post seeking reinstatement.

The department was involved (as a non-party) in an appeal by a former employee at an overseas post against the decision of the local labour inspector. The appeal was dismissed.

The department continued to defend claims for unfair dismissal brought by former employees following redundancies at an overseas post.

The department continued to defend an appeal by a claimant against the decision of a foreign court rejecting a claim against the department for alleged loss of a passport.

The Federal Court summarily dismissed action brought against the Commonwealth alleging that the Commonwealth refused to take action in regards to a number of crimes allegedly committed by Australians overseas.

The department continued to defend against property-related proceedings brought in a foreign court by the current owner of land formerly owned by the Commonwealth.

The Commonwealth defended a defamation case brought in the Supreme Court of New South Wales relating, inter alia, to a communication made by a departmental officer.

The ACT Supreme Court made a finding against the department in relation to a rent review determination.

A foreign court dismissed on its own motion an action brought by a private individual against eight state-party defendants, including Australia, alleging the defendants had defamed Christianity.

The department continued to defend a claim involving the sale of a motor vehicle at an overseas post.

The department continued to be involved in proceedings for fraud against a former employee at an overseas post.

The department recovered costs arising out of an overseas accident-related litigation.

The department continued to be involved in a series of actions brought in another country for damages relating to alleged child abduction in Australia. The actions have been dismissed by the overseas courts but the applicant continues to seek a review of his appeal.

We continue to comply with discovery, subpoena and other document production obligations in a range of matters, including matters brought against the Commonwealth and other Australian Government agencies.

The department pursued costs awarded in the department's favour in relation to the department's compliance with a subpoena.

The department was regularly involved in the service of documents through the diplomatic channel relating to private litigation brought overseas and in Australia, and from time to time in the service of documents on foreign governments under the *Foreign States Immunities Act 1985*.

Administrative tribunals

The department continued to be involved in applications before the Administrative Appeals Tribunal (AAT) concerning passports matters. During the year one application for review was dismissed and one application was upheld in the applicants favour. Three applications were withdrawn by the department, and five were withdrawn by the applicant. At the end of the financial year there were 11 active applications before the AAT for review of passport decisions. Eight applications were on hold or adjourned.

A small claim in the ACT Civil and Administrative Tribunal against the department as Second Respondent was dismissed by consent.

The department was the respondent in five applications to the AAT in relation to decisions made under the *Freedom of Information Act 1982*. Three matters were dismissed and two were settled by consent.

A foreign tribunal dismissed an action brought against the department alleging breach of contract in relation to the relocation of an Australian mission overseas.

The department settled an employment action brought in a foreign tribunal by an attached agency locally engaged staff member.

A claim was made against the department to the Australian Human Rights Commission for discrimination and breach of the applicant's human rights in relation to the handling of the claimant's application for an Australian passport. The complaint was conciliated and is now closed.

A complaint was made against the department to the Australian Human Rights Commission. The complainant alleged that the department discriminated against him on the basis of his race. The complaint was discontinued by the Australian Human Rights Commission.

A complaint was made against the department to the Australian Human Rights Commission. The complainant alleged that the department discriminated against him on the basis of his disability. The complaint was discontinued by the Australian Human Rights Commission.

APPFNDIX 8

ECOLOGICALLY SUSTAINABLE DEVELOPMENT AND ENVIRONMENTAL PERFORMANCE

This appendix comprises the department's report on its ecologically sustainable development and environmental performance as required by section 516A of the *Environment Protection and Biodiversity Conservation Act* 1999.

How the activities of the department, and the administration of legislation by the department, accorded with the principles of ecologically sustainable development (ESD)

The department has sought to ensure that, where possible, its policy activities and other operations have accorded with and enacted ESD principles. It has pursued these principles through a variety of activities including its work on multilateral environment agreements, international legal frameworks and trade policy. These principles were also applied in our public diplomacy.

How the department's outcomes contributed to ESD

Outcome 1 – The advancement of Australia's international strategic, security and economic interests including through bilateral, regional and multilateral engagement on Australian Government foreign and trade policy priorities

The department contributed to ESD through participation in international and bilateral negotiations across a range of policy areas related to the environment and sustainable development.

Outcome 2 – The protection and welfare of Australians abroad and access to secure international travel documentation through timely and responsive travel advice and consular and passport services in Australia and overseas

The N-Series Passport, launched in May 2009, uses Australian Paper's 100 per cent carbon neutral ENVI paper range, which is Greenhouse Friendly as certified by the Department of Climate Change and Energy Efficiency.

Outcome 3 – A secure Australian Government presence overseas through the provision of security services and information and communications technology infrastructure, and the management of the Commonwealth's overseas owned estate

The department contributed to ESD in its management of the overseas estate.

Effect of the department's activities on the environment

The department's operations in Canberra, our overseas posts and state and territory offices have a range of impacts on the environment. Measures to address these impacts are outlined below.

Measures being taken by the department to minimise the impact of its activities on the environment

The department retained certification for its Environmental Management System (EMS) for its activities in the R G Casey Building. On 27 May 2010, the department's accredited external EMS auditor conducted a one-day surveillance audit against the international standard, ISO14001:2004 and found that the department remained in compliance. The auditor was satisfied that the department had continued to improve its environmental performance.

In the R G Casey Building, the department has taken further steps to reduce its carbon emissions, including by replacing halogen and incandescent light bulbs as they wear out with more energy efficient bulbs, and by installing an automatic light switch-off system that switches lights off at 7pm every evening. The department has continued to explore further ways of reducing energy consumption, including through environmentally sustainable procurement.

The department has complemented its recycling and waste management procedures with the introduction of shredded paper recycling. Shredded paper is collected and used in soil as mulch and to improve soil aeration while reducing the compaction of clay. Since May 2009, 5.45 tonnes of shredded paper has been collected and consequently been diverted from becoming landfill waste.

Café Brindabella, located in the R G Casey Building, continued to provide strong support for the EMS. The cafe maintained its 20-cents levy on takeaway cups, aimed at reducing waste. Since 2004, \$115 675 has been raised by the levy and the monies donated to Greening Australia for the planting of Australian native trees in areas affected by the 2003 Canberra bushfires.

Mechanisms for reviewing and increasing the effectiveness of these measures

The EMS measures the effectiveness of the department's efforts to minimise the negative impacts of its operations on the environment. The EMS Committee meets regularly to review environmental performance and to consider future improvements. Internal and external EMS audits are undertaken and there is regular monitoring of statistical data on waste. Energy consumption is monitored monthly, and comparisons of annual energy consumption are undertaken to assess the department's energy reduction performance.

PURCHASER-PROVIDER ARRANGEMENTS

The department provides management and administration services to other Australian Government agencies at our overseas missions. This ensures consistency and efficient use of resources and avoids duplication of effort (in accordance with the Prime Minister's Directive – *Guidelines for Management of the Australian Government Presence Overseas*). We manage these arrangements through a **Service Level Agreement (SLA)**.

In 2009–10, the department provided services under the SLA to:

Airservices Australia

Attorney-General's Department

AusAID (Australian Agency for International Development)

Australian Centre for International Agricultural Research (ACIAR)

Australian Customs and Border Protection Service

Australian Federal Police (also includes the Australian Federal Police Protective Service)

Australian National University

Australian Nuclear Science and Technology Organisation

Australian Security Intelligence Organisation

Australian Taxation Office

Australian Trade Commission (Austrade)

Bureau of Meteorology

Commonwealth Scientific and Industrial Research Organisation (CSIRO)

Department of Agriculture, Fisheries and Forestry

Department of Climate Change and Energy Efficiency

Department of Defence

Department of Education, Employment and Workplace Relations

Department of the Environment, Water, Heritage and the Arts

Department of Families, Housing, Community Services and Indigenous Affairs

Department of Finance and Deregulation

Department of Health and Ageing (Therapeutic Goods Administration)

Department of Immigration and Citizenship

Department of Infrastructure, Transport, Regional Development and Local Government

Department of Innovation, Industry, Science and Research

Department of the Prime Minister and Cabinet

Department of Resources, Energy and Tourism

Department of Veterans' Affairs

National Library of Australia

Office of National Assessments

The Treasury

The main purchasers of services under the SLA are the Department of Immigration and Citizenship, Department of Defence, AusAID, Australian Federal Police and Department of Education, Employment and Workplace Relations.

The department also has purchaser–provider arrangements to provide **information and communications technology (ICT) services** to Australian Government agencies with staff at our overseas missions and at a number of agency locations within Australia. In 2009–10 we provided ICT services to the following agencies:

Attorney-General's Department

AusAID (Australian Agency for International Development)

Australian Antarctic Division (Department of the Environment, Water, Heritage and the Arts)

Australian Centre for International Agricultural Research (ACIAR)

Australian Customs and Border Protection Service

Australian Federal Police

Australian Fisheries Management Authority

Australian Nuclear Science and Technology Organisation

Australian Radiation Protection and Nuclear Safety Agency

Australian Security Intelligence Organisation

Australian Taxation Office

Australian Trade Commission (Austrade)

Australian Transaction Reports and Analysis Centre

Bureau of Meteorology

Commonwealth Scientific and Industrial Research Organisation (CSIRO)

Department of Agriculture, Fisheries and Forestry

Department of Broadband, Communications and the Digital Economy

Department of Climate Change and Energy Efficiency

Department of Defence

Department of Education, Employment and Workplace Relations

Department of the Environment, Water, Heritage and the Arts

Department of Families, Housing, Community Services and Indigenous Affairs

Department of Finance and Deregulation

Department of Health & Ageing

Department of Human Services

Department of Immigration and Citizenship

Department of Infrastructure, Transport, Regional Development and Local Government

Department of Innovation, Industry, Science and Research

Department of the Prime Minister and Cabinet

Department of Resources, Energy and Tourism

Department of Veterans' Affairs

Export Finance and Insurance Corporation

Geoscience Australia

National Library of Australia

Office of National Assessments

Office of the Official Secretary to the Governor-General

Parliamentary Relations Office

The Treasury

The department has purchaser–provider arrangements with other Australian Government and state government agencies under which we provide **payroll services** to staff of other agencies overseas. In 2009–10 we provided payroll services to the following agencies:

Attorney-General's Department

Australian Customs and Border Protection Service

Australian National University

Australian Taxation Office

Department of Agriculture, Fisheries and Forestry

Department of Climate Change and Energy Efficiency

Department of Education, Employment and Workplace Relations

Department of the Environment, Water, Heritage and the Arts

Department of Finance and Deregulation

Department of Infrastructure, Transport, Regional Development and Local Government

Department of Innovation, Industry, Science and Research

Department of the Prime Minister and Cabinet

Department of Resources, Energy and Tourism

Department of Veterans' Affairs

National Library of Australia

Office of National Assessments

Western Australian Department of the Premier and Cabinet

ADVERTISING AND MARKET RESEARCH

As required under Section 311A of the *Commonwealth Electoral Act 1918*, following is a list of agencies and organisations contracted by the department (including at overseas posts) to provide advertising and market research services. The list includes payments above \$11 200.

During 2009–10, the Department of Foreign Affairs and Trade conducted a *smartraveller* advertising campaign. Further information on that campaign is available at http://www.dfat.gov.au and in the reports on Australian Government advertising that are prepared by the Department of Finance and Deregulation. Those reports are available at http://www.finance.gov.au/advertising/index.html.

TABLE 26. ADVERTISING AND MARKET RESEARCH

Agencies/Organisations	Service provided	Program	Amount (\$)
Advertising agencies			
KWP Advertising Pty Ltd	Advertising for smartraveller Phase II	2.1	11 242
Market research organisation	s		
Stamford Interactive Pty Ltd	smartraveller.gov.au content and structure review	2.1	56 474
Open Mind Research Group Holdings Pty Ltd	Review and market testing of changes to the consular services charter and evaluation of travel advisories	2.1	42 570
Colmar Brunton Social Research	Evaluation of <i>smartraveller</i> Phase II campaign	2.1	74 129
Polling and direct mail organic	sations		
no payments to report			
Media advertising organisatio	ns		
Telstra	White Pages directory listings	1.1	228 199
Adcorp Australia Ltd	Advertising for general recruitment	1.1	76 596
Adcorp Australia Ltd	Advertising for Australia–China Council Grants Program	1.1	17 688
Adcorp Australia Ltd	Advertising for Council on Australia Latin America Relations Grants Program	1.1	13 518
Adcorp Australia Ltd	Advertising for Australia–Malaysia Institute Grants Program	1.1	25 946
Adcorp Australia Ltd	Advertising for Australia–Thailand Institute Grants Program	1.1	15 247
Adcorp Australia Ltd	2010 Major Grants Program advertising	1.1	17 028
McCann Worldgroup (trading as Universal McCann)	Advertising for <i>smartraveller</i> Phase II	2.1	1 967 483
TOTAL			2 546 121

Figures may not add due to rounding.

GRANTS AND CONTRIBUTIONS

Table 27 provides a list of the grants programs administered or managed by the department in 2009-10. Information on grants awarded by the department since 1 July 2007 is available at www.dfat.gov.au/dept/grants/index.html.

In 2009–10, the department made payments totaling \$259.9 million consisting of \$97.4 million to 29 international organisations and international treaty secretariats, including the United Nations, and \$162.5 million to 15 United Nations peacekeeping operations.

TABLE 27. GRANTS PROGRAMS

Program	Brief description of the program	2009–10 Actual (\$'000)
International Relations Grants	Grants to advance Australia's objectives in the areas of international security, trade and economic performance, global cooperation and public diplomacy.	4 630
Other Departmental	Grants to advance Australia's objectives in the areas of international security, trade and economic performance, global cooperation and public diplomacy.	3 770
Other Administered	Grants to advance Australia's objectives in the areas of development of long-term links between individuals and institutions in Australia and their counterparts in Japan.	60
Total		8 460

TABLE 28. CONTRIBUTIONS TO INTERNATIONAL ORGANISATIONS AND PEACEKEEPING OPERATIONS*

	Total
	(\$'000)
International Organisations	
Antarctic Treaty Secretariat	44
APEC Business Advisory Council	38
APEC Secretariat	377
APEC Policy Support Unit**	3 074
Biological Weapons Convention	5
Bureau of International Expositions	19
Commission for the Conservation of Antarctic Marine Living Resources	712
Commonwealth Secretariat	2 841
Comprehensive Nuclear-Test-Ban Treaty Organization	2 280
Convention on the Prohibition of the Use, Stockpilling, Production and Transfer of Anti-Personnel Mines and on their Destruction (Ottawa Convention)	7
Conventional Weapons Convention	38
Energy Charter Secretariat	248
International Atomic Energy Agency	8 049
International Bureau of the Permanent Court of Arbitration	31
International Centre for the Study of the Preservation and Restoration of Cultural Property	93
International Criminal Tribunal for the former Yugoslavia	3 030
International Criminal Tribunal for Rwanda	2 430
International Humanitarian Fact-Finding Commission	8
International Tribunal for the Law of the Sea	294
Non-Proliferation of Nuclear Weapons Treaty Organisation	55
Organisation for Economic Co-operation and Development	8 928
Organisation for the Prohibition of Chemical Weapons	1 738
Pacific Economic Cooperative Committee	29
United Nations 2nd Conference NWFZ and Mongolia	30
United Nations—Assessed Contribution	45 554
United Nations Capital Master Plan	6 988
United Nations Educational, Scientific and Cultural Organization	8 093
Wassenaar Arrangement	49
World Trade Organization	2 307
Subtotal International Organisations	97 389

	Total (\$'000)
International Peacekeeping Operations	
International Peacekeeping Operations	
United Nations Disengagement Observer Force	1 042
United Nations Hybrid Operation in Dafur	34 404
United Nations Integrated Mission in Timor-Leste	4 425
United Nations Interim Administration Mission in Kosovo	977
United Nations Interim Force in Lebanon	9 633
United Nations Mission for the Referendum in Western Sahara	1 167
United Nations Mission in the Central African Republic and Chad	15 254
United Nations Mission in Liberia	12 231
United Nations Mission in Sudan	21 243
United Nations Observer Mission in Georgia	220
United Nations Operation in Côte d'Ivoire	10 581
United Nations Organization Mission in the Democratic Republic of the Congo	29 941
United Nations Peacekeeping Force in Cyprus	673
United Nations Stabilization Mission in Haiti	15 926
United Nations Support for African Union Mission in Somalia	4 797
Subtotal Peacekeeping Operations	162 514
Total	259 903

^{*} Contributions to international organisations and United Nations peacekeeping operations are administered under Outcome 1. These figures are provided on an accrual basis consistent with the Financial Statements Note 18. Reporting of payments under the Outcome structure provides consistency with the reporting of these items in the Portfolio Budget Statements 2009–10 and the Portfolio Additional Estimates Statements 2009–10.

^{**} The reported contributions for the APEC Policy Support Unit (PSU) include only contributions made directly to APEC in support of the Policy Support Unit. The overall cost of the measure includes salary and on-costs for the head of the APEC PSU, a DFAT officer on secondment to APEC as part of the measure. Salary costs for this officer are funded through the Administered measure and are reported as Employee Expenses in the DFAT Administered accounts.

CONSULTANCY SERVICES

TABLE 29. CONSULTANCY SERVICES CONTRACTS LET DURING 2009-10 OF \$10 000 OR MORE

Consultant name	Description	Contract price (\$)	Selection process (1)	Justification (2)
Alliance Consulting	business continuity planning services	44 000	Direct Sourcing	Α
Alliance Consulting	procurement advice and support services	49 999	Direct Sourcing	А
Alliance Consulting Group Pty Ltd	procurement related consultancy services	12 000	Select Tender	С
Alliance Recruitment Pty Ltd	security consultancy services	16 123	Direct Sourcing	С
Analytics Group Pty Ltd	financial advice—foreign exchange transactions	36 025	Direct Sourcing	В
Analytics Group Pty Ltd	IT consultancy services	49 184	Direct Sourcing	В
Analytics Group Pty Ltd	independent review of departmental cost recovery models	53 900	Direct Sourcing	В
Aurecon Australia Pty Ltd	blast analysis	33 600	Panel	В
Australian Services Roundtable Limited	industry workshop services	29 000	Direct Sourcing	В
CB Richard Ellis, Belgrade	property divestment consultancy	127 606	Direct Sourcing	В
Cedar Consulting Australia Pty Ltd	feasibility study for management information system implementation	342 375	Panel	В
Centre For Public Management Pty Ltd	independent review of select departmental processes	30 000	Direct Sourcing	С
Cogent Business Solutions Pty Ltd	IT systems change and release workflow management consultancy services	33 400	Select Tender	В
Control Risks Group Pty Ltd	independent review of security arrangements	32 339	Select Tender	С
Convergent Consulting Pty Ltd	evaluation services	62 645	Select Tender	В
Cousins, Ian Herbert	management advisory services	79 450	Direct Sourcing	В
Croftology, London	curatorial services	15 433	Direct Sourcing	В
Et Al Architecture Pty Ltd	design consultancy	17 500	Open Tender	В

Consultant name	Description	Contract price (\$)	Selection process (1)	Justification (2)
Fayle, Pamela Jean	consular services review	40 000	Direct Sourcing	С
Gartner Australasia Pty Ltd	IT consultancy services	23 980	Direct Sourcing	С
Gartner Australasia Pty Ltd	IT consultancy services	23 980	Direct Sourcing	С
Geoscience Australia	seismic monitoring services	645 819	Direct Sourcing	В
GHD Pty Ltd	construction support services	58 985	Panel	В
GHD Pty Ltd	construction support services	11 300	Panel	В
International Economics Unit Trust	economic modelling services	108 600	Select Tender	С
International Trade Strategies Pty Ltd	services trade research	39 600	Select Tender	С
JLT Actuaries	pension report and actuarial disclosures	24 723	Direct Sourcing	В
Len Early Pty Ltd	audit and risk consultancy	18 558	Direct Sourcing	В
Lowy Institute	assessment of Thai studies in Australia	14 890	Direct Sourcing	В
Major Training Services Pty Ltd	training assessment services	56 760	Direct Sourcing	В
McCarthy, John Philip	independent review of consular case management	66 000	Direct Sourcing	С
McGrathNicol Advisory Partnership	audit services	26 000	Select Tender	С
Nathan Associates Inc.	research services on environmental goods and services markets	40 000	Direct Sourcing	С
Noetic Solutions Pty Ltd	review of crisis management systems and processes	64 873	Direct Sourcing	В
Palm Consulting Group Pty Ltd	business process mapping services	11 220	Direct Sourcing	В
PricewaterhouseCoopers	audit services	18 480	Panel	С
Royal Melbourne Institute of Technology	IT consultancy services	110 000	Direct Sourcing	В
SRC Solutions Pty Ltd	OH&S consultancy services	10 000	Direct Sourcing	В
Tanner James Management Consultants Pty Ltd	P3M3 assessment and capability planning services	78 607	Panel	С
The Boston Consulting Group Pty Ltd	review of the DFAT IT capability and IT organisation	30 250	Direct Sourcing	С

Consultant name	Description	Contract price (\$)	Selection process (1)	Justification (2)
The Realise Group Pty Ltd	quality assessment services	160 000	Open Tender	В
The Trustee for the Stamford Interactive Trust	website evaluation services	56 475	Direct Sourcing	С
Thomson Maloney & Partners Pty Ltd	property management strategy	85 470	Open Tender	В
University of Melbourne	research services relating to intellectual property	49 610	Direct Sourcing	С
UXC Applications Development	corporate directory and metadata consultancy services	82 500	Direct Sourcing	В
VSL Australia Pty Ltd	blast analysis	19 113	Panel	В
VSL Australia Pty Ltd	blast analysis	148 500	Panel	В
VSL Australia Pty Ltd	blast analysis	20 625	Panel	В
Total		3 209 496		

(1) Explanation of selection process terms drawn from the Commonwealth Procurement Guidelines (December 2008):

Open Tender: A procurement procedure in which a request for tender is published inviting all businesses that satisfy the conditions for participation to submit tenders. Public tenders are generally sought from the Australian Government AusTender internet site.

Select Tender: A procurement procedure in which the procuring agency selects which potential suppliers are invited to submit tenders (this includes tenders submitted through Multi-Use Lists). This procurement process may only be used under certain defined circumstances.

Direct Sourcing: A form of restricted tendering, available only under certain defined circumstances, with a single potential supplier or suppliers

being invited to bid because of their unique expertise and/or their special ability to supply the goods and/or services sought.

Panel: An arrangement under which a number of suppliers, initially selected through an open tender process, may each supply property or services to an agency as specified in the panel arrangements. Quotes are sought from suppliers that have pre-qualified on the agency panels to supply to the government. This category includes standing offers and supplier panels where the supply of goods and services may be provided for a predetermined length of time, usually at a prearranged price.

(2) Justification for decision to use consultancy:

A—skills currently unavailable within agency

B-need for specialised or professional skills

C-need for independent research or assessment

LIST OF SPONSORS

The following is a list of sponsors who supported projects or programs undertaken by the department during the year. The list includes sponsorship equivalent to \$1500 and above (GST inclusive).

TABLE 30. LIST OF SPONSORS

Sponsor	Project	Program	Amount (\$)
Gryphon	Anzac Day (Washington)	1.1	5 634
Noetic Corporation	Anzac Day (Washington)	1.1	5 485
Bectech	Anzac Day (Washington)	1.1	5 449
General Dynamics	Anzac Day (Washington)	1.1	5 426
Chevron	Anzac Day (Washington)	1.1	5 571
Pernod Ricard	Ashes Cricket Reception (London)	1.1	5 301
Sino Gold Mining Ltd	Askar Tour (Beijing)	1.1	20 000
Al Habtoor Leighton Group	Australia Day 2010 (Abu Dhabi)	1.1	3 292
ANZ Bank	Australia Day 2010 (Abu Dhabi)	1.1	3 260
University of Wollongong, Dubai	Australia Day 2010 (Abu Dhabi)	1.1	3 108
Murdoch University	Australia Day 2010 (Abu Dhabi)	1.1	2 989
Templeton Galt	Australia Day 2010 (Abu Dhabi)	1.1	2 938
GHD	Australia Day 2010 (Abu Dhabi)	1.1	2 938
Woodside	Australia Day 2010 (Abu Dhabi)	1.1	2 938
AE Com / Consult / Maunsell	Australia Day 2010 (Abu Dhabi)	1.1	2 938
Transfield Services	Australia Day 2010 (Abu Dhabi)	1.1	2 938
Blackmores Ltd	Australia Day 2010 (Bangkok)	1.1	5 087
PTT Exploration and Production Plc	Australia Day 2010 (Bangkok)	1.1	5 084
Akara Mining Ltd	Australia Day 2010 (Bangkok)	1.1	4 998
Australian Trade Commission	Australia Day 2010 (Bangkok)	1.1	2 633
University of New South Wales	Australia Day 2010 (Bangkok)	1.1	2 596
Banpu Public Co Ltd	Australia Day 2010 (Bangkok)	1.1	2 540
BNH Medical Centre Ltd	Australia Day 2010 (Bangkok)	1.1	2 501
Thai Leighton Ltd	Australia Day 2010 (Bangkok)	1.1	2 485
Peabody Energy	Australia Day 2010 (Chicago)	1.1	11 373
Caterpillar Inc	Australia Day 2010 (Chicago)	1.1	11 148
Macquarie Holdings	Australia Day 2010 (Chicago)	1.1	10 923
Anca Inc	Australia Day 2010 (Chicago)	1.1	5 462
Victorian Government	Australia Day 2010 (Chicago)	1.1	5 389

Sponsor	Project	Program	Amount (\$)
The Boeing Company	Australia Day 2010 (Chicago)	1.1	3 367
Creata USA	Australia Day 2010 (Chicago)	1.1	3 277
FCM Travel Solutions	Australia Day 2010 (Chicago)	1.1	3 262
Futuris	Australia Day 2010 (Chicago)	1.1	3 251
Baker & McKenzie LLP	Australia Day 2010 (Chicago)	1.1	3 249
Foster's Wine Estates	Australia Day 2010 (Hong Kong)	1.1	1 701
Pernod Ricard	Australia Day 2010 (London)	1.1	7 070
Binna: Colour Trends & Skin Care	Australia Day 2010 (Mexico City)	1.1	7 713
Grupo Maseca	Australia Day 2010 (Mexico City)	1.1	2 246
Macquarie Capital Mexico	Australia Day 2010 (Mexico City)	1.1	2 226
Sinclair Knight Merz Chile Ltd	Australia Day 2010 (Santiago)	1.1	6 824
BHP Chile Inc	Australia Day 2010 (Santiago)	1.1	6 672
Xstrata Chile Servicios Corporativos Ltd	Australia Day 2010 (Santiago)	1.1	6 570
Orica Chile S.A.	Australia Day 2010 (Santiago)	1.1	6 570
ARA WorleyParsons	Australia Day 2010 (Santiago)	1.1	6 495
Meat and Livestock Australia	Australia Day 2010 (Tokyo)	1.1	11 564
Vacel Inc	Australia Day 2010 (Tokyo)	1.1	5 937
Sekol	Australia Day 2010 (Tokyo)	1.1	5 770
Suntory Flowers Co Ltd	Australia Day 2010 (Tokyo)	1.1	2 885
Seatonfire Pty Ltd	Australia Day 2010 (Tokyo)	1.1	1 910
Kob Ltd	Australia Day 2010 (Tokyo)	1.1	1 534
National Australia Bank Ltd	Australia Day 2010 (Tokyo)	1.1	12 900
North West Shelf Liaison Co Pty Ltd	Australia Day 2010 (Tokyo)	1.1	12 600
Aristocrat Technologies K.K.	Australia Day 2010 (Tokyo)	1.1	12 560
Macquarie Capital Securities Japan Ltd	Australia Day 2010 (Tokyo)	1.1	12 560
Inpex Corporation	Australia Day 2010 (Tokyo)	1.1	12 560
ANZ Banking Group Ltd	Australia Day 2010 (Tokyo)	1.1	12 240
Tourism Australia	Australia Day 2010 (Tokyo)	1.1	11 530
BHP Billiton Japan Ltd	Australia Day 2010 (Tokyo)	1.1	6 450
Telstra Japan	Australia Day 2010 (Tokyo)	1.1	6 280
Commonwealth Bank of Australia	Australia Day 2010 (Tokyo)	1.1	6 210
Mars Japan Ltd	Australia Day 2010 (Tokyo)	1.1	5 900
Allied Pickfords Japan K.K.	Australia Day 2010 (Tokyo)	1.1	3 150
Servcorp Japan	Australia Day 2010 (Tokyo)	1.1	3 140
Mitsui & Co Ltd	Australia Day 2010 (Tokyo)	1.1	3 140
Itochu Corporation	Australia Day 2010 (Tokyo)	1.1	3 140

Sponsor	Project	Program	Amount (\$)
Marubeni Corporation	Australia Day 2010 (Tokyo)	1.1	3 140
Queensland Government Trade and Investment Office, Tokyo	Australia Day 2010 (Tokyo)	1.1	3 125
Government of Victoria, Tokyo Office	Australia Day 2010 (Tokyo)	1.1	3 113
Rio Tinto Japan Ltd	Australia Day 2010 (Tokyo)	1.1	3 073
Government of Western Australia, Tokyo Office	Australia Day 2010 (Tokyo)	1.1	3 020
Mitsubishi Corporation	Australia Day 2010 (Tokyo)	1.1	2 900
ANZ Bank	Australia Day 2010 (Wellington)	1.1	8 071
Trans-Tasman Business Circle	Australia Day 2010 (Wellington)	1.1	4 379
Contact Energy	Australia Day 2010 (Wellington)	1.1	4 036
Fulton Hogan	Australia Day 2010 (Wellington)	1.1	4 036
Toll Networks NZ	Australia Day 2010 (Wellington)	1.1	4 036
CPA Australia	Australia Day 2010 (Wellington)	1.1	4 017
Qantas	Australia Day 2010 (Wellington)	1.1	2 443
BHP Billiton	Australia International Cultural Council (Washington)	1.1	61 320
News Corporation	Australia International Cultural Council (Washington)	1.1	60 879
Intelsat	Australia International Cultural Council (Washington)	1.1	59 574
Chevron	Australia International Cultural Council (Washington)	1.1	53 845
Tsingtao Beer	Australian Film Festival 2010 (Beijing)	1.1	15 000
ANZ China	Australian Film Festival 2010 (Beijing)	1.1	55 489
Telstra Corporation Ltd	Australian Film Festival 2010 (Beijing)	1.1	15 000
Tourism Australia	Australian Film Festival 2010 (Beijing)	1.1	10 000
Meat and Livestock Australia	Australian Film Festival 2010 (Beijing)	1.1	1 595
Australis Network	Australian Film Festival 2010 (Hong Kong)	1.1	1 818
HKSAR: Leisure and Cultural Services Department	Australian Film Festival 2010 (Hong Kong)	1.1	2 885
BHP Billiton Eurasia BV	Australian Film Festival 2010 (Moscow)	1.1	37 270
Rostiks KFC (000 National Network PBO)	Australian Film Festival 2010 (Moscow)	1.1	8 702
Macquarie Capital (S) Pte Ltd	Australian Film Festival 2010 (Singapore)	1.1	5 552

Sponsor	Project	Program	Amount (\$)
Australia Council for the Arts	Australian Writers Week 2010 (Beijing)	1.1	9 999
Fortescue Metals Group	Australian Writers Week 2010 (Beijing)	1.1	9 999
Santa Fe Arts Solutions	Balgo Indigenous Art Exhibition (Hong Kong)	1.1	2 342
The Myer Foundation	Building Relationships through Intercultural Dialogue and Growing Engagement (BRIDGE) program (Indonesia)	1.1	250 000
Singapore International Film Festival Ltd	International Film Festival (Singapore)	1.1	2 809
Westpac	Italians in Australia 2010 (Rome)	1.1	4 953
Contact Energy	Melbourne Cup 2010 (Wellington)	1.1	2 018
Fulton Hogan	Melbourne Cup 2010 (Wellington)	1.1	2 018
Ayala Museum	Museum Exhibition – White Hot (Manila)	1.1	17 352
University of Queensland	Once in a 1000 years (Hanoi)	1.1	4 118
Nanyang Academy of Fine Arts	Promoting Australia (Singapore)	1.1	1 561
ANZ Bank	Promoting Australia (Taipei)	1.1	7 500
Rio Tinto	Shanghai World Expo 2010	1.3	1 485 000
ANZ Banking Group Ltd	Shanghai World Expo 2010	1.3	1 485 000
Victorian Department of Innovation, Industry and Regional Development	Shanghai World Expo 2010	1.3	797 500
Queensland Department of Employment, Economic Development and Innovation	Shanghai World Expo 2010	1.3	660 000
University of Sydney	Shanghai World Expo 2010	1.3	275 000
Australian National University	Shanghai World Expo 2010	1.3	209 000
Australian American Leadership Dialogue	Young Leaders Dialogue 2010 (New York)	1.1	2 357
Australian American Leadership Dialogue	Young Leaders Dialogue 2010 (New York)	1.1	2 240
Total			6 045 955

SUMMARY OF THE OVERSEAS NETWORK

Following is a summary of the overseas network as at 30 June 2010.

More information about our overseas network is available at the department's website at www.dfat.gov.au/missions and at www.smartraveller.gov.au.

TABLE 31. EMBASSIES, HIGH COMMISSIONS, CONSULATES AND MULTILATERAL MISSIONS MANAGED BY THE DEPARTMENT OF FOREIGN AFFAIRS AND TRADE (89 POSTS)

Country of location	City	Post type
Afghanistan	Kabul	Embassy
Argentina	Buenos Aires	Embassy
Austria	Vienna	Embassy and Permanent Mission to the United Nations
Bangladesh	Dhaka	High Commission
Belgium	Brussels	Embassy and Mission to the European Union
Brazil	Brasilia	Embassy
Brunei Darussalam	Bandar Seri Begawan	High Commission
Burma	Rangoon	Embassy
Cambodia	Phnom Penh	Embassy
Canada	Ottawa	High Commission
Chile	Santiago	Embassy
China	Beijing Guangzhou Hong Kong Shanghai	Embassy Consulate-General Consulate-General Consulate-General
Croatia	Zagreb	Embassy
Cyprus	Nicosia	High Commission
Denmark	Copenhagen	Embassy
East Timor	Dili	Embassy
Egypt	Cairo	Embassy
Federated States of Micronesia	Pohnpei	Embassy
Fiji	Suva	High Commission
France	Paris Paris	Embassy* Delegation to the OECD
Germany	Berlin	Embassy
Ghana	Accra	High Commission
Greece	Athens	Embassy
Hungary	Budapest	Embassy

Country of location	City	Post type
India	New Delhi	High Commission
Indonesia	Jakarta Bali (Denpasar)	Embassy Consulate-General
Iran	Tehran	Embassy
Iraq	Baghdad	Embassy
Ireland	Dublin	Embassy
Israel	Tel Aviv	Embassy
Italy	Rome	Embassy and Permanent Mission to the FAO
Japan	Tokyo	Embassy
Jordan	Amman	Embassy
Kenya	Nairobi	High Commission
Kiribati	Tarawa	High Commission
Korea, Republic of	Seoul	Embassy
Kuwait	Kuwait	Embassy
Laos	Vientiane	Embassy
Lebanon	Beirut	Embassy
Malaysia	Kuala Lumpur	High Commission
Malta	Malta	High Commission
Mauritius	Port Louis	High Commission
Mexico	Mexico City	Embassy
Nauru	Nauru	High Commission
Nepal	Kathmandu	Embassy
Netherlands	The Hague	Embassy
New Caledonia (France)	Noumea	Consulate-General
New Zealand	Wellington	High Commission
Nigeria	Abuja	High Commission
Pakistan	Islamabad	High Commission
Papua New Guinea	Port Moresby	High Commission
Philippines	Manila	Embassy
Poland	Warsaw	Embassy
Portugal	Lisbon	Embassy
Russia	Moscow	Embassy
Samoa	Apia	High Commission
Saudi Arabia	Riyadh	Embassy
Serbia	Belgrade	Embassy
Singapore	Singapore	High Commission
Solomon Islands	Honiara	High Commission

Country of location	City	Post type
South Africa	Pretoria	High Commission
Spain	Madrid	Embassy
Sri Lanka	Colombo	High Commission
Sweden	Stockholm	Embassy
Switzerland	Geneva Geneva	Permanent Mission to the United Nations Permanent Mission to the WTO and Consulate-General
Thailand	Bangkok	Embassy and Permanent Mission to ESCAP
Tonga	Nuku'alofa	High Commission
Trinidad and Tobago	Port of Spain	High Commission
Turkey	Ankara Canakkale	Embassy Consulate
United Arab Emirates	Abu Dhabi	Embassy
United Kingdom	London	High Commission
United States of America	Washington DC Chicago Honolulu Los Angeles New York New York	Embassy Consulate-General Consulate-General Consulate-General Consulate-General Permanent Mission to the United Nations
Vanuatu	Port Vila	High Commission
Vatican City	Vatican City	Embassy to the Holy See
Vietnam	Hanoi Ho Chi Minh City	Embassy Consulate-General
Zimbabwe	Harare	Embassy

^{*} The Australian Permanent Delegation to UNESCO is located within the embassy in Paris. In Ramallah, the Australian Government maintains the Australian Representative Office. In Taipei, the Australian Commerce and Industry Office represents Australian interests in Taiwan in the absence of formal diplomatic relations. The office includes staff seconded from the Department of Foreign Affairs and Trade, Austrade, the Department of Education, Employment and Workplace Relations and the Department of Immigration and Citizenship.

TABLE 32. CONSULATES MANAGED BY AUSTRADE (16 POSTS)

Country of location	City	Post type
Brazil	Sao Paulo	Consulate-General
Canada	Toronto	Consulate-General
Germany	Frankfurt	Consulate-General
India	Chennai Mumbai	Consulate-General Consulate-General
Italy	Milan	Consulate-General
Japan	Fukuoka Osaka Sapporo	Consulate-General Consulate-General Consulate
Libya	Tripoli	Consulate-General
New Zealand	Auckland	Consulate-General
Peru	Lima	Consulate-General
Turkey	Istanbul	Consulate-General
United Arab Emirates	Dubai	Consulate-General
United States of America	Atlanta San Francisco	Consulate-General Consulate-General

TABLE 33. CONSULATES HEADED BY HONORARY CONSULS (51 POSTS)

Region	Country of location	City	Responsible post
Africa	Angola	Luanda**	Pretoria
	Mozambique	Maputo	Pretoria
	Nigeria	Lagos**	Abuja
	South Africa	Capetown	Pretoria
Asia	Indonesia	Medan	Jakarta
	Kazakhstan	Almaty	Moscow
	Korea, Republic of	Busan	Seoul
	Malaysia	Kota Kinabalu	Kuala Lumpur
	Malaysia	Kuching	Kuala Lumpur
	Malaysia	Penang	Kuala Lumpur
	Mongolia	Ulaanbaatar	Seoul
	Pakistan	Karachi**	Islamabad
	Pakistan	Lahore**	Islamabad
	Russia	Vladivostok*	Moscow
	Thailand	Chiang Mai	Bangkok
	Thailand	Koh Samui	Bangkok
	Thailand	Phuket	Bangkok
Pacific	French Polynesia (France)	Papeete	Noumea
	Papua New Guinea	Lae	Port Moresby

Region	Country of location	City	Responsible post
Europe	Bosnia and Herzegovina	Sarajevo	Vienna
	Bulgaria	Sofia	Athens
	Czech Republic	Prague*	Warsaw
	Estonia	Tallinn	Stockholm
	Finland	Helsinki	Stockholm
	Former Yugoslav Republic of Macedonia	Skopje	Belgrade
	Germany	Munich	Berlin
	Greece	Thessaloniki	Athens
	Italy	Venice	Rome
	Latvia	Riga**	Stockholm
	Lithuania	Vilnius	Stockholm
	Norway	Oslo	Copenhagen
	Romania	Bucharest**	Belgrade
	Russia	St Petersburg	Moscow
	Slovenia	Ljubljana	Vienna
	Spain	Barcelona	Madrid
	Spain	Seville**	Madrid
	Ukraine	Kiev**	Vienna
	United Kingdom	Edinburgh	London
North America	Canada	Calgary	Ottawa
	Canada	Vancouver*	Ottawa
	United States	Boston**	New York CG
	United States	Denver	Los Angeles
	United States	Houston	Washington DC
	United States	Miami**	Atlanta
	United States	Seattle**	San Francisco
Central and South America	Bolivia	La Paz	Santiago
	Brazil	Rio de Janeiro	Brasilia
	Colombia	Bogota	Santiago
	Ecuador	Guayaquil	Santiago
	Mexico	Monterrey	Mexico City
	Uruguay	Montevideo	Buenos Aires

^{*} Austrade-managed consulate

^{**} Temporarily closed as at 30 June 2010

TABLE 34. PLACES WHERE CANADA PROVIDES CONSULAR SERVICES TO AUSTRALIAN CITIZENS

Country/consular area	Canadian post responsible	Australian supervising post
Algeria	Algiers	Paris Embassy
Burkina Faso	Ouagadougou	Accra
Cameroon	Yaoundé	Abuja
Congo, Democratic Republic of the	Kinshasa	Harare
Costa Rica	San Jose	Mexico City
Côte d'Ivoire	Abidjan	Accra
Cuba	Havana	Mexico City
Ecuador	Quito	Santiago
Ethiopia	Addis Ababa	Nairobi
Gabon	Yaoundé	Abuja
Gambia, The	Dakar	Abuja
Guatemala	Guatemala City	Mexico City
Guinea	Dakar	Accra
Mali	Bamako	Accra
Morocco	Rabat	Paris Embassy
Niger	Niamey	Abuja
Panama	Panama City	Mexico City
El Salvador	San Salvador	Mexico City
Senegal	Dakar	Accra
Syria	Damascus	Cairo
Tanzania	Dar es Salaam	Nairobi
Tunisia	Tunis	Cairo
Venezuela	Caracas	Brasilia

TABLE 35. PLACES WHERE AUSTRALIA PROVIDES CONSULAR SERVICES TO CANADIAN CITIZENS

Country/consular area	Australian post responsible	Canadian supervising post
Bali	Bali (Denpasar)	Jakarta
Burma	Rangoon	Bangkok
Cambodia	Phnom Penh	Bangkok
East Timor	Dili	Jakarta
Federated States of Micronesia Guam Marshall Islands Northern Mariana Islands Palau	Pohnpei	Canberra
French Polynesia (France)	Noumea	Wellington
Hawaii	Honolulu	San Francisco
Kiribati	Tarawa	Wellington
Laos	Vientiane	Bangkok
Nauru	Nauru	Canberra
New Caledonia (France)	Noumea	Canberra
Nusa Tenggara Barat	Bali (Denpasar)	Jakarta
Papua New Guinea	Port Moresby	Canberra
Samoa	Apia	Wellington
Solomon Islands	Honiara	Canberra
Tonga	Nuku'alofa	Wellington
Vanuatu	Port Vila	Canberra

Below Deputy Head of Mission in Cairo, Ms Rachel Morris, with local Syrian beneficiaries receiving emergency food in March 2010, delivered by the World Food Program under a drought relief program supported by Australia. Photo: World Food Program.

Below Australian Consul-General in Ho Chi Minh City, Mr Graeme Swift, inspecting a new bridge constructed under a Direct Aid Program project, which facilitates access of local children to two primary schools.





Opposite Australian Ambassador to Egypt, Ms Stephanie Shwabsky, speaking about multiculturalism in Australia at the book launch of 'Where the Streets Had a Name' by Australian-Egyptian novelist Ms Randa Abdel-Fattah in April 2010.



FINANCIAL STATEMENTS SECTION 5





FINANCIAL STATEMENTS FOR THE YEAR ENDED 30 JUNE 2010

Independent auditor's report

Statement by the Chief Executive and Chief Financial Officer

Statement of comprehensive income

Balance sheet

Statement of changes in equity

Cash flow statement

Schedules of commitments, contingencies, asset additions and administered items

Notes to and forming part of the financial statements, including a summary of significant accounting policies





INDEPENDENT AUDITOR'S REPORT

To the Minister for Foreign Affairs and Trade

Scope

I have audited the accompanying financial statements of the Department of Foreign Affairs and Trade for the year ended 30 June 2010, which comprise: the Statement by the Chief Executive and Chief Financial Officer; Statement of Comprehensive Income; Balance Sheet; Statement of Changes in Equity; Cash Flow Statement; Schedule of Commitments; Schedule of Contingencies; Schedule of Asset Additions; Schedule of Administered Items and Notes to and forming part of the Financial Statements, including a Summary of Significant Accounting Policies.

The Responsibility of the Chief Executive for the Financial Statements

The Department of Foreign Affairs and Trade's Chief Executive is responsible for the preparation and fair presentation of the financial statements in accordance with the Finance Minister's Orders made under the *Financial Management and Accountability Act 1997*, including the Australian Accounting Standards (which include the Australian Accounting Interpretations). This responsibility includes establishing and maintaining internal controls relevant to the preparation and fair presentation of the financial statements that are free from material misstatement, whether due to fraud or error; selecting and applying appropriate accounting policies; and making accounting estimates that are reasonable in the circumstances.

Auditor's Responsibility

My responsibility is to express an opinion on the financial statements based on my audit. I have conducted my audit in accordance with the Australian National Audit Office Auditing Standards, which incorporate the Australian Auditing Standards. These auditing standards require that I comply with relevant ethical requirements relating to audit engagements and plan and perform the audit to obtain reasonable assurance whether the financial statements are free from material misstatement.

An audit involves performing procedures to obtain audit evidence about the amounts and disclosures in the financial statements. The procedures selected depend on the auditor's judgement, including the assessment of the risks of material misstatement of the financial statements, whether due to fraud or error. In making those risk assessments, the auditor considers internal control relevant to the Department of Foreign Affairs and Trade's preparation and fair presentation of the financial statements in order to design audit procedures that are appropriate in the circumstances, but not

GPO Box 707 CANBERRA ACT 2601 19 National Circuit BARTON ACT 2600 Phone (02) 6203 7300 Fax (02) 6203 7777 for the purpose of expressing an opinion on the effectiveness of the Department of Foreign Affairs and Trade's internal control. An audit also includes evaluating the appropriateness of accounting policies used and the reasonableness of accounting estimates made by the Department of Foreign Affairs and Trade's Chief Executive, as well as evaluating the overall presentation of the financial statements.

I believe that the audit evidence I have obtained is sufficient and appropriate to provide a basis for my audit opinion.

Independence

In conducting the audit, I have followed the independence requirements of the Australian National Audit Office, which incorporate the requirements of the Australian accounting profession.

Auditor's Opinion

In my opinion, the financial statements of the Department of Foreign Affairs and Trade:

- (a) have been prepared in accordance with the Finance Minister's Orders made under the Financial Management and Accountability Act 1997, including the Australian Accounting Standards; and
- (b) give a true and fair view of the matters required by the Finance Minister's Orders including the Department of Foreign Affairs and Trade's financial position as at 30 June 2010 and its financial performance and cash flows for the year then ended.

Australian National Audit Office

Simon Kidman Executive Director

Delegate of the Auditor-General

Canberra 8 September 2010

STATEMENT BY THE CHIEF EXECUTIVE AND CHIEF FINANCIAL OFFICER

In our opinion, the attached financial statements for the year ended 30 June 2010 are based on properly maintained financial records and give a true and fair view of the matters required by the Finance Minister's Orders made under the *Financial Management and Accountability Act 1997*, as amended.

Dennis Richardson

Chief Executive

8 September 2010

Signed...

Ann Thorpe

Chief Financial Officer

September 2010

STATEMENT OF COMPREHENSIVE INCOME

for the period ended 30 June 2010

		2010	2009
	Notes	\$'000	\$'000
EXPENSES			
Employee benefits	<u>3A</u>	390,209	378,293
Supplier expenses	<u>3B</u>	430,757	408,418
Grants	<u>3C</u>	5,243	3,040
Depreciation and amortisation	<u>3D</u>	84,952	81,467
Finance costs	<u>3E</u>	1,452	1,714
Write-down and impairment of assets	<u>3F</u>	116	2,048
Losses from asset sales	<u>3G</u>	1,561	3,393
Other	<u>3H</u>	129	83
Total expenses	_	914,419	878,456
I FGG			
LESS: OWN-SOURCE INCOME			
Own-source revenue			
Sale of goods and rendering of services	<u>4A</u>	101,065	114,829
Other	4B	7,523	3,459
Total own-source revenue	<u> 4D</u>	108,588	118,288
Total own-source revenue	_	100,500	110,200
Gains			
Foreign exchange	<u>4C</u>	60	336
Other	4D	400	465
Total gains		460	801
Total own-source income	_	109,048	119,089
	_		
Net cost of (contribution by) services	_	805,371	759,367
	_		
Revenue from Government	<u>4E</u>	894,974	871,746
Surplus (Deficit) before income tax on continuing operations	_	89,603	112,379
•	_		
Income tax expense	<u>5</u>		112.270
Surplus (Deficit) after income tax on continuing operations	-	89,603	112,379
Surplus (Deficit) attributable to the Australian Government	_	89,603	112,379
	_		, , , , , , , , , , , , , , , , , , , ,
OTHER COMPREHENSIVE INCOME			
Changes in asset revaluation reserves	_	(78,706)	61,444
Total other comprehensive income after income tax	_	(78,706)	61,444
m.,	_		180
Total comprehensive income	_	10,897	173,823
Total comprehensive income (loss) attributable to the Australian Governme	ent –	10.897	173,823
Total comprehensive income (1088) attributable to the Adstralian Governme	- III	10,077	173,023

BALANCE SHEET

as at 30 June 2010

		2010	2009
	Notes	\$'000	\$'000
ASSETS			
Financial Assets			
Cash and cash equivalents	<u>7A</u>	48,555	40,782
Trade and other receivables	<u>7B</u>	744,578	624,007
Total financial assets	_	793,133	664,789
Non-Financial Assets			
Land and buildings	<u>8A,C</u>	1,860,483	1,951,053
Infastructure, plant and equipment	<u>8B,C</u>	142,766	127,755
Intangibles	<u>8D,E</u>	21,147	9,965
Inventories	<u>8F</u>	34,686	31,489
Other	<u>8G</u>	27,558	24,382
Total non-financial assets	_	2,086,640	2,144,644
A (1 116 1	0.4.0	500	
Assets held for sale	<u>8A,C</u>	2 990 272	2 800 422
Total Assets	-	2,880,273	2,809,433
LIABILITIES			
Payables			
Suppliers	<u>9A</u>	83,120	85,973
Other	9B	27,182	24,779
Total payables	<u> </u>	110,302	110,752
Total payables	-	110,302	110,732
Interest Bearing Liabilities			
Leases	10A	-	648
Total interest bearing liabilities		-	648
	_		
Provisions			
Employee provisions	<u>11A</u>	117,738	109,241
Other	<u>11B</u>	23,979	19,547
Total provisions	_	141,717	128,788
m 4.17.1994	-	252.010	240 100
Total Liabilities Net Assets	-	252,019	240,188
Net Assets	-	2,628,254	2,569,245
EQUITY			
Parent Entity Interest			
Contributed equity		1,582,867	1,529,788
Reserves		417,669	496,375
Retained surplus (accumulated deficit)		627,718	543,082
Total Equity	-	2,628,254	2,569,245
. v	-	// -	, ,

STATEMENT OF CHANGES IN EQUITY for the period ended 30 June 2010

			Asset revaluation	luation	Contributed	outed		
	Retained earnings	arnings	reserve	ve	equity/capital	apital	Total equity	equity
	2010	2009	2010	2009	2010	2009	2010	2009
	\$,000	\$.000	\$,000	\$,000	\$,000	\$,000	\$,000	\$.000
Opening balance								
Balance carried forward from previous period	543,082	455,434	496,375	434,931	1,529,788	1,493,523	2,569,245	2,383,888
Adjusted opening balance	543,082	455,434	496,375	434,931	1,529,788	1,493,523	2,569,245	2,383,888
Comprehensive income								
Other comprehensive income	•	1	•	•	•	•	•	1
Revaluation Adjustment			(78,706)	61,444			(78,706)	61,444
Surplus (Deficit) for the period	89,603	112,379					89,603	112,379
Total comprehensive income	89,603	112,379	(78,706)	61,444	1		10,897	173,823
of which:								
Attributable to the Australian Government	89,603	112,379	(78,706)	61,444	•	1	10,897	173,823
Transactions with owners								
Distributions to owners								
Returns on capital:								
Dividends	(986)	(24,731)	1	•	•	1	(986)	(24,731)
Returns of capital:								
Other	(3,981)	ı	•	•	(5,927)	(7,998)	(9,908)	(7,998)
Contributions by owners								
Appropriation (equity injection)	•	-	-	•	59,006	44,263	59,006	44,263
Sub-total transactions with owners	(4,967)	(24,731)	•	-	53,079	36,265	48,112	11,534
Transfers between equity components		1	•	1	•	1	•	•
Closing balance attributable to the Australian Government	627,718	543,082	417,669	496,375	1,582,867	1,529,788	2,628,255	2,569,245
			,					

CASH FLOW STATEMENT

for the period ended 30 June 2010

	Notes	2010 \$'000	2009 \$'000
OPERATING ACTIVITIES			
Cash received			
Goods and services		125,849	124,214
Appropriations		860,000	838,557
Net GST received	_	26,602	25,782
Total cash received	_	1,012,451	988,553
Cash used			
Employees		386,596	371,332
Suppliers		463,163	436,041
Other		5,243	3,041
Cash transferred to OPA		100,159	51,935
Total cash used		955,161	862,349
Net cash from (used by) operating activities	12	57,290	126,204
INVESTING ACTIVITIES Cash received			
Proceeds from sales of property, plant and equipment		10,511	8,396
Total cash received		10,511	8,396
Cash used Purchase of property, plant and equipment		99,242	126,763
Purchase of intangibles	_	7,844	8,127
Total cash used	_	107,086	134,890
Net cash from (used by) investing activities	_	(96,575)	(126,494)
FINANCING ACTIVITIES Cash received		= 0.005	
Contributed equity	_	59,006	44,263
Total cash received	_	59,006	44,263
Cash used			
Finance Lease		1,109	1,507
Returns of Contributed Equity		9,909	7,998
Interest paid		4	4
Dividends paid		986	24,731
Total cash used	_	12,008	34,240
Net cash from (used by) financing activities	_	46,998	10,023
Net increase (decrease) in cash held	_	7,713	9,733
Cash and cash equivalents at the beginning of the reporting period	_	40,782	30,712
Effect of exchange rate movements on cash and cash equivalents at			
the beginning of the reporting period		60	337
Cash and cash equivalents at the end of the reporting period	7A	48,555	40,782

SCHEDULE OF COMMITMENTS

as at 30 June 2010

as at 50 June 2010		
	2010	2009
BY TYPE	\$'000	\$'000
Commitments receivable	ψ 000	φ 000
Sublease rental income	(148,988)	(106,830)
GST recoverable on commitments	(44,541)	(29,858)
Total commitments receivable	(193,529)	(136,688)
Commitments payable		
Capital commitments	40.250	
Infrastructure, plant and equipment	49,359	47,467
Total capital commitments	49,359	47,467
Other commitments		
Operating leases ¹	321,511	253,054
Other ²	280,810	293,601
Total other commitments	602,321	546,655
Net commitments by type	458,151	457,434
BY MATURITY		
Commitments receivable		
Sublease rental income		
One year or less	(41,161)	(34,101)
From one to five years	(77,602)	(53,247)
Over five years	(30,225)	(19,482)
Total Sublease income	(148,988)	(106,830)
COTE		
GST commitments receivable	(22.205)	(12.426)
One year or less	(33,207)	(13,436)
From one to five years Over five years	(10,990)	(16,140)
Total GST commitments receivable	(344) (44,541)	(282)
Total GST commitments receivable	(44,541)	(29,838)
Commitments payable		
Capital commitments		
One year or less	29,297	31,861
From one to five years	20,003	15,606
Over five years	59	
Total capital commitments	49,359	47,467
Operating lease commitments		
One year or less	120,702	81,982
From one to five years	168,160	141,419
Over five years	32,649	29,653
Total operating lease commitments	321,511	253,054
Other Committee of		
Other Commitments	1/5 101	120 212
One year or less From one to five years	165,181 114,038	138,213 154,884
Over five years	1,591	154,884
Total other commitments	280,810	293,601
Net commitments by maturity	458,151	457,434
· ·		.,

NB: Commitments are GST inclusive where relevant.

SCHEDULE OF COMMITMENTS

as at 30 June 2010

Property leases for residential, compound and chancery properties at overseas posts and office property in Canberra and all state offices in Australia

The leased estate consists of properties leased by the Department from private landlords. The terms and conditions of these leases overseas are negotiated at post and vary based on local market conditions.

Agreements for the provision of motor vehicles to senior executive officers

No contingent rentals exist. There are no renewal or purchase options available to the Department.

Leases for computer equipment

The lessor typically provides all computer equipment and software as necessary in the supply contract for 3 years, with instalments paid quarterly.

Leases for office equipment

All overseas lease terms and conditions are negotiated at posts and vary based on local market conditions.

The above schedule should be read in conjunction with the accompanying notes.

¹Operating leases included are effectively non-cancellable and comprise:

² Includes passport, property and maintenance, IT services and security services contracts.

SCHEDULE OF CONTINGENCIES

as at 30 June 2010

	2010 \$'000	2009 \$'000
Contingent assets		
Claims for damages or costs	101	1,108
Total contingent assets	101	1,108
Contingent liabilities		
Guarantees	134	426
Claims for damages or costs	1,011	1,193
Total contingent liabilities	1,145	1,619
Net contingent assets (liabilities)	(1,044)	(511)

Details of each class of contingent liabilities and contingent assets listed above are disclosed in Note 13: Contingent Liabilities and Assets, along with information on significant remote contingencies and contingencies that cannot be quantified.

The above schedule should be read in conjunction with the accompanying notes.

SCHEDULE OF ASSET ADDITIONS

for the period ended 30 June 2010

Total \$'000 7,356 38,085

27,235

÷:		
Ŷ		
×		
≅		
7		
I non-current assets were added in		
귷		
ĕ		
ğ		
تة		
were		
Š		
S		
ĕ		
Š		
urrent assets		
ᇊ		
Ĕ		
Ξ		
Ş		
<u>e</u>		
non		
financial		
Ë		
≣		
ã		
Ψ̈		
ng non-financial		
ĭ		
50		
Ξ		
№		
₽		
9		
<u>-</u>		
Ę		
_	ı	

			Other property, plant &			
	Land	Buildings	equipment	equipment Intangibles	Other	Total
	\$,000	\$,000	\$,000	\$,000	\$,000	\$,000
By purchase - appropriation equity	1		4,098	-	1	11,007
By purchase - appropriation ordinary annual services	1	4,753	32,491	2,466	1	39,710
By purchase - donated funds	1	1	1	1	1	1
By purchase - other	8,809	33,707	179	1	1	42,695
Assets received as gifts/donations	ı	1	16	1	ı	16
From acquisition of entities or operations (including restructuring)	1	•	1	•	1	1
Total additions	8,809	45,369	36,784	2,466	1	93,428

The above schedule should be read in conjunction with the accompanying notes.

SCHEDULE OF ADMINISTERED ITEMS			
Income administered on behalf of Government for the period ended 30 June 2010	Notes	2010 \$'000	2009 \$'000
Revenue			
Non-taxation revenue			
Sale of goods and rendering of services	17A	331,485	290,697
Interest	17B	6,037	7,518
Dividends	17C	16,802	9,866
Other	<u>17D</u>	25,105	27,256
Total non-taxation revenue		379,429	335,337
Total revenues administered on behalf of Government		379,429	335,337
Gains Foreign exchange Total gains administered on behalf of Government Total income administered on behalf of Government	<u>17E</u>	3,771 3,771 383,200	335,337
Expenses administered on behalf of Government for the period ended 30 June 2010			
Employee benefits	18A	6,593	6,094
Suppliers expenses	18B	54,595	61,634
Grants and Contributions	18C	264,692	294,900
Write-down and impairment of assets	18D	9,880	351
Foreign exchange losses	<u>18E</u>	-	8,172
Other	<u>18F</u>	10,603	11,642
Total expenses administered on behalf of Government		346,363	382,793
This schedule should be read in conjunction with the accompanying notes.			

SCHEDULE OF ADMINISTERED ITEMS			
		2010	2009
	Notes	\$'000	\$'000
Assets administered on behalf of Government			
as at 30 June 2010			
Financial assets			
Cash and cash equivalents	19A	11,376	5,233
Receivables	19B	4,812	16,800
Other investments	19C	407,606	376,700
Total financial assets		423,794	398,733
			·
Non-financial assets			
Prepayments	<u>19D</u>	1,607	3,649
Total non-financial assets		1,607	3,649
Total assets administered on behalf of Government		425,401	402,382
Liabilities administered on behalf of Government			
as at 30 June 2010			
us ui 30 June 2010			
Payables			
Suppliers	20A	12,559	3,961
Other Payables	20B	94,300	97,111
Total payables		106,859	101,072
Total liabilities administered on behalf of Government		106,859	101,072
This schedule should be read in conjunction with the accompanying	notes.		

SCHEDULE OF ADMINISTERED ITEMS			
		2010	2009
	Notes	\$'000	\$'000
Administered Cash Flows			
for the period ended 30 June 2010			
OPERATING ACTIVITIES			
Cash received			
Sales of goods and rendering of services		331,532	290,556
Interest		89	135
Dividends		16,802	9,866
NIA subsidy, premiums and recoveries		14,323	3,083
North American Pension Scheme receipts and other		8,094	3,588
Net GST received		5,877	3,856
Other			
Total cash received		376,717	311,084
Cash used			
Grant and contribution payments		253,500	280,441
Employees		1,434	1,129
Personal benefits		2,259	2,100
Suppliers		57,809	63,587
NIA expense		7,556	9,677
Other		919	1,309
		222 455	259.242
Total cash used Net cash flows from (used by) operating activities		323,477 53,240	358,243
Net cash flows from (used by) operating activities		55,240	(47,159)
Net Increase (Decrease) in Cash Held		53,240	(47,159)
Net increase (Decrease) in Cash fred		33,240	(47,137)
Cash and cash equivalents at the beginning of the reporting period		5,233	5,171
Cash from Official Public Account for:		5,233	3,171
-Appropriations		311,717	352,666
-дриорнацонь		316,950	357,837
		310,730	331,631
Cash to Official Public Account for:			
- Other		(358,814)	(305,445)
		(358,814)	(305,445)
Cash and cash equivalents at the end of the reporting period	<u>19A</u>	11,376	5,233
This schedule should be read in conjunction with the accompanying notes			
• • •			

SCHEDULE OF ADMINISTERED ITEMS		
	2010	2009
	\$'000	\$'000
Administered Commitments		
as at 30 June 2010		
BY TYPE		
Commitments receivable		
GST recoverable on commitments	(2,513)	(6,441)
Total commitments receivable	(2,513)	(6,441)
Commitments payable		
Other commitments		
Operating leases	59	257
Other ¹	31,484	78,012
Total other commitments	31,543	78,269
Net commitments by type	29,030	71,828
The communicities by type	25,030	71,020
BY MATURITY		
Commitments receivable		
One year or less	(1,935)	(1,974)
From one to five years	(578)	(4,467)
Total commitments receivable	(2,513)	(6,441)
		(-7, /
Commitments payable		
Operating lease commitments		
One year or less	59	172
From one to five years	-	85
Total operating lease commitments	59	257
•		
Other commitments		
One year or less	31,484	50,581
From one to five years	<u>-</u>	27,431
Total other commitments	31,484	78,012
Net commitments by maturity	29,030	71,828
NB: Commitments are GST inclusive where relevant.		
¹ Other commitments represents 1) the Australian Government's contract	with ABC Australia Network wh	nich expires
in 2011 and 2) the contracts entered into by the Department for participat		
2010.		

This schedule should be read in conjunction with the accompanying notes.

283

SCHEDULE OF ADMINISTERED ITEMS (continued)		
Administered Contingencies		
as at 30 June 2010		
	2010	2009
	\$'000	\$'000
Administered contingent assets	Nil	Nil
Administered contingent liabilities	Nil	Nil
Net administered contingent assets (liabilities)	<u> </u>	-

Details of each class of contingent liabilities and contingent assets in the above table are disclosed in Note 22: Administered Contingent Assets and Liabilities, along with information on significant remote contingencies and contingencies that cannot be quantified.

This should be read in conjunction with the accompanying notes.

Statement of Activities Administered on Behalf of Government

The major administered activities of the Department are directed towards achieving the outcomes described in Note 1 to the Financial Statements. The major financial activities are the collection of passport fees and interest or premiums on the National Interest Account. Details of planned activities for the year can be found in the Department's Portfolio Budget and Portfolio Additional Estimates Statements for 2009-10, which have been tabled in Parliament.

SCHEDULE OF ADMINISTERED ITEMS

Administered Asset Additions for the period ended 30 June 2010

There were no Administered asset additions in 2009-10 (2008-09: Nil).

Table of Contents

- Note 1: Summary of Significant Accounting Policies
- Note 2: Events After the Reporting Period
- Note 3: Expenses
- Note 4: Income
- Note 5: Income Tax Expense (Competitive Neutrality)
- Note 6: Other Comprehensive Income
- Note 7: Financial Assets
- Note 8: Non-Financial Assets
- Note 9: Payables
- Note 10: Interest Bearing Liabilities
- Note 11: Provisions
- Note 12: Cash Flow Reconciliation
- Note 13: Contingent Liabilities and Assets
- Note 14: Senior Executive Remuneration
- Note 15: Remuneration of Auditors
- Note 16: Financial Instruments
- Note 17: Income Administered on Behalf of Government
- Note 18: Expenses Administered on Behalf of Government
- Note 19: Assets Administered on Behalf of Government
- Note 20: Liabilities Administered on Behalf of Government
- Note 21: Administered Reconciliation Table
- Note 22: Administered Contingent Assets and Liabilities
- Note 23: Administered Investments
- Note 24: Administered Financial Instruments
- Note 25: Appropriations
- Note 26: Special Accounts
- Note 27: Compensation and Debt Relief
- Note 28: Reporting of Outcomes

Note 1: Summary of Significant Accounting Policies

1.1 Objectives of the Department

The Department of Foreign Affairs and Trade (the Department) is an Australian Public Service organisation. The objective of the Department is to support Australia's interests in international security, contribute to national economic and trade performance, promote global cooperation in partnership with other members of the international community and help Australian travellers and Australians overseas.

Following the revision to the budget reporting framework in 2009-10, which emphasised reporting against outcomes and programs rather than outcomes and outputs, the Department moved from an outcome/output structure to a program reporting framework. This resulted in a move from a four outcome/eight output structure in 2008-09 to a three outcome/ ten program structure in 2009-10.

The Department is structured to meet three outcomes:

Outcome 1: The advancement of Australia's international strategic, security and economic interests including through bilateral, regional and multilateral engagement on Australian Government foreign and trade policy priorities;

Outcome 2: The protection and welfare of Australians abroad and access to secure international travel documentation through timely and responsive travel advice and consular and passport services in Australia and overseas; and

Outcome 3: A secure Australian Government presence overseas through the provision of security services and information and communications technology infrastructure, and the management of the Commonwealth's overseas owned estate.

The Department's activities that contribute towards these outcomes are classified as either departmental or administered. Departmental activities involve the use of assets, liabilities, income and expenses controlled or incurred by the Department in its own right. Administered activities involve the management or oversight by the Department, on behalf of the Australian Government, of items controlled or incurred by the Australian Government.

The Department conducts the following administered activities;

- Consular and passport services;
- Public information services and public diplomacy; and
- · Payments to international organisations.

The continued existence of the Department in its present form and with its present programs is dependent on Australian Government policy and on continuing appropriations by Parliament for the Department's administration and programs.

1.2 Basis of Preparation of the Financial Report

The Financial Statements and notes are required by section 49 of the *Financial Management and Accountability Act 1997* and are a general purpose financial statements.

The financial statements and notes have been prepared in accordance with:

- · Finance Minister's Orders (FMOs) for reporting periods ending on or after 1 July 2009; and
- Australian Accounting Standards and Interpretations issued by the Australian Accounting Standards Board (AASB) that apply for the reporting period.

The financial statements have been prepared on an accrual basis and are in accordance with the historical cost convention, except for certain assets at fair value or amortised cost. Except where stated, no allowance is made for the effect of changing prices on the results or the financial position.

Note 1: Summary of Significant Accounting Policies (continued)

The financial report is presented in Australian dollars and values are rounded to the nearest thousand dollars unless otherwise specified.

Unless an alternative treatment is specifically required by an accounting standard or the FMOs, assets and liabilities are recognised in the Balance Sheet when and only when it is probable that future economic benefits will flow to the entity or a future sacrifice of economic benefits will be required and the amounts of the assets or liabilities can be reliably measured. However, assets and liabilities arising under agreements equally proportionately unperformed are not recognised unless required by an accounting standard. Liabilities and assets that are unrealised are reported in the Schedule of Commitments and the Schedule of Contingencies (other than unquantifiable or remote contingencies, which are reported at Note 13).

Unless alternative treatment is specifically required by an accounting standard, income and expenses are recognised in the Statement of Comprehensive Income when and only when the flow, consumption or loss of economic benefits has occurred and can be reliably measured.

Administered revenues, expenses, assets, liabilities and cash flows reported in the Schedule of Administered Items and related notes are accounted for on the same basis and using the same policies as for Departmental items, except where otherwise stated in Note 1.22.

1.3 Significant Accounting Judgements and Estimates

In the process of applying the accounting policies listed in this note, the Department has made the following judgement that has a significant impact on the amounts recorded in the financial statements:

• the fair value of land and buildings has been taken to be the market value of similar properties as determined by an independent valuer. In some instances, the Department buildings are purpose built and may in fact realise more or less in the market.

No accounting assumptions or estimates have been identified that have a significant risk of causing a material adjustment to carrying amounts of assets and liabilities within the next accounting period.

1.4 New Australian Accounting Standard Requirements

Adoption of New Australian Accounting Standard Requirements

No accounting standard has been adopted earlier than the application date as stated in the standard. The following new standards, amendments and interpretations which were issued prior to the signing of the statement by the Chief Executive and Chief Financial Officer, were applicable to the current reporting period:

AASB 5	Non-current Assets Held for Sale and Discontinued Operations - June 2009 (Compilation)
AASB 7	Financial Instruments: Disclosures - June 2009 (Compilation)
AASB 101	Presentation of Financial Statements - June 2009 (Compilation)
AASB 102	Inventories - June 2009 (Compilation)
AASB 107	Statement of Cash Flows - June 2009 (Compilation)
AASB 110	Events after the Reporting Period - June 2009 (Compilation)
AASB 116	Property, Plant and Equipment - June 2009 (Compilation)
AASB 117	Leases - June 2009 (Compilation)

Notes to and forming part of the Financial Statements Note 1: Summary of Significant Accounting Policies (continued)

Note 1: Summar	y of Significant Accounting Policies (continued)
AASB 118	Revenue - August 2008 (Compilation).
AASB 119	Employee Benefits - June 2009 (Compilation)
AASB 132	Financial Instruments: Presentation - June 2009 (Compilation)
AASB 136	Impairment of Assets - June 2009 (Compilation)
AASB 137	Provisions, Contingent Liabilities and Contingent Assets - June 2009 (Compilation)
AASB 138	Intangible Assets - June 2009 (Compilation)
AASB 139	Financial Instruments: Recognition and Measurement - October 2009 (Compilation)
AASB 1031	Materiality - December 2007 (Compilation)
AASB 1048	Interpretation of Standards - June 2010 (Principal)
Interpretation 1	Changes in Existing Decommissioning, Restoration and Similar Liabilities - June 2009 (Compilation)
Interpretation 4	Determining whether an Arrangement contains a Lease - June 2009 (Compilation)
Interpretation 14	AASB 119 – The Limit on a Defined Benefit Asset, Minimum Funding Requirements and their Interaction - June 2009 (Compilation)
Interpretation 1019	The Superannuation Contributions Surcharge - December 2007 (Compilation)
Interpretation 1031	Accounting for the Goods and Services Tax (GST) - December 2007 (Compilation)

Future Australian Accounting Standard Requirements

The following new standards, amendments to standards or interpretations have been issued by the Australian Accounting Standards Board but are effective for future reporting periods. It is estimated that the adoption of these pronouncements will have no material future financial impact on the entity:

AASB 1	First-time Adoption of Australian Accounting Standards - February 2010 (Compilation)
AASB 5	Non-current Assets Held for Sale and Discontinued Operations - December 2009 (Compilation)
AASB 7	Financial Instruments: Disclosures - February 2010 (Compilation)
AASB 8	Operating Segments - December 2009 (Compilation)
AASB 9	Financial Instruments - December 2009 (Principal)
AASB 108	Accounting Policies, Changes in Accounting Estimates and Errors - December 2009 (Compilation)
AASB 110	Events after the Reporting Period - December 2009 (Compilation)
AASB 118	Revenue - May 2009 (Compilation)

Note 1: Summa	ry of Significant Accounting Policies (continued)
AASB 119	Employee Benefits - December 2009 (Compilation)
AASB 124	Related Party Disclosures - December 2009 (Principal)
AASB 132	Financial Instruments: Presentation - October 2009 (Compilation)
AASB 137	Provisions, Contingent Liabilities and Contingent Assets - December 2009 (Compilation)
AASB 139	Financial Instruments: Recognition and Measurement - December 2009 (Compilation)
AASB 2009-11	Amendments to Australian Accounting Standards arising from AASB 9 [AASB 1, 3, 4, 5, 7, 101, 102, 108, 112, 118, 121, 127, 128, 131, 132, 136, 139, 1023 & 1038 and Interpretations 10 & 12] - 07 Dec 2009
AASB 2010-3	Amendments to Australian Accounting Standards arising from the Annual Improvements Project [AASB 3, AASB 7, AASB 121, AASB 128, AASB 131, AASB 132 & AASB 139] - 23 Jun 2010
AASB 2010-4	Further Amendments to Australian Accounting Standards arising from the Annual Improvements Project [AASB 1, AASB 7, AASB 101 & AASB 134 and Interpretation 13] - 23 Jun 2010
Interp. 4	Determining whether an Arrangement contains a Lease - December 2009 (Compilation)
Interp. 14	AASB 119 – The Limit on a Defined Benefit Asset, Minimum Funding Requirements and their Interaction - December 2009 (Compilation)
455	

1.5 Revenue

Revenue from Government

Amounts appropriated for departmental output appropriations for the year (adjusted for any formal additions and reductions) are recognised as revenue when the Department gains control of the appropriation, except for certain amounts that relate to activities that are reciprocal in nature, in which case revenue is recognised only when it has been earned.

Appropriations receivable are recognised at their nominal amounts.

Resources Received Free of Charge

Resources received free of charge are recognised as revenue, when and only when, a fair value can be reliably determined and the services would have been purchased if they had not been donated. Use of those resources is recognised as an expense.

Resources received free of charge are recorded as either revenue or gains depending on their nature.

Other Types of Revenue

Revenue from the sale of goods is recognised when:

- the risks and rewards of ownership have been transferred to the buyer;
- the Departments retains no managerial involvement nor effective control over the goods;
- the revenue and transaction costs incurred can be reliably measured; and
- it is probable that the economic benefits associated with the transaction will flow to the entity.

Note 1: Summary of Significant Accounting Policies (continued)

Revenue from the rendering of services is recognised by reference to the stage of completion of contracts at the reporting date. The revenue is recognised when:

- the amount of revenue, stage of completion and transaction costs incurred can be reliably measured; and
- the probable economic benefits of the transaction will flow to the entity.

The stage of completion of contracts at the reporting date is determined by reference to the proportion that costs incurred to date bear to the estimated total costs of the transaction.

Receivables for goods and services, which have 30 day terms, are recognised at the nominal amounts due less any provision for bad and doubtful debts. Collectability of debts is reviewed at balance date. Allowances are made when collectability of the debt is no longer probable.

Interest revenue is recognised using the effective interest method as set out in AASB 139 Financial Instruments: Recognition and Measurement.

1.6 Gains

Other Resources Received Free of Charge

Contributions of assets at no cost of acquisition or for nominal consideration are recognised as gains at their fair value when the asset qualifies for recognition, unless received from another Australian Government Agency or Authority as a consequence of a restructuring of administrative arrangements (refer to Note 1.7).

Resources received free of charge are recorded as either revenue or gains depending on their nature.

Sale of Assets

Gains from disposal of non-current assets are recognised when control of the asset has passed to the buyer.

1.7 Transactions with the Government as Owner

Equity Injections

Amounts appropriated which are designated as 'equity injections' for a year (less any formal reductions) are recognised directly in contributed equity in that year.

Other Distributions to Owners

The FMOs require that distributions to owners be debited to contributed equity unless in the nature of a dividend. In 2009-10, by agreement with the Department of Finance and Deregulation, the Department returned from the Overseas Property Office net sale proceeds of \$5,927,485 (2008-09: \$7,997,667).

1.8 Employee Benefits

Liabilities for services rendered by employees are recognised at the reporting date to the extent that they have not been settled.

Liabilities for 'short-term employee benefits' (as defined in AASB 119 *Employee Benefits*) and termination benefits due within twelve months of balance date are measured at their nominal amounts.

The nominal amount is calculated with regard to the rates expected to be paid on settlement of the liability.

Note 1: Summary of Significant Accounting Policies (continued)

All other employee benefit liabilities are measured at the present value of the estimated future cash outflows to be made in respect of services provided by employees up to the reporting date.

Leave

The liability for employee benefits includes provision for annual leave and long service leave. No provision has been made for sick leave for Australia based employees, as all sick leave is non-vesting and the average sick leave taken in future years by employees of the Department is estimated to be less than the annual entitlement for sick leave. In the case of locally engaged staff at overseas posts, where the entitlement is vested, a liability has been recognised.

The leave liabilities are calculated on the basis of employees' remuneration at the estimated salary rates that will be applied at the time the leave is taken, including the Department's employer superannuation contribution rates to the extent that the leave is likely to be taken during service rather than paid out on termination.

The liability for long service leave has been determined with reference to an actuarial assessment conducted as at 30 June 2008. The estimate of the present value of the liability takes into account attrition rates and pay increases through promotion, inflation and changes in the government bond rate.

Overseas Allowances

Overseas conditions of service entitlements for officers during their posting are expensed as incurred. At reporting date the Department did not recognise any liability for overseas allowances, except as part of year-end salary accruals.

Separation and Redundancy

Provision is made for separation and redundancy benefit payments. The Department recognises a provision for termination when it has developed a detailed formal plan for the terminations and has informed those employees affected that it will carry out the terminations.

In some countries, locally engaged staff at overseas posts are entitled to separation benefits. The provision for these benefits has been classified as employee benefits.

Superannuation

Australian based staff of the Department are members of the Commonwealth Superannuation Scheme (CSS), the Public Sector Superannuation Scheme (PSS) or the Public Sector Superannuation accumulation plan (PSSap). The CSS and PSS are defined benefit schemes for the Australian Government. The PSSap is a defined contribution scheme.

The liability for the defined benefits is recognised in the financial statements of the Australian Government and is settled by the Australian Government in due course. This liability is reported by the Department of Finance and Deregulation as an administered item.

The Department makes employer contributions to the employee superannuation schemes at rates determined by an actuary to be sufficient to meet the cost to the Australian Government of the superannuation entitlements of the Department's employees. The Department accounts for the contributions as if they were contributions to defined contributions plans. Where required, the Department contributes superannuation to comply with overseas local labour laws.

Australian based staff who are engaged on a temporary basis and locally engaged staff engaged overseas who are considered to be Australian residents for taxation purposes have compulsory employer superannuation contributions made on their behalf by the Department to the Australian Government Employees Superannuation Trust (AGEST) or another complying fund as nominated by them.

Note 1: Summary of Significant Accounting Policies (continued)

The liability for superannuation recognised as at 30 June represents outstanding contributions for the final fortnight of the year.

The Department administers defined benefit pension schemes for some locally engaged staff in North America, the United Kingdom, Ireland and India on behalf of the Australian Government (refer to Note 20).

1.9 Leases

A distinction is made between finance leases and operating leases. Finance leases effectively transfer from the lessor to the lessee substantially all the risks and rewards incidental to ownership of leased non-current assets. An operating lease is a lease that is not a finance lease. In operating leases, the lessor effectively retains substantially all such risks and benefits.

Where a non-current asset is acquired by means of a finance lease, the asset is capitalised at either the fair value of the lease property or, if lower, the present value of minimum lease payments at the inception of the contract and a liability is recognised at the same time and for the same amount.

The discount rate used is the interest rate implicit in the lease. Leased assets are amortised over the period of the lease. Lease payments are allocated between the principal component and the interest expense.

1.10 Borrowing Costs

All borrowing costs are expensed as incurred.

1.11 Cash

Cash and cash equivalents includes cash on hand, cash held with outsiders, demand deposits in bank accounts with an original maturity of 3 months or less that are readily convertible to known amounts of cash and subject to insignificant risk of changes in value. Cash is recognised at its nominal amount.

1.12 Financial Assets

The Department classifies its financial assets in the following categories:

- financial assets at fair value through profit or loss;
- · held-to-maturity investments;
- · available-for-sale financial assets; and
- · loans and receivables.

The classification depends on the nature and purpose of the financial assets and is determined at the time of initial recognition.

Financial assets are recognised and derecognised upon 'trade date'.

Effective Interest Method

The effective interest method is a method of calculating the amortised cost of a financial asset and of allocating interest income over the relevant period. The effective interest rate is the rate that exactly discounts estimated future cash receipts through the expected life of the financial asset, or, where appropriate, a shorter period.

Income is recognised on an effective interest rate basis except for financial assets that are recognised at fair value through profit or loss.

Note 1: Summary of Significant Accounting Policies (continued)

Financial Assets at Fair Value through Profit or Loss

Financial assets are classified as financial assets at fair value through profit or loss where the financial assets:

- have been acquired principally for the purpose of selling in the near future;
- are a part of an identified portfolio of financial instruments that the agency manages together and has a recent actual pattern of short-term profit-taking; or
- are derivatives that are not designated and effective as a hedging instrument.

Assets in this category are classified as current assets.

Financial assets at fair value through profit or loss are stated at fair value, with any resultant gain or loss recognised in profit or loss. The net gain or loss recognised in profit or loss incorporates any interest earned on the financial asset.

Held-to-Maturity Investments

Non-derivative financial assets with fixed or determinable payments and fixed maturity dates that the group has the positive intent and ability to hold to maturity are classified as held-to-maturity investments. Held-to-maturity investments are recorded at amortised cost using the effective interest method less impairment, with revenue recognised on an effective yield basis.

Available-for-Sale Financial Assets

Available-for-sale financial assets are non-derivatives that are either designated in this category or not classified in any of the other categories.

Available-for-sale financial assets are recorded at fair value. Gains and losses arising from changes in fair value are recognised directly in the reserves (equity) with the exception of impairment losses. Interest is calculated using the effective interest method and foreign exchange gains and losses on monetary assets are recognised directly in profit or loss. Where the asset is disposed of or is determined to be impaired, part (or all) of the cumulative gain or loss previously recognised in the reserve is included in profit for the period.

Where a reliable fair value cannot be established for unlisted investments in equity instruments, cost is used. The Department has no such instruments.

Loans and Receivables

Trade receivables, loans and other receivables that have fixed or determinable payments that are not quoted in an active market are classified as 'loans and receivables'. Loans and receivables are measured at amortised cost using the effective interest method less impairment. Interest is recognised by applying the effective interest rate.

Impairment of Financial Assets

Financial assets are assessed for impairment at each balance date.

Financial assets held at amortised cost - If there is objective evidence that an impairment loss
has been incurred for loans and receivables or held to maturity investments held at amortised
cost, the amount of the loss is measured as the difference between the asset's carrying amount
and the present value of estimated future cash flows discounted at the asset's original effective
interest rate. The carrying amount is reduced by way of an allowance account. The loss is
recognised in the Statement of Comprehensive Income.

Note 1: Summary of Significant Accounting Policies (continued)

- Available-for-sale financial assets If there is objective evidence that an impairment loss on an
 available-for-sale financial asset has been incurred, the amount of the difference between its cost,
 less principal repayments and amortisation, and its current fair value, less any impairment loss
 previously recognised in expenses, is transferred from equity to the Statement of Comprehensive
 Income.
- Available-for-sale financial assets (held at cost) If there is objective evidence that an impairment
 loss has been incurred the amount of the impairment loss is the difference between the carrying
 amount of the asset and the present value of the estimated future cash flows discounted at the
 current market rate for similar assets.

1.13 Financial Liabilities

Financial liabilities are classified as either financial liabilities 'at fair value through profit or loss' or other financial liabilities.

Financial liabilities are recognised and derecognised upon 'trade date'.

Financial Liabilities at Fair Value through Profit or Loss

Financial liabilities 'at fair value through profit or loss' are initially measured at fair value. Subsequent fair value adjustments are recognised in profit or loss. The net gain or loss recognised in profit or loss incorporates any interest paid on the financial liability.

Other Financial Liabilities

Other financial liabilities, including borrowings, are initially measured at fair value, net of transaction costs.

Other financial liabilities are subsequently measured at amortised cost using the effective interest method, with interest expense recognised on an effective yield basis.

The effective interest method is a method of calculating the amortised cost of a financial liability and of allocating interest expense over the relevant period. The effective interest rate is the rate that exactly discounts estimated future cash payments through the expected life of the financial liability, or, where appropriate, a shorter period.

1.14 Supplier and other payables

Supplier and other payables are recognised at amortised cost. Liabilities are recognised to the extent that the goods or services have been received (and irrespective of having been invoiced).

1.15 Contingent Liabilities and Contingent Assets

Contingent liabilities and contingent assets are not recognised in the Balance Sheet but are reported in the relevant schedules and notes. They may arise from uncertainty as to the existence of a liability or asset, or represent an asset or liability in respect of which the amount cannot be reliably measured. Contingent assets are disclosed when settlement is probable and contingent liabilities are disclosed when settlement is greater than remote.

1.16 Financial Guarantee Contracts

Financial guarantee contracts are accounted for in accordance with AASB 139 *Financial Instruments: Recognition and Measurement.* They are not treated as a contingent liability, as they are regarded as financial instruments outside the scope of AASB 137 *Provisions, Contingent Liabilities and Contingent Assets.*

Note 1: Summary of Significant Accounting Policies (continued)

1.17 Acquisition of Assets

Assets are recorded at cost on acquisition except as stated below. The cost of acquisition includes the fair value of assets transferred in exchange and liabilities undertaken. Assets are initially measured at their fair value plus transaction costs where appropriate.

Assets acquired at no cost, or for nominal consideration, are initially recognised as assets and income at their fair value at the date of acquisition, unless acquired as a consequence of restructuring of administrative arrangements. In the latter case, assets are initially recognised as contributions by owners at the amounts at which they were recognised in the transferor agency's accounts immediately prior to the restructuring.

1.18 Property, Plant and Equipment

Asset Recognition Threshold

Purchases of property, plant and equipment are recognised initially at cost in the Balance Sheet, except for purchases costing less than \$2,000, which are expensed in the year of acquisition (other than where they form part of a group of similar items that are significant in total).

The initial cost of an asset includes an estimate of the cost of dismantling and removing the item and restoring the site on which it is located. This is particularly relevant to 'makegood' provisions in property leases taken up by the Department where an obligation exists to restore the property to its original condition on termination of the lease. These costs are included in the value of the Department's leasehold improvements with a corresponding provision for the 'makegood' recognised.

Revaluations

Fair values for each class of asset are determined as shown below.

Asset Class	Fair value measured at:
Land	Market selling price
Buildings exc. Leasehold improvements	Market selling price
Leasehold Improvements	Depreciated replacement cost
Plant and Equipment	Market selling price
Works of Art	Market selling price

In the absence of market-based evidence, fair value is estimated using depreciated replacement cost.

Following initial recognition at cost, property, plant and equipment are carried at fair value less accumulated depreciation and accumulated impairment losses. Valuations are conducted with sufficient frequency to ensure that the carrying amounts of assets do not differ materially from the assets' fair values as at the reporting date. The regularity of independent valuations depends upon volatility of movements in market values for the relevant assets.

Revaluation adjustments are made on a class basis. Any revaluation increment is credited to equity under the heading of asset revaluation reserve except to the extent that it reverses a previous revaluation decrement of the same asset class that was previously recognised through the surplus/deficit. Revaluation decrements for a class of assets are recognised directly through the operating result except to the extent that they reverse a previous revaluation increment for that class.

Any accumulated depreciation as at the revaluation date is eliminated against the gross carrying amount of the asset and the asset restated to the revalued amount.

Note 1: Summary of Significant Accounting Policies (continued)

Depreciation

Depreciable property, plant and equipment assets are written-off to their estimated residual values over their estimated useful lives to the Department using, in all cases, the straight-line method of depreciation.

Leasehold improvements are depreciated on a straight-line basis over the lesser of the estimated useful life of the improvements or the unexpired period of the lease.

Depreciation rates (useful lives), residual values and methods are reviewed at each reporting date and necessary adjustments are recognised in the current, or current and future reporting periods, as appropriate.

Depreciation rates applying to each class of depreciable asset are based on the following useful lives:

	2010	2009
Buildings	Based on remaining useful life	Based on remaining useful life
Leasehold improvements	Lesser of lease term or 15 years	Lesser of lease term or 15 years
Plant and equipment	5 or 10 years	5 or 10 years
Intangibles	6 years	5 years

The aggregate amount of depreciation allocated during the reporting period is disclosed in Note 3D.

Impairment

Assets were assessed for impairment at 30 June 2010. Where indications of impairment exist, the asset's recoverable amount is estimated and an impairment adjustment made if the asset's recoverable amount is less than its carrying amount.

The recoverable amount of any asset is the higher of its fair value less costs to sell and its value in use. Value in use is the present value of the future cash flows expected to be derived from the asset. Where the future economic benefit of an asset is not primarily dependent on the asset's ability to generate future cash flows, and the asset would be replaced if the Department were deprived of the asset, its value in use is taken to be its depreciated replacement cost.

1.19 Intangibles

The Department's intangibles comprise internally developed software for internal use and purchased software. These assets are carried at cost less accumulated amortisation and accumulated impairment losses. Software is amortised on a straight-line basis over its anticipated useful life. The useful lives of the Department's software assets are 6 years (2008-09: 5 years). All software assets were assessed for indicators of impairment as at 30 June 2010.

1.20 Inventories

Inventories held for sale are valued at the lower of cost and net realisable value. Inventories held for distribution are valued at cost, adjusted for any loss of service potential.

Costs incurred in bringing each item of inventory to its present location and condition, are assigned as follows:

- raw materials and stores purchase cost on a first-in-first-out basis; and
- finished goods and work in progress cost of direct materials and labour plus attributable costs that can be allocated on a reasonable basis.

Inventories acquired at no cost or nominal consideration are initially measured at current replacement cost at the date of acquisition.

Note 1: Summary of Significant Accounting Policies (continued)

1.21 Taxation

The Department is exempt from all forms of Australian taxation except Fringe Benefits Tax (FBT) and the Goods and Services Tax (GST). Overseas, the department may be subject to Value Added Tax (VAT) on the purchase of goods and services.

Revenues, expenses, assets and liabilities are recognised net of GST:

- except where the amount of GST incurred is not recoverable from the Australian Taxation Office;
 and
- · except for receivables and payables.

1.22 Reporting of Administered Activities

Administered revenues, expenses, assets, liabilities and cash flows are disclosed in the Schedule of Administered Items and related notes. Except where otherwise stated below, administered items are accounted for on the same basis and using the same policies as for Departmental items, including the application of Australian Accounting Standards.

Administered Cash Transfers to and from Official Public Account

Revenue collected by the Department for use by the Australian Government rather than the Department is Administered Revenue. Collections are transferred to the Official Public Account (OPA) maintained by the Department of Finance and Deregulation. Conversely, cash is drawn from the OPA to make payments under Parliamentary appropriation on behalf of the Australian Government. These transfers to and from the OPA are adjustments to the administered cash held by the Department on behalf of the Australian Government and reported as such in the Statement of Cash Flows, in the Schedule of Administered Items and in the Administered Reconciliation table in Note 21. The Schedule of Administered Items largely reflects the Australian Government's transactions, through the Department, with parties outside the Australian Government.

Business undertaken on the National Interest Account

Part 5 of the Export Finance and Insurance Corporation Act (*EFIC Act 1991*) provides for the Minister for Trade to give an approval or direction to EFIC to undertake any transaction which the Minister considers is in the national interest. Such transactions may relate to a class of business which EFIC is not authorised to undertake, or involve terms and conditions EFIC would not accept in the normal course of business on its Commercial Account. EFIC manages these transactions on the National Interest Account (NIA).

Where the Minister gives EFIC an approval or direction to undertake a transaction under Part 5 of the Act, the credit risk is borne by the Australian Government and the funding risk is borne by EFIC on the Commercial Account. Accordingly, premium or other incomes arising from these transactions are paid by EFIC to the Australian Government in line with Part 8 of the EFIC Act. EFIC recovers from the Australian Government the costs of administering business undertaken under Part 5 and also recovers from the Australian Government any losses incurred in respect of such business. These transactions are disclosed separately as income and expenses administered on behalf of Government in Notes 17 and 18.

The Department's accounts reflect the Commonwealth's exposure to the NIA. This exposure is disclosed as a liability in Note 20 and reflects the overall business written on the NIA. The detailed transactions undertaken in the NIA are disclosed in EFIC's financial statements in accordance with EFIC's reporting requirements and applicable accounting standards.

Note 1: Summary of Significant Accounting Policies (continued)

Revenue

All administered revenues are revenues relating to the course of ordinary activities performed by the Department on behalf of the Australian Government. Administered fee revenue is recognised when goods or services have been provided.

Loans and Receivables

Where loans and receivables are not subject to concessional treatment, they are carried at amortised cost using the effective interest method. Gains and losses due to impairment, derecognition and amortisation are recognised through surplus and deficit.

Administered Investments

Administered investments in subsidiaries are not consolidated because their consolidation is relevant only at the Whole of Government level. Administered investments other than those held for sale are classified as available-for-sale and are measured at their fair value as at 30 June 2010. Fair value has been taken to be the Australian Government's interest in the net assets of the entity as at balance date.

Guarantees to Controlled Entities

The amounts guaranteed by the Commonwealth have been disclosed in the Schedule of Administered Items and Note 22. At the time of completion of the financial statements, there was no reason to believe that the guarantees would be called upon, and recognition of a liability was therefore not required.

Grants

The Department administers a number of grant programs on behalf of the Australian Government. Grant liabilities are recognised to the extent that (i) the services required to be performed by the grantee have been performed or (ii) the grant eligibility criteria have been satisfied, but payments due have not been made. A commitment is recorded when the Australian Government enters into an agreement to make the grants but services have not been performed or criteria satisfied.

Note 2: Events After the Reporting Period

There have been no events after 30 June 2010 which will affect the financial position of the Department materially at the reporting date.

N 2 F		
Note 3: Expenses		
	2010	2009
	\$'000	\$'000
Note 3A: Employee Benefits	,	
Wages and salaries	296,607	288,502
Superannuation:		
Defined contribution plans	16,633	14,796
Defined benefit plans	27,553	29,961
Leave and other entitlements	32,007	28,527
Separation and redundancies	5,810	3,557
Other employee expenses	11,599	12,950
Total employee benefits	390,209	378,293
Note 3B: Suppliers		
Goods and services		
Passport Expenses	82,101	69,328
Property Related Expenses (excluding rent)	69,658	71,530
Information and Communication Technology	56,014	54,892
Staff Related Expenses	34,589	33,250
Security Expenses	28,586	23,547
Travel Expenses	27,083	21,117
Office Expenses	21,768	22,661
Legal and Other Professional Services	8,622	6,231
Other Expenses	23,364	23,963
Total goods and services	351,785	326,519
Goods and services are made up of:		
Provision of goods – external parties	61,237	56,794
Rendering of services – related entities	23,453	18,911
Rendering of services – external parties	267,095	250,814
Total goods and services	351,785	326,519
Other supplier expenses		
Operating lease rentals:		
Minimum lease payments	77,474	80,507
Workers compensation expenses	1,498	1,392
Total other supplier expenses	78,972	81,899
Total supplier expenses	430,757	408,418
Note 3C: Grants		
Private sector:		
Non-profit organisations	2,569	1,341
Overseas	2,674	1,699
Total grants	5,243	3,040

Note 3: Expenses(continued)		
	2010	2009
	\$'000	\$'000
Note 3D: Depreciation and Amortisation	\$ 000	\$ 000
Depreciation:		
Other infastructure, plant and equipment	30,328	30,760
Buildings	50,741	45,999
Total depreciation	81,069	76,759
Total depreciation	01,009	10,139
Amortisation:		
Assets held under finance leases	148	658
Intangibles - computer software:	3,735	4,050
Total amortisation	3,883	4,708
Total depreciation and amortisation	84,952	81,467
Note 3E: Finance Costs		
Finance leases	461	696
Other interest payments	4	4
Unwinding of discount	987	1,014
Total finance costs	1,452	1,714
Note 2E, Weite Down and Luncium and of A code		
Note 3F: Write-Down and Impairment of Assets Asset write-downs and impairments from:		
Bad and doubtful debts expense	99	293
Revaluation decrement - Property, plant and equipment		
1 7 1	17	1,755
Total write-down and impairment of assets	116	2,0

Note 3: Expenses(continued)		
	2010	2009
	\$'000	\$'000
Note 3G: Losses from Asset Disposals	·	
Land and buildings:		
Proceeds from sale	(6,162)	(8,233)
Carrying value of assets sold	5,684	9,350
Selling expense	265	163
Infastructure, plant and equipment:		
Proceeds from sale	(436)	(163)
Carrying value of assets sold	1,279	601
Selling expense	· -	-
Intangibles:		
Proceeds from disposal	-	-
Carrying value of assets disposed	2	5
Selling expense	-	-
Leasehold improvement		
Proceeds from sale	(18)	-
Carrying value of assets sold	947	1,670
Selling expense	-	-
Total losses from asset sales	1,561	3,393
Note 3H: Other Expenses		
Other expense	129	83
Total other expenses	129	83

Note 4: Income		
	2010	2009
REVENUE	\$'000	\$'000
Note 4A: Sale of Goods and Rendering of Services		
Provision of goods - external parties	30	34
Rendering of services - related entities	91,555	103,504
Rendering of services - external parties	9,480	11,291
Total sale of goods and rendering of services	101,065	114,829
Note 4B: Other Revenue		
Other revenue	7,523	3,459
Total other revenue	7,523	3,459
GAINS		
Note 4C: Foreign Exchange		
Non-speculative	60	336
Total foreign exchange gains	60	336
Note 4D: Other Gains		
Resources received free of charge	400	465
Total other gains	400	465
REVENUE FROM GOVERNMENT		
Note 4E: Revenue from Government		
Appropriations:	00467	05151
Departmental outputs	894,974	871,746
Total revenue from Government	894,974	871,746

Note 5: Income Tax Expense (Competitive Neutrality)

The Department does not engage in providing 'for profit' services, and therefore, does not pay an income tax equivalent under the competitive neutrality guidelines.

Note 6: Other Comprehensive Income

Note 6: Reclassification Adjustments

The Department did not have any reclassification adjustments in 2009-10 (2008-09: Nil)

Note 7: Financial Assets		
	2010	2009
	\$'000	\$'000
Note 7A: Cash and Cash Equivalents		
Special Accounts	2,220	1,112
Cash on hand or on deposit	45,859	39,088
Cash held by outsiders	476	582
Total cash and cash equivalents	48,555	40,782
Note 7B: Trade and Other Receivables		
Good and Services:		
Goods and services - related entities	12,036	22,141
Goods and services - external parties	2,633	5,806
Total receivables for goods and services	14,669	27,947
Appropriations receivable:		
For existing outputs		
- undrawn (Overseas Property Office)	295,385	261,299
- undrawn (Other Departmental)	398,185	283,124
For additional outputs	18,155	32,435
Total appropriations receivable	711,725	576,858
Other receivables:		
GST receivable from the Australian Taxation Office	3,182	2,476
Advances	6,716	6,236
Other	8,675	10,992
Total other receivables	18,573	19,704
Total trade and other receivables (gross)	744,967	624,509
1000 (g1 000)	,	02.,000
Less impairment allowance account:		
Goods and services	(389)	(502)
Total impairment allowance account	(389)	(502)
Total trade and other receivables (net)	744,578	624,007
Receivables are expected to be recovered in:		
No more than 12 months	740,182	620,037
More than 12 months	4,396	3,970
Total trade and other receivables (net)	744,578	624,007
Tom the difference (net)	777,370	024,007

All receivables are non-interest bearing. Credit items are net 30 days (2009: 30 days).

Appropriations receivable undrawn are appropriations controlled by the Department but held in the Official Public Account under the Government's just-in-time drawdown arrangements.

Appropriations receivable for additional outputs are accrued revenues for services provided in the current year either under a purchasing agreement with the Government or by a Cabinet direction. Funding for these services will be provided by appropriations in the subsequent year.

Note 7B: Trade and Other Receivables			
Receivables are aged as follows:			
Not overdue	738,978	609,711	
Overdue by:	700,770	005,711	
0 to 30 days	2,062	7,421	
31 to 60 days	102	1,462	
61 to 90 days	1,330	348	
More than 90 days	2,495	5,567	
Total receivables (gross)	744,967	624,509	
The impairment allowance account is aged as follows:			
Not overdue	-	-	
Overdue by:			
0 to 30 days	_	-	
31 to 60 days	_	-	
61 to 90 days	-	-	
More than 90 days	389	502	
Total impairment allowance account	389	502	
Reconciliation of the Impairment Allowance Account:			
-			
-	Goods and	Other	
-	services	receivables	Tota
Movements in relation to 2010			
Movements in relation to 2010 Opening balance	services	receivables	\$'00
Movements in relation to 2010	services \$'000	receivables \$'000	\$'00
Movements in relation to 2010 Opening balance Amounts written off Amounts recovered and reversed	services \$'000 163 (163)	receivables \$'000 339 - (35)	\$'00 50:
Movements in relation to 2010 Opening balance Amounts written off Amounts recovered and reversed Increase/(decrease) recognised in net surplus	services \$'000 163 (163) 61	receivables \$'000 339 - (35) 24	\$'00 50 (198 8
Movements in relation to 2010 Opening balance Amounts written off Amounts recovered and reversed Increase/(decrease) recognised in net surplus	services \$'000 163 (163)	receivables \$'000 339 - (35)	\$'00 502
Opening balance Amounts written off Amounts recovered and reversed Increase/(decrease) recognised in net surplus Closing balance	services \$'000 163 (163) 61	receivables \$'000 339 - (35) 24	\$'00 50 (198 8
Opening balance Amounts written off Amounts recovered and reversed Increase/(decrease) recognised in net surplus Closing balance	services \$'000 163 (163) 61	receivables \$'000 339 - (35) 24	\$'00 50 (198 8
Opening balance Amounts written off Amounts recovered and reversed Increase/(decrease) recognised in net surplus Closing balance	services \$'000 163 - (163) 61 61	receivables \$'000 339 - (35) 24 328	\$'00 50 (198 8 38
Opening balance Amounts written off Amounts recovered and reversed Increase/(decrease) recognised in net surplus Closing balance	\$ervices \$'000 163 - (163) 61 61	receivables \$'000 339 (35) 24 328	\$'000 50 (199 8 38
Movements in relation to 2010 Opening balance Amounts written off Amounts recovered and reversed Increase/(decrease) recognised in net surplus Closing balance Movements in relation to 2009	\$ervices \$'000 163 - (163) 61 61 Goods and services	receivables \$'000 339 (35) 24 328 Other receivables	\$'00 50 (199 8 38 Tot \$'00
Movements in relation to 2010 Opening balance Amounts written off Amounts recovered and reversed Increase/(decrease) recognised in net surplus Closing balance Movements in relation to 2009	\$ervices \$'000 163 - (163) 61 61 Goods and services	receivables \$'000 339 (35) 24 328 Other receivables \$'000	\$'00 50 (199 8 38 Tot \$'00
Movements in relation to 2010 Opening balance Amounts written off Amounts recovered and reversed Increase/(decrease) recognised in net surplus Closing balance Movements in relation to 2009 Opening balance	\$ervices \$'000 163 - (163) 61 61 Goods and services	receivables \$'000 339 (35) 24 328 Other receivables \$'000 (305)	\$'00 50 (198 8 38 Tot \$'00 (30)
Amounts recovered and reversed Increase/(decrease) recognised in net surplus Closing balance Movements in relation to 2009 Opening balance Amounts written off	\$ervices \$'000 163 - (163) 61 61 Goods and services	receivables \$'000 339 (35) 24 328 Other receivables \$'000 (305)	\$'00 50 (198 8

Note 8: Non-Financial Assets		
	2010	2009
	\$'000	\$'000
Note 8A: Land and Buildings		
Land at fair value	916,330	1,036,126
Buildings on freehold land:		
Work in progress ¹	7,891	3,506
Fair value	725,561	688,447
Accumulated depreciation	(12)	(5,500)
Total buildings on freehold land	1,649,770	1,722,579
Leasehold improvements:		
Fair value	246,573	171,783
Accumulated depreciation	(67,231)	(32,657)
Work in progress	31,871	89,348
Total leasehold improvements	211,213	228,474
Total land and buildings	1,860,983	1,951,053

¹This is a qualifying asset and includes foreign exchange gains and losses which have been capitalised.

Two properties (a residence in Suva, Fiji and a Weather Station in Vanimo, PNG) have been classified as Assets Held for Sale. Total value is \$499,395.

Note 8B: Infastructure, Plant and Equipment

Other Infastructure, plant and equipment:

Fair value	174,574	191,947
Accumulated depreciation	(44,218)	(69,591)
Work in progress	12,410	5,399
Accumulated impairment losses	-	-
Total Infrastructure, plant and equipment	142,766	127,755

All revaluations are conducted in accordance with the revaluation policy stated at Note 1. On 31 March 2010 and 30 June 2010, independent valuers, the Australian Valuation Office, Savills Pty Ltd and Pickles Valuations conducted the revaluations.

Revaluation decrements of \$118,167,000 for land (2009: increments of \$74,610,038) and increments of \$41,955,064 for buildings on freehold land (2009: decrements of \$12,694,063), impairment losses of \$87,993 for leasehold improvements (2009: decrements of \$35,424) and revaluation increments of \$598,341 for other plant and equipment (2009: decrements of \$436,407) were made to the asset revaluation reserve. Impairment losses of \$10,514 for other plant and equipment (2009: revaluation decrements of \$1,755,144) were expensed.

Note 8: Non-Financial Assets(continued)

Note 8C: Reconciliation of the Opening and Closing Balances of Property, Property, Plant and Equipment (2009-10)

				Infastructure,	
			Total land and	plant &	
	Land	Buildings	buildings	equipment	Total
	\$,000	\$,000	\$,000	\$,000	\$,000
As at 1 July 2009					
Gross book value	1,036,126	860,230	1,896,356	191,947	2,088,303
Accumulated depreciation and impairment		(38,157)	(38,157)	(69,591)	(107,748)
Work in progress		92,854	92,854	5,399	98,253
Net book value 1 July 2009	1,036,126	914,927	1,951,053	127,755	2,078,808
Additions:					
By purchase	3,060	36,569	39,629	28,156	67,785
By donation/gift		•	•	w	w
Revaluations and impairments recognised in other comprehensive income	(118,167)	41,867	(76,300)	869	(75,702)
Revaluations recognised in the operating result		•	•	(10)	(10)
Assets held for sale or in a disposal group held for sale	204	296	200	•	200
Depreciation expense		(50,889)	(50,889)	(30,327)	(81,216)
Asset transfers	•	57,214	57,214	10,398	67,612
Net movement in work in progress	•	(53,092)	(53,092)	7,011	(46,081)
Disposals:			•		•
Other	(4,893)	(2,238)	(7,131)	(820)	(7,951)
Net book value 30 June 2010	916,330	944,654	1,860,984	142,766	2,003,750
Net book value as of 30 June 2010 represented by:					
Gross book value	916.330	972,135	1.888.465	174.574	2.063.039
Accumulated depreciation		(67,243)	(67,243)	(44,218)	(111,461)
Work in progress	•	39,762	39,762	12,410	52,172
	916,330	944,654	1,860,984	142,766	2,003,750

Note 8: Non-Financial Assets(continued)

Note 8C (Cont'd): Reconciliation of the Opening and Closing Balances of Property, Property, Plant and Equipment (2008-09)

				Infastructure,	
	Land \$*000	Buildings \$'000	Total land and buildings	plant & equipment \$'000	Total \$'000
As at 1 July 2008					
Gross book value	957,878	842,934	1,800,812	159,356	1,960,168
Accumulated depreciation and impairment	•	(11,604)	(11,604)	(42,144)	(53,748)
Work in progress		75,720	75,720	1,878	77,598
Net book value as at 1 July 2008	957,878	907,050	1,864,928	119,090	1,984,018
Additions:					
By purchase	8,809	45,369	54,178	36,768	90,946
By finance lease	•	1	1	1	1
By donation/gift	•	1	1	16	16
Revaluations and impairments recognised in other comprehensive income	74,610	(12,729)	61,881	(437)	61,444
Revaluations recognised in the operating result	•	1	ı	(1,755)	(1,755)
Depreciation expense	•	(46,657)	(46,657)	(30,760)	(77,417)
Other movements	•	1	1	1	•
Asset transfers	•	7,742	7,742	1,913	9,655
Net movement in work in progress	•	17,134	17,134	3,521	20,655
Disposals:			1		•
Other	(5,171)	(2,982)	(8,153)	(601)	(8,754)
Net book value as at 30 June 2009	1,036,126	914,927	1,951,053	127,755	2,078,808
Net book value as of 30 June 2009 represented by:					
Gross book value	1,036,126	860,230	1,896,356	191,947	2,088,303
Accumulated depreciation and impairment	•	(38,157)	(38,157)	(69,591)	(107,748)
Work in progress	•	92,854	92,854	5,399	98,253
	1,036,126	914,927	1,951,053	127,755	2,078,808

Note 8: Non-Financial Assets(continued)		
	2010	2009
	\$'000	\$'000
Note 8D: Intangibles		
Computer software:		
Internally developed – in progress	4,178	548
Internally developed – in use	28,769	21,267
Purchased	19,493	15,802
Total computer software (gross)	52,440	37,617
Accumulated amortisation	(31,293)	(27,652)
Total computer software (net)	21,147	9,965
	<u></u>	
Total intangibles	21,147	9,965

No indicators of impairment were found for intangible assets.

No intangibles are expected to be sold or disposed of within the next 12 months.

Note 8E: Reconciliation of the Opening and Closing Balances of Intangibles (2009-10)

	Computer software internally developed \$'000	Computer software purchased \$'000	Total \$'000
As at 1 July 2009	1		
Gross book value	21,267	15,802	37,069
Accumulated amortisation and impairment	(16,894)	(10,758)	(27,652)
Assets under construction	548	-	548
Net book value 1 July 2009	4,921 -	5,044	9,965
Additions:			
By purchase	-	2,084	2,084
Internally developed	2,808		2,808
Amortisation	(2,189)	(1,546)	(3,735)
Other movements			
Asset Transfers	2,311	642	2,953
Reclassification - purchased to internally developed	(151)	151	-
Net movement in assets under construction (WIP)	3,629	3,445	7,074
Disposals:			-
Other	(2)		(2)
Net book value 30 June 2010	11,327	9,820	21,147
Net book value as of 30 June 2010 represented by:			
Gross book value	28,769	16,048	44,817
Accumulated amortisation and impairment	(21,620)	(9,673)	(31,293)
Assets under construction	4,178	3,445	7,623
	11,327	9,820	21,147

Note 8: Non-Financial Assets(continued)

Note 8E (Cont'd): Reconciliation of the Opening and Closing Balances of Intangibles (2008-09)

	Computer software internally developed \$'000	Computer software purchased \$'000	Total \$'000
As at 1 July 2008			
Gross book value	10,297	18,657	28,954
Accumulated amortisation and impairment	(7,251)	(14,701)	(21,952)
Assets under construction	74	1,439	1,513
Net book value 1 July 2008	3,120 -	5,395	8,515
Additions:			
By purchase	-	1,614	1,614
Internally developed	852	-	852
Amortisation	(1,848)	(2,202)	(4,050)
Other movements:			-
Asset Transfers	2,285	1,718	4,003
Reclassification - purchased to internally developed	38	(38)	-
Net movement in assets under construction (WIP)	474	(1,439)	(965)
Disposals:			
Other	-	(4)	(4)
Net book value 30 June 2009	4,921	5,044	9,965
Net book value as of 30 June 2009 represented by:			
Gross book value	21,267	15,802	37,069
Accumulated amortisation and impairment	(16,894)	(10,758)	(27,652)
Assets under construction	548		548
	4,921	5,044	9,965

Note 8: Non-Financial Assets(continued)		
	2010	2009
	\$'000	\$'000
Note 8F: Inventories		
Inventories held for sale:		
Finished goods	34,524	31,402
Total inventories held for sale	34,524	31,402
Inventories held for distribution	162	87
Total inventories	34,686	31,489
No items of inventory were recognised at fair value less cost to sell.		
All inventory is expected to be sold or distributed in the next 12 months.		
Note 8G: Other Non-Financial Assets		
Prepayments		
Property Leases	16,129	16,281
Other	11,429	8,101
Total other non-financial assets	27,558	24,382
No indicators of impairment were found for other non-financial assets.		
Total other non-financial assets - are expected to be recovered in:		
No more than 12 months	22,097	18,218
More than 12 months	5,461	6,164
Total other non-financial assets	27,558	24,382

Note 9: Payables		
	2010	2009
	\$'000	\$'000
Note 9A: Suppliers		
Trade creditors and accruals	83,120	85,973
Total supplier payables	83,120	85,973
Supplier payables expected to be settled within 12 months:		
Related entities	9,382	21,411
External parties	73,738	64,562
Total supplier payables	83,120	85,973
Note OP, Other Perceller		
Note 9B: Other Payables	11.050	6.010
Prepayment received	11,870 7,169	6,019 12,659
Salaries and wages Superannuation	7,109	556
Superannuation Separations and redundancies	434	330
Other	7,009	5,545
Total other payables	27,182	24,779
The state of the s		•
Total other payables are expected to be settled in: No more than 12 months	20.475	24.770
No more than 12 months More than 12 months	20,475 6,707	24,779
Total other payables		24,779
Total other payables	27,182	24,779

Note 10: Interest Bearing Liabilities		
	2010	2009
	\$'000	\$'000
Note 10A: Leases		
Finance leases	<u>-</u>	667
Total finance leases	<u> </u>	667
Payable:		
Within one year:		
Minimum lease payments	-	667
Deduct: future finance charges	-	(19)
Finance leases recognised on the balance sheet		648

The finance lease in relation to a residential compound in East Timor expired in 2009-10. At 30 June 2010, the Department does not have any finance leases.

Note 11: Provisions		
Note 11. Flovisions		
	2010	2009
	\$'000	\$'000
Note 11A: Employee Provisions	Ψ 000	Ψ 000
Annual Leave	28,485	26,193
Long Service Leave	61,230	54,939
Superannuation	7,803	7,614
Separation and redundancies	10,876	11,238
Other employee provisions	9,344	9,257
Total employee provisions	117,738	109,241
Employee provisions are expected to be settled in:		
No more than 12 months	44,543	50,456
More than 12 months	73,195	58,785
Total employee provisions	117,738	109,241
Note 11B: Other Provisions		
Provision for restoration obligations	23,979	19,547
Total other provisions	23,979	19,547
Other provisions are expected to be settled in:		
No more than 12 months	3,794	3,121
More than 12 months	20,185	16,426
Total other provisions	23,979	19,547
	Provision for	
	restoration	Total
	\$'000	\$'000
Carrying amount 1 July 2009	19,547	19,547
Additional provisions made	716	716
Revaluation of provisions	3,011	3,011
Amounts reversed upon leaving the premises	(291)	(291)
Unwinding of discount or change in discount rate	996	996
Closing balance 2010	23,979	23,979

The Department currently has 66 agreements (2009: 63) for the leasing of premises where the Department has raised a provision to restore the premises to their original condition at the conclusion of the lease. The provision reflects the present value of this obligation.

Note 12: Cash Flow Reconciliation		
	2010	2009
	\$'000	\$'000
Reconciliation of cash and cash equivalents as per Balance Sheet to Cash Flow Statement	Ψ	Ψ 000
Cash and cash equivalents as per:		
Cash flow statement	48,555	40,782
Balance sheet	48,555	40,782
Difference		
Reconciliation of net cost of services to net cash from operating activities:		
Net cost of services	(805,371)	(759,367)
Add revenue from Government	894,974	871,746
Adjustments for non-cash items		
Depreciation / amortisation	84,952	81,467
Net write down of non-financial assets	17	2,049
Loss on disposal of assets	1,561	3,394
Investing OPA (receivable)	(34,352)	(51,935)
Effect of foreign exchange on cash	(60)	(337)
Finance lease expense	461	696
Interest	4	4
Changes in assets / liabilities		
(Increase) / decrease in net receivables	(91,590)	(28,013)
(Increase) / decrease in inventories	(3,197)	(15,967)
(Increase) / decrease in prepayments	(2,604)	(1,884)
Increase / (decrease) in other assets	1,511	3,930
Increase / (decrease) in employee provisions	3,585	16,151
Increase / (decrease) in supplier payables	(2,440)	3,882
Increase / (decrease) in unearned income	6,335	(6,006)
Increase / (decrease) in other provisions	2,122	6,051
Increase / (decrease) in other liabilities	1,382	343
Net cash from (used by) operating activities	57,290	126,204

Note 13: Contingent Liabilities and Assets						
			Claims for			
	Guarant	tees	damages or o	costs	Total	
	2010	2009	2010	2009	2010	2009
	\$'000	\$'000	\$'000	\$'000	\$'000	\$'000
Contingent assets						
Balance from previous period	-	-	1,108	512	1,108	512
New	-	-	92	-	92	-
Re-measurement	-	-	-	638	-	638
Assets recognised	-	-	(15)	(42)	(15)	(42)
Expired	-	-	(1,084)	-	(1,084)	-
Total contingent assets	-	-	101	1,108	101	1,108
Contingent liabilities						
Balance from previous period	426	431	1,193	691	1,619	1,122
New	-	-	408	729	408	729
Re-measurement	(31)	3	(361)	3	(392)	6
Liabilities recognised	-	-	(60)	(230)	(60)	(230)
Obligations expired	(261)	(8)	(169)	-	(430)	(8)
Total contingent liabilities	134	426	1,011	1,193	1,145	1,619
Net contingent assets (liabilities)	(134)	(426)	(910)	(85)	(1,044)	(511)

Quantifiable Contingencies

The Schedule of Contingencies reports contingent liabilities in respect of claims for damages / costs of \$1,010,837 (2009: \$1,193,210). This amount represents an estimate of the Department's liability based on precedent cases and on advice from the Department's external legal service providers. The Department is defending the claims.

The Schedule of Contingencies reports contingent liabilities in respect of bank and residential lease guarantees made by the department of \$133,504 (2009: \$426,411).

The Schedule also reports contingent assets in respect of claims for damages / costs of \$101,494 (2009: \$1,107,868). The Department is expecting to succeed in claims and receive costs from claimants, although the cases are continuing. The estimate is based on precedent in such cases and on advice from the Department's external legal service providers.

Unquantifiable Contingencies

At 30 June 2010, the Department was defending a number of litigation claims in relation to losses allegedly suffered by claimants. In addition, the Department has a number of pending insurance claims in which a relaible estimate is not available.

Significant Remote Contingencies

The Department is currently defending a number of other legal claims. At 30 June 2010, advice from the Department's external legal service providers is that the Department has a strong case in each of these matters and is not likely to be found liable.

ì	Vote	14:	Senior	Executive	Remunerat	ion

Note 14A: Actual Remuneration Paid to Senio The number of senior executives who received or were due to receive:	<u>r Executives</u> 2010	2009
less than \$145,000*	14	15
\$145,000 to \$159,999	1	1
\$160,000 to \$174,999	6	7
\$175,000 to \$189,999	6	3
\$190,000 to \$204,999	7	11
\$205,000 to \$219,999	16	14
\$220,000 to \$234,999	18	12
\$235,000 to \$249,999	6	7
\$250,000 to \$264,999	3	6
\$265,000 to \$279,999	9	9
\$280,000 to \$294,999	4	6
\$295,000 to \$309,999	6	1
\$310,000 to \$324,999	-	2
\$325,000 to \$339,999	2	2
\$355,000 to \$369,999	1	-
\$385,000 to \$399,999	1	-
\$520,000 to \$534,999	-	1
Total	100	97

^{*} Excluding acting arrangements and part-year service.

Total expense recognised in relation to Senior Executive employment

\$	\$
14,872,226	13,404,383
35,513	250,424
996,519	621,473
2,141,851	2,113,124
18,046,110	16,389,403
2,938,093	3,377,656
263,072	564,903
21,247,275	20,331,962
	35,513 996,519 2,141,851 18,046,110 2,938,093 263,072

During the year the entity paid \$555,843 in termination benefits to senior executives (2009: \$85,907). This amount is excluded from the 'Total expense recognised in relation to Senior Executive employment' above.

Remuneration paid to executives and earned while located in Australia during the 2009-10 financial year has been included. For this purpose, Executive Remuneration includes: salary, allowances in the nature of salary, performance bonuses, fringe benefits tax, vehicle costs, parking costs, leave accruals and employer's superannuation contributions.

Notes

- 1. In 2009-10, the maximum performance bonus payable for senior executives was 2% of base salary (2009: 12%)
- 2. "Other" includes motor vehicle allowances and other allowances.
- 3. To comply with the 2009-10 FMOs, adjustments were made to prior year figures for comparability.

FINANCIAL STATEMENTS

Note 14: Senior Executive Remuneration (continued)

Note 14B: Salary Packages for Senior Executives

Average annualised remuneration packages for substantive Senior Executives

		As	As at 30 June 2010		As	As at 30 June 2009	
			Base salary	Total		Base salary	Total
		(i.	(including annual	remuneration		(including	(including remuneration
		No. SES	leave)	package ¹	No. SES	annual leave)	package1
Total remuneration:							
\$160,000 to \$174,999		w	137,115	167,200	1	141,097	169,059
\$175,000 to \$189,999		7	144,153	179,542	14	153,284	180,376
\$190,000 to \$204,999		19	151,858	196,518	13	147,225	196,422
\$205,000 to \$219,999		21	149,894	210,451	16	145,409	211,692
\$220,000 to \$234,999		w	154,512	226,031	12	158,700	225,730
\$235,000 to \$249,999		9	174,799	241,584	5	170,510	241,880
\$250,000 to \$264,999		6	184,524	251,602	6	173,688	258,446
\$265,000 to \$279,999		71	190,817	281,186	4	183,638	268,052
\$280,000 to \$294,999		7	190,817	290,725	4	206,838	287,080
\$295,000 to \$309,999		7	209,107	292,220	•	•	•
\$310,000 to \$324,999		7	226,025	318,101	4	215,884	319,834
\$340,000 to \$354,999		1	226,173	341,717	•	•	•
\$445,000 to \$459,999			•		1	365,670	457,080
\$460,000 to \$474,999		1	376,640	470,790	•	•	•
	Total	82			83		

Notes

1. Non-Salary elements available to Senior Executives include:

- (a) Motor vehicle allowance
 - (b) Superannuation
- 2. Note 14B excludes movements in long service leave and performance bonuses.

The primary differences between Note 14A and Note 14B is as follows:

- (a) Note 14A includes all qualifying staff (including acting arrangements and part year service) and Note 14B only includes substantive SES remuneration packages as at 30 June 2010.
- (b) Note 14A is based on all entitlements paid and accrued through the year. Note 14B is based on annualised average data, excluding annual leave, long service leave and performance payments due to the uncertainty of access to the benefits.

Note 15: Remuneration of Auditors

2010 2009

Financial statement audit services were provided free of charge to the Department.

The fair value of the services provided was:

400,000 465,000 **400,000** 465,000

No other services were provided by the Auditor-General.

2010 2000 \$'0000 \$'0000 \$'0000 \$'0000 \$'0000 \$'0000 \$'0000 \$'0000 \$'0000 \$'0000 \$'0000 \$'0000 \$'0000 \$'00000 \$'00000 \$'00000 \$'00000 \$'00000 \$'000000 \$'00000 \$'00000 \$'00000 \$'00000 \$'00000 \$'00000 \$'000000 \$'000000 \$'000000 \$'000000 \$'000000 \$'000000 \$'000000 \$'0000000 \$'0000000 \$'0000000 \$'00000000 \$'00000000 \$'0000000000	Note 16: Financial Instruments		
Simple S			
Note 16A: Categories of Financial Instruments Financial Assets 48,555 40,785 Cash 48,555 40,785 Loans and receivables: 14,669 27,94* Other receivables 15,390 17,223 Carrying amount of financial assets 78,614 85,95* Financial Liabilities - 643 At amortised cost: - 644 Finance lease liabilities - 645 Trade creditors 83,120 85,97* Carrying amount of financial liabilities 83,120 86,62 Note 16B: Net Income and Expense from Financial Assets Loans and receivables Exchange gains/(loss) 60 330 Impairment 99 29 Net gain/(loss) loans and receivables 159 62		2010	2009
Cash		\$'000	\$'000
Cash 48,555 40,78. Loans and receivables: Receivables for goods and services (gross) 14,669 27,94° Other receivables 15,390 17,223° Carrying amount of financial assets 78,614 85,95° Financial Liabilities At amortised cost: Finance lease liabilities Finance lease liabilities - 648 Trade creditors 83,120 85,97° Carrying amount of financial liabilities 83,120 86,62 Note 16B: Net Income and Expense from Financial Assets Loans and receivables Exchange gains/(loss) 60 336 Impairment 99 293 Net gain/(loss) loans and receivables 159 629	Note 16A: Categories of Financial Instruments		
Loans and receivables: Receivables for goods and services (gross) 14,669 27,94* Other receivables 15,390 17,223* Carrying amount of financial assets 78,614 85,95* Financial Liabilities - 64* At amortised cost: - 64* Finance lease liabilities - 64* Trade creditors 83,120 85,97* Carrying amount of financial liabilities 83,120 86,62 Note 16B: Net Income and Expense from Financial Assets Loans and receivables Exchange gains/(loss) 60 336 Impairment 99 29* Net gain/(loss) loans and receivables 159 62*	Financial Assets		
Receivables for goods and services (gross)	Cash	48,555	40,782
Other receivables 15,390 17,223 Carrying amount of financial assets 78,614 85,95 Financial Liabilities 4 4 At amortised cost: 5 643 Finance lease liabilities - 643 Trade creditors 83,120 85,973 Carrying amount of financial liabilities 83,120 86,62 Note 16B: Net Income and Expense from Financial Assets 83,120 86,62 Loans and receivables 60 330 Impairment 99 293 Net gain/(loss) loans and receivables 159 629	Loans and receivables:		
Carrying amount of financial assets 78,614 85,95 Financial Liabilities At amortised cost: Finance lease liabilities - 644 Trade creditors 83,120 85,973 Carrying amount of financial liabilities 83,120 86,62 Note 16B: Net Income and Expense from Financial Assets Loans and receivables Exchange gains/(loss) 60 336 Impairment 99 295 Net gain/(loss) loans and receivables 159 625	Receivables for goods and services (gross)	14,669	27,947
Financial Liabilities At amortised cost: Finance lease liabilities Trade creditors Carrying amount of financial liabilities Note 16B: Net Income and Expense from Financial Assets Loans and receivables Exchange gains/(loss) Impairment 99 292 Net gain/(loss) loans and receivables 159	Other receivables	15,390	17,228
Note 16B: Net Income and Expense from Financial Assets 83,120 85,97 Loans and receivables Exchange gains/(loss) 60 336 Impairment 99 295 Net gain/(loss) loans and receivables 159 625	Carrying amount of financial assets	78,614	85,957
Finance lease liabilities	Financial Liabilities		
Trade creditors 83,120 85,97	At amortised cost:		
Note 16B: Net Income and Expense from Financial Assets Loans and receivables Exchange gains/(loss) Impairment 99 292 Net gain/(loss) loans and receivables 159 86,62	Finance lease liabilities	-	648
Note 16B: Net Income and Expense from Financial Assets Loans and receivables Exchange gains/(loss) 60 336 Impairment 99 293 Net gain/(loss) loans and receivables 159 629	Trade creditors	83,120	85,973
Loans and receivables 60 333 Exchange gains/(loss) 60 336 Impairment 99 293 Net gain/(loss) loans and receivables 159 629	Carrying amount of financial liabilities	83,120	86,621
Loans and receivables 60 333 Exchange gains/(loss) 60 336 Impairment 99 293 Net gain/(loss) loans and receivables 159 629	Note 16D. Not Income and Evnence from Einensial Access		
Exchange gains/(loss) 60 33d Impairment 99 293 Net gain/(loss) loans and receivables 159 629			
Impairment 99 295 Net gain/(loss) loans and receivables 159 625		60	336
Net gain/(loss) loans and receivables 159 629			
	•		
Note 16C: Net Income and Expense from Financial Liabilities	Net gain/(loss) loans and receivables	159	029
Note 16U: Net Income and Expense from Financial Liabilities	N. 160 N. I.		
TO 1 10 10 10 10 10 10 10 10 10 10 10 10 1	_		
Financial liabilities - at amortised cost			
Interest expense 4	*	4	4
Net gain/(loss) financial liabilities - at amortised cost 4	Net gam/(loss) financial liabilities - at amortised cost	4	4

The total interest expense from financial liabilities not at fair value through profit or loss is \$465,000 (\$700,000 for 2009).

Note 16D: Fair Value of Financial Instruments

As the Department only holds basic financial instruments (cash, receivables and payables), the carrying amounts are a reasonable approximation of fair value.

Note 16: Financial Instruments(continued)

Note 16E: Credit Risk

The Department is exposed to minimal credit risk as loans and receivables comprise of trade and other receivables. The maximum exposure to credit risk is the risk that arises from potential default of a debtor. This amount is equal to the total amount of these outstanding receivables of \$30,600,000 (2009: \$45,045,000).

The Department has assessed the risk of the default on payment and has allocated \$389,000 (2009: \$502,000) to an allowance for doubtful debts account.

The Department manages its credit risk by undertaking background and credit checks prior to allowing a debtor relationship. In addition, the Department has policies and procedures that guide employees debt recovery.

The Department has no collateral to mitigate against credit risk.

Ageing of financial assets for 2010

	Not past due nor impaired	0 to 30 days \$'000	31 to 60 days \$'000	61 to 90 days \$'000	90+ days \$'000	Total \$'000
Not impaired						
Cash	48,555	-	-	-	-	48,555
Receivables for goods and services	9,004	1,980	101	1,136	2,448	14,669
Other receivables	15,066	82	1	194	48	15,391
Impaired						
Receivables for goods and services	-	-	-	-	(389)	(389)
Total	72,625	2,062	102	1,330	2,107	78,226

	c c	,		c	2000
Ageing	OI II	inancia	Lassets	tor	7009

	Not past due nor impaired	0 to 30 days \$'000	31 to 60 days \$'000	61 to 90 days \$'000	90+ days \$'000	Total \$'000
Not impaired						
Cash	40,782	-	-	-	-	40,782
Receivables for goods and services	21,234	975	1,374	276	3,586	27,445
Other receivables	17,159	62	3	-	4	17,228
Impaired						
Receivables for goods and services	-	-	-	-	502	502
Total	79,175	1,037	1,377	276	4,092	85,957

The following list of assets have been individually assessed as impaired:

Note 16F: Liquidity Risk

The Department's financial liabilities are trade creditors. It is highly unlikely that the Department will encounter difficulty in meeting its obligations associated with these liabilities given that it is a Commonwealth entity and has funding mechanisms available to ensure default does not occur. In addition, the Department has internal policies and procedures in place to ensure there are sufficient resources to make payments and has no history of default. The following

Department has internal policies and procedures in place to ensure there are sufficient resources to make payments and has no history of default. The following table illustrates the maturities for financial liabilities:

Maturities for non-derivative financial liabilities 2010

On	within I	1 to 2	2 to 5	> 5	
demand	year	years	years	years	Total
\$'000	\$'000	\$'000	\$'000	\$'000	\$'000
-	83,120	-	-	-	83,120
-	83,120	-	-	-	83,120
On	within 1	1 to 2	2 to 5	> 5	
demand	year	years	years	years	Total
\$'000	\$'000	\$'000	\$'000	\$'000	\$'000
-	648	-	-	-	648
-	85,973	-	-	-	85,973
-	86,621	-	-	-	86,621
	demand \$'000 - - - On demand \$'000	demand year \$'000 \$'000 - 83,120 - 83,120 On within 1 demand year \$'000 \$'000 - 648 - 85,973	demand \$'000 year \$'000 years \$'000 - 83,120 - - 83,120 - On within 1 1 to 2 demand year years \$'000 \$'000 - 648 - - 85,973 -	demand year years years \$'000 \$'000 \$'000 \$'000 - 83,120 - - - - 83,120 - - - On within 1 1 to 2 2 to 5 2 to 5 demand year years years years \$'000 \$'000 \$'000 \$'000 - 648 - - - - 85,973 - - -	demand year years years years \$'000 \$'000 \$'000 \$'000 - 83,120 - - - - 83,120 - - - On within 1 1 to 2 2 to 5 > 5 demand year years years years \$'000 \$'000 \$'000 \$'000 - 648 - - - - 85,973 - - - -

The Department has no derivative financial liabilities in both the current and prior year.

Note 16: Financial Instruments(continued)

Note 16G: Market Risk

Currency risk

exchange rates. The Department is exposed to foreign currency exchange risk primarily through undertaking certain transactions denominated in a wide range Foreign currency risk refers to the risk that the fair value of future cash flows of a financial instrument will fluctuate due to changes in foreign currency of foreign currencies through its operations overseas.

The following table illustrates the effect on the Department's operating result (profit or loss) and equity as at 30 June 2010 from a 14% increase or decrease against the AUD in the currencies in which financial instruments were held by the Department, with all other variables held constant.

			+Favourable	ırable	-Unfavourable	rable
Financial Instrument held in foreign currency	Change in		Profit or			
	variable	AUD	loss	Equity	Profit or loss Equity	Equity
		equivalent	2010	2010		2010
		\$.000	\$.000	\$.000	\$.000	\$.000
Cash	14%	20,034	(2,460)	(2,460)	3,261	3,261
Receivables for goods and services (net)	14%	905	(111)	(111)	147	147
Other receivables	14%	43,530	(5,346)	(5,346)	7,086	7,086
Trade creditors	14%	5,174	(635)	(635)	842	842
Total		69,643	(8,552)	(8,552)	11,336	11,336

in e Al equir \$'(+Favourable	ırable	-Unfavourable	able
variable AUD lo equivalent \$\text{\$\circ}\$ (000 \$\text{\$\circ}\$ (net) \$\text{\$\circ}\$ (net) \$\text{\$\circ}\$ (12% \$\text{\$\circ}\$ 1.159	Financial Instrument held in foreign currency	Change in		Profit or			
equivalent \$\) \$\) \$\) \$\) \$\) \$\) \$\) \$\) \$\) \$\)		variable	AUD	loss	Equity	Profit or loss	Equity
\$'000 12% 25.521 (1.159 1.159			equivalent	2009	2009	2009	2009
12% 25,521 12% 25,521 1.159 12% 1.159			\$,000	\$,000	\$,000	\$,000	\$,000
12% 1,159		12%	25,521		(2,737)	3,483	3,483
	ivables for goods and services (net)	12%	1,159		(124)	158	158
Other receivables 10,836 (1,161	r receivables	12%	10,836		(1,161)	1,478	1,478
	e creditors	12%	(6,769)		725	(923)	(923)
Total 30,747 (3,297			30,747	(3,297)	(3,297)	4,196	4,196

Interest rate and Other price risk

The Department holds basic financial instruments that do not expose it to Interest rate risk' or 'Other price risk'.

Notes	to	the	Sched	lule	of .	Adr	nınıst	tered	Items	,

	2010	2
	\$'000	\$
REVENUE		
Non-Taxation Revenue		
Note 17A: Sale of Goods and Rendering of Services		
Rendering of services – related entities - passport fees	83	
Rendering of services – external parties - passport fees	324,248	283,
Rendering of services – consular services	6,626	6,
Nuclear safeguard charges	528	
Total sale of goods and rendering services	331,485	290,
Note 17B: Interest		
National Interest Account (NIA)	5,946	7,
Other	91	
Total interest	6,037	7,
Note 17C: Dividends		
Australian Government Entities - Export Finance and Insurance		
Corporation (EFIC)	16,802	9,
Total dividends	16,802	9,
Note 17D: Other Revenue		
NIA - repayment of interest subsidy and recoveries	2,787	3,
NIA - premiums	6,755	2,
Payments by foreign governments - fuel excise	-	2,
Defined Benefit Pension Schemes - contributions	3,158	3,
Industry contributions/Sponsorship	5,946	
Refund of prior year expenses	6,433	13,
Other	26	
Total other revenue	25,105	27,
GAINS		
Note 17E: Foreign Exchange		
Non-speculative - NIA	1,160	
Non-speculative - other	2,611	

	2010	2
EVDENGEG	\$'000	\$'
EXPENSES		
Note 18A: Employee Benefits		
Wages and salaries	1,119	;
Superannuation:		
Defined contribution plans	4	
Defined benefit plans	154	
Leave and other entitlements	141	
North American Pension Scheme - transfers and payments	4,649	4,
Other	526	4
Total employee benefits expense	6,593	6,
Note 18B: Suppliers		
Goods and services		
Professional Services	33,145	40,
Australia Network	19,251	18,
Other Suppliers	2,007	2,
Total goods and services	54,403	61,
Goods and services are made up of:		
Rendering of services – related entities	19,251	18,
Rendering of services – external parties	35,152	42,
Total goods and services	54,403	61,
Other supplier expenses		
Operating lease rentals - external parties:		
Minimum lease payments	192	:
Total other supplier expenses	192	
Total suppliers expenses	54,595	61,

	2010	20
	\$'000	\$'(
Note 18C: Grants and Contributions	\$ 000	φ(
Private sector:		
Non-profit organisations - external	4,778	4,7
Overseas	259,902	290,1
Other	12	2,0,1
Total grants and contributions	264,692	294,9
1 out grand and contribution	204,052	271,7
The nature of grants and contributions are as follows:		
International organisations	97,391	136,6
UN peacekeeping	162,511	153,4
Non-profit institutions	4,778	4,7
Other	12	
Total grants and contributions	264,692	294,9
Impairment on financial instruments - NIA loans ¹ Impairment on financial instruments - receivables ²	9,652 228	3
Total write-down and impairment of assets	9,880	3
¹ for further disclosure on the impairment of financial instruments s		
² for further disclosure on the impairment of receivables see note 19		
Note 18E: Foreign Exchange Losses		
Non-speculative - NIA		2,9
Non-speculative - other		5,2
Total foreign exchange losses	-	8,1
Note 18F: Other Expenses		
NIA - Interest	7,006	6,9
TVII - Interest	2,521	2,7
EFIC - administration costs		
- 1	341 735	9

Note 19: Assets Administered on Behalf of Government		
	2010	2009
FINANCIAL ASSETS	\$'000	\$'000
FINANCIAL ASSETS		
Note 19A: Cash and Cash Equivalents		
Cash on hand or on deposit	6,376	233
Cash at the OPA	5,000	5,000
Total cash and cash equivalents	11,376	5,233
Note 19B: Receivables		
Goods and services:		
Goods and services receivable - external parties*	828	817
Total receivables for goods and services	828	817
Other receivables: Related entities	1 110	2.002
GST receivable from ATO	1,119	3,993
Advances and loans:	-	207
Other Loans - Consular Traveller Emergency Loans	1,263	1,169
National Interest receivable**	1,205	9,652
Passport Fees and VAT	2,166	1,338
Total other receivables	4,548	16,359
Total receivables (gross)	5,376	17,176
,		<u> </u>
Less: impairment allowance account:		
Advances and loans - Consular Traveller	(564)	(376)
Total impairment allowance account	(564)	(376)
Total receivables (net)	4,812	16,800
D : 11 (16.1 1)		
Receivables are expected to be recovered in:	4.655	6.052
No more than 12 months More than 12 Months	4,657	6,853
Total Trade and other receivales (net)	155 4,812	9,947
Total Trade and other receivales (net)	4,812	10,600
Receivables were aged as follows:		
Not overdue	4,099	6,250
Overdue by:	,	, , , ,
0 to 30 days	316	555
31 to 60 days	16	1
61 to 90 days	61	3
More than 90 days	884	10,367
Total receivables (gross)	5,376	17,176
The impairment allowance account is aged as follows:		(67)
Not overdue Overdue by:	•	(67)
Overdue by: 0 to 30 days	(1)	
31 to 60 days	(1) (2)	-
61 to 90 days	(2)	_
More than 90 days	(561)	(309)
Total impairment allowance account	(564)	(376)
<u> </u>	(304)	(370)

^{*}Goods and services receivables are with entities external to the Australian Government. Credit terms were net 30 days (2009: 30 days).

^{**}The 2008-09 National Interest receivable represents an amount receivable from a sovereign counter party. In 2009-10 this amount was provided for with the collection being managed through EFIC.

Note 19: Assets Administered on Behalf of Government(continued)		
Deconciliation of the Impairment Allewance Accounts		
Reconciliation of the Impairment Allowance Account: Movements in relation to 2010		
	Consular	
	loans	Total
	\$'000	\$'000
Opening balance	(376)	(376)
Amounts impaired	(189)	(189)
Amounts recovered and reversed	•	-
Increase/decrease due to foreign exchange variation of the		
underlying financial asset		-
Closing balance	(565)	(565)
Movements in relation to 2009		
	Consular	
	loans	Total
	\$'000	\$'000
Opening balance	(135)	(135)
Amounts impaired	(241)	(241)
Amounts recovered and reversed	-	-
Increase/decrease due to foreign exchange variation of the		
underlying financial asset	-	-
Closing balance	(376)	(376)
Note 19C: Other Investments		
Australian Government company - EFIC	407,606	376,700
Total Other Investments	407,606	376,700
Other investments are expected to be recovered in:		
No more than 12 months	•	-
More than 12 Months	407,606	376,700
Total other investments	407,606	376,700
Total Financial Asssets Administered on Behalf of Government	422.504	200 722
	423,794	398,733
NON-FINANCIAL ASSETS		
Note 19D: Prepayments		
Prepayments	1,607	3,649
Total Prepayments	1,607	3,649
Other investments are expected to be recovered in:		
No more than 12 months	1,607	3,649
More than 12 Months	-	-
Total other investments	1,607	3,649
Total non-financial assets administered on behalf of Government	1,607	3,649
Total assets administered on behalf of government	425,401	402,382
Total assets administrated on bendin of government	720,701	402,362

PAYABLES Note 20A: Suppliers 12,540 3 Trade creditors and accruals 19 3 Other 19 12,559 3 Suppliers are expected to be recovered in: No more than 12 months 12,559 3 More than 12 Months 12,559 3	2009 \$'000 3,893 68 3,961
Note 20A: Suppliers Trade creditors and accruals 12,540 3 Other 19 Total suppliers 12,559 3 Suppliers are expected to be recovered in: No more than 12 months 12,559 3 More than 12 Months 12,559	\$'000 3,893 68
PAYABLES Note 20A: Suppliers 12,540 3 Trade creditors and accruals 19 3 Other 19 12,559 3 Suppliers are expected to be recovered in: No more than 12 months 12,559 3 More than 12 Months 12,559 3	3,893 68
Note 20A: Suppliers Trade creditors and accruals 12,540 3 Other 19 Total suppliers 12,559 3 Suppliers are expected to be recovered in: No more than 12 months 12,559 3 More than 12 Months 1 2,559 3	68
Trade creditors and accruals 12,540 Other 19 Total suppliers 12,559 Suppliers are expected to be recovered in: No more than 12 months No more than 12 Months 12,559 3 3 More than 12 Months -	68
Trade creditors and accruals 12,540 3 Other 19 Total suppliers 12,559 3 Suppliers are expected to be recovered in: No more than 12 months 12,559 3 More than 12 Months 12,559 3	68
Other 19 Total suppliers 12,559 Suppliers are expected to be recovered in: No more than 12 months 12,559 More than 12 Months	68
Total suppliers 12,559 3 Suppliers are expected to be recovered in: No more than 12 months 12,559 3 More than 12 Months - - -	
Suppliers are expected to be recovered in: No more than 12 months More than 12 Months 12,559 3	3,961
No more than 12 months 12,559 More than 12 Months -	
No more than 12 months 12,559 More than 12 Months -	
More than 12 Months	
	3,961
Total suppliers 12,559	3,961
All trade creditors are entities that are external to the Australian Government. Settlement is usually made need days. 'Other' relates to amounts owed to DFAT Departmental accounts.	net 30
Note 20B: Other Payables	
	46,679
Unearned income - passports revenue 9,160	9,481
Unearned income - Sponsorship 1,621	1,485
GST Payable to the ATO 278	_
Defined Benefit Pension Schemes - NAPS 34,735 35	35,359
2.,,,,,	35,359 4,107
Defined Benefit Pension Schemes - Other 5,598 4	
Defined Benefit Pension Schemes - Other 5,598 4	4,107
Defined Benefit Pension Schemes - Other 5,598 4	4,107
Defined Benefit Pension Schemes - Other Total other payables Total other payables are expected to be settled in:	4,107
Defined Benefit Pension Schemes - Other Total other payables Total other payables are expected to be settled in: No more than 12 months 19,146	4,107 97,111

^{*} Loans on the NIA are funded from the Commercial Account at fair value. The amount disclosed above reflects the Commonwealth's exposure on business undertaken in the NIA. It reflects the net amount of assets in the form of loans and rescheduled credit insurance debts to overseas governments, commitment fees on loans received by EFIC but not yet paid to the Commonwealth, unamortised portions of the reinsurance payments and bond premiums receivable from exporters and liabilities relating to the reimbursement to EFIC for debt forgiveness on loans, provision for unearned income on loan premiums, accrued expenses including EFIC administration fees and other creditors.

Note 20: Liabilities Administered on Behalf of Government(continued)		
Defined Benefit Pension Schemes	2010	2009
Defined Benefit Fension Schemes	\$'000	\$'000
		,
The amounts recognised in the Balance Sheet are as follows:		
Present value of funded obligations	30,246	25,591
Fair value of plan assets	(24,648)	(21,484)
	5,598	4,107
Present value of unfunded obligations	34,735	35,359
Net liability in balance sheet	40,333	39,466
Movements in the net liability recognised in the Balance Sheet as follows:		
Net liability at the start of the year	39,466	30,011
Exchange differences on foreign plans	(2,604)	5,237
Net expense recognised in the income statement	2,904	2,866
Net actuarial losses (gains)	3,414	4,629
Contributions	(580)	(864)
Transfer of benefit	(2,267)	(2,413)
Net liability at the end of the year	40,333	39,466
The amounts recognised in the Income Statement are as follows:		
Current service cost	928	1,199
Interest on obligation	3,378	3,674
Expected return on plan assets	(1,369)	(2,007)
Losses (gains) on curtailments and settlements	(33)	-
Total included in 'employee benefit expense account'	2,904	2,866
A stud astronom on consta		(0.503)
Actual return on assets	6,534	(8,502)

Note 20: Liabilities Administered on Behalf of Government(continued)		
	2010 \$'000	2009 \$'000
Principal actuarial assumptions at the reporting date (expressed as weighted averages):		
Discount rate at 30 June	5.41%	6.29%
Expected return on assets at 30 June	3.51%	7.56%
Salary growth	3.46%	3.31%
Price inflation	3.12%	3.00%
Pension growth	3.00%	3.00%

The Department administers on behalf of the Australian Government, defined benefit pension schemes for locally engaged staff at posts in London, Dublin and New Delhi, and also the North American Pension Scheme. All schemes, with the exception of the New Delhi Gratuity Fund, have been closed to new employees and provide pensions that are linked to final salaries. Figures disclosed are based on formal actuarial reviews that are generally conducted triennially and reviewed and updated by the actuary on an annual basis. Actuarial gains are applied directly to retained surplus as directed by Section 17.4 Finance Minister's Or ders 2009-10. The London, Dublin and New Delhi schemes are all funded schemes, the North American Pension Scheme is unfunded. Contributions for the North American Scheme are made to the Department of Finance and Deregulation, which will provide funding for the scheme. The Dublin scheme was wound-up on 30 June 2010.

Note 21: Administered Reconciliation Table		
	2010	2009
	\$'000	\$'000
Opening administered assets less administered liabilities as at 1 July	301,310	260,674
Adjustment for change in accounting policies	-	(4,629)
Adjusted opening administered assets less administered liabilities	301,310	256,045
Plus: Administered income	379,429	335,337
Less: Administered expenses (non CAC)	(349,777)	(374,621)
Administered transfers to/from Australian Government:		
Appropriation transfers from OPA:		
Annual appropriations for administered expenses (non CAC)	311,717	352,666
Special appropriations (unlimited) (non CAC)	767	584
Transfers to OPA	(359,581)	(306,029)
Currency translation gain/loss	3,771	(8,172)
Movement in carrying amount of investment	30,906	45,500
Closing administered assets less administered liabilities as at 30 June	318,542	301,310

Note 22: Administered Contingent Assets and Liabilities

There are no Administered Contingent Assets or Liabilities in 2009-10 (2008-09: Nil).

Quantifiable Contingencies

Quantifiable Administered Contingencies that are not remote are disclosed in the Schedule of Administered Items as Quantifiable Administered Contingencies.

Unquantifiable Contingencies

There are no unquantifiable administered contingencies.

Significant Remote Contingencies

Under section 62 of the Export Finance and Insurance Corporation Act 1991, the Australian Government guarantees the due payment by the Export Finance and Insurance Corporation of money that is, or may at any time become, payable by the Export Finance and Insurance Corporation to any person other than the Australian Government. Details of remote contingencies are shown in the following table:

	2010	2009
	\$'000	\$'000
Contracts of insurance and guarantees	489,700	720,300
Statement of financial position liabilities	1,345,100	1,154,700
NIA contracts of insurance,		
guarantees and statement of position		
liabilities	801,300	979,200
	2,636,100	2.854.200

Note 23: Administered Investments

The Australian Government owns 100 percent of the Export Finance and Insurance Corporation (EFIC). EFIC's principal activity is the provision of competitive finance and insurance services to Australian exporters and Australian companies investing in new projects overseas.

	2010	
	\$'000	
Note 24A: Categories of Financial Instruments		
Financial Assets		
Held-to-maturity:		
Cash	11,376	
Total	11,376	
Loans and receivables:		
Goods and services receivables	1,947	
Consular - Traveller Emergency loans	699	
National Interest receivable	.	
Other - passport fees and VAT	2,166	
Total	4,812	1
Available for sale:		
Investment - Export Finance and Insurance Corporation	407,606	37
Total	407,606	37
Comming amount of financial access	423,794	39
Carrying amount of financial assets	423,794	
Financial Liabilities		
At amortised cost:		
Suppliers	12,559	
National Interest Account (EFIC)	42,908	2
Total	55,467	5
Carrying amount of financial liabilities	55,467	
Carrying amount of imancial naturates	35,407	
Note 24B: Net Income and Expense from Financial Assets		
Held-to-maturity		
Interest revenue	91	
Net gain/(loss) held-to-maturity	91	
Consular - Traveller Emergency loans		
Impairment decrease/(increase)	(189)	
Write off	(39)	
Net gain/(loss) Consular - Traveller Emergency loans	(228)	
N. dest March Land all a	(127)	
Net gain/(loss) loans and receivables	(137)	
Available for sale		
Investment - Export Finance and Investment Corporation		
Dividend revenue	16,802	
Revaluation gain/loss recognised in equity	30,906	2
Net gain/(loss) available for sale	47,708	
Net gain/(loss) from financial assets	47,571	5

Note 24C: Net Income and Expense from Financial Liabilities	2010	2009	
Financial liabilities - at amortised cost	\$'000	\$'000	
National Interest Account (EFIC)			
Interest revenue	5,946	8,803	
Other Revenue	9,542	190	
Exchange gains/(loss)	1,160	(2,937)	
Impairment decrease/(increase)	(9,652)	-	
Interest Expense	(7,006)	(6,949)	
Other Expense	(2,862)	(743)	
Net gain/(loss) - National Interest Account EFIC	(2,872)	(1,636)	
Net gain/(loss) financial liabilities - at amortised cost	(2,872)	(1,636)	
Net gain/(loss) from financial liabilities	(2,872)	(1,636)	

Note 24D: Fair Value of Financial Instruments

	Carrying	Fair	Carrying	Fair
	amount	value	amount	value
	2010	2010	2009	2009
	\$'000	\$'000	\$'000	\$'000
Financial Assets				
Cash	11,376	11,376	5,233	5,233
Receivables for goods and services (net)	2,646	2,646	5,810	5,810
Accrued revenue	2,166	2,166	1,338	1,338
National Interest receivable			9,652	9,652
Investments	407,606	407,606	376,700	376,700
Total	423,794	423,794	398,733	398,733
Financial Liabilities				
Trade creditors	12,559	12,559	3,961	3,961
Other payables	42,908	42,908	46,679	46,679
Total	55,467	55,467	50,640	50,640

Valuation Method used for determining the Fair Value of Financial Instruments

The following table identifies for those assets and liabilities (those at fair value through profit and loss or available for sale) carried at fair value (above) whether fair value was obtained by reference to market prices or by a valuation technique that employs observable market transactions, or one that uses non-observable market inputs to determine a fair value.

	Market Values	Market Inputs	Non-market Inputs	Total
	\$'000	\$'000	\$'000	\$'000
Financial Assets at Fair Values				
EFIC - valuation by net assets		-	407,606	407,606
Financial Assets at Fair Values		-	407,606	407,606

As the Department only administers basic financial instruments (outlined above), the carrying amounts are a reasonable approximation of fair value.

Reconciliation of level 3 fair value hierarchy	Investment	Investment
	2,010	2,009
	\$'000	\$'000
Financial assets at fair value		
Opening balance	376,700	331,200
Total gains or losses recognised in other comprehensive income ¹	30,906	45,500
Closing balance	407,606	376,700

¹ These gains and losses are presented in the reconciliation of administered items.

Note 24: Administered Financial Instruments (continued)

Note 24E: Credit Risk

Recognised in the DFAT Administered Accounts

Maximum exposure

The Department's Senior Executive has endorsed policies and procedures for debt management (including the provision of credit terms) to reduce the incidence of credit risk. The majority of services provided by the Department on behalf of the Australian Government are delivered to another government entity and therefore represent minimal credit risk. Collateral is not required on any loan.

The Department's maximum exposure to credit risk at reporting date in relation to each class of recognised administered financial asset is the carrying amount of those assets as indicated in the Schedule of Administered Items, unless otherwise detailed in the table below:

The following table illustrates Administered gross exposure to credit risk, excluding

any collateral or credit enhancements.

	2010	2009
	\$'000	\$'000
Financial assets		
as per balance sheet	423,794	389,081
Total	423,794	389,081

Credit Quality

The Department's Administered Consular Loans receivable includes debtors with a carrying amount of approximately \$0.378 million (2009: \$0.465 million) which are past due at the reporting date and for which the Department has not provided. Based on past experience, the Department believes that the amounts are still considered receivable. The Department does not hold any collateral over these balances. However it requires settlement of the outstanding debt before the debtor's passport is renewed.

Ageing of financial assets that were past due but not impaired for 2010

	not past due	0 to 30	31 to 60	61 to 90	90+	
	nor impaired	days	days	days	days	Total
	\$'000	\$'000	\$'000	\$'000	\$'000	\$'000
Not Impaired						
Cash and Cash Equivalents	11,376	-	-	-	-	11,376
Goods and Services Receivables, Other and Passport fees	3,800	312	-	-	-	4,113
Consular - Traveller Emergency Loans	321	3	0	51	324	699
Investments - Export Finance and Investment Corporation	407,606	-	-	-	-	407,606
	423,103	315	0	51	324	423,794
Impaired						
Consular - Traveller Emergency Loans*	<u>.</u>	1	2	0	561	564
	-	1	2	0	561	564
Total	423,103	316	2	51	885	424,358

^{*} DFAT impaired some traveller emergency loans immediately on issuance as the loan recipient, while requiring consular assistance and legally able to enter into a loan contract, was assessed as not likely to be in a position to repay the loan based on observable evidence and factors.

Ageing of financial assets that were past due but not impaired for 2009

rigeing of financial assets that were past due out not impaired for 2009						
·	not past due nor	0 to 30	31 to 60	61 to 90	90+	
	impaired	days	days	days	days	Total
	\$'000	\$'000	\$'000	\$'000	\$'000	\$'000
Not Impaired						
Cash and Cash Equivalents	5,233	-	-	-	-	5,233
Goods and Services Receivables, Other and Passport fees and VAT	5,860	495	-	-	-	6,355
National Interest receivable	-	-	-	-	9,652	9,652
Consular - Traveller Emergency Loans	328	60	1	3	401	793
Investments - Export Finance and Investment Corporation	376,700	-	-	-	-	376,700
	388,121	555	1	3	10,053	398,733
Impaired						
Consular - Traveller Emergency Loans*	-	68	-	-	308	376
	-	68	-	=	308	376
Total	388 121	623	1	3	10.361	399 109

Note 24: Administered Financial Instru

Note 24F: Liquidity Risk

The Department receives an annual Administered Appropriation to fund payments due on the financial liabilities listed and therefore does not carry any liquidity risk. The following tables illustrates the maturities for financial liabilities.

Maturities for non-derivative financial liabilities 2010						
	On	within 1	1 to 2	2 to 5	> 5	
	demand	year	years	years	years	Total
	\$.000	\$.000	\$.000	\$.000	\$.000	\$.000
Trade creditors		12,559				12,559
National Interest Account - EFIC		7,793	9,545	10,125	15,445	42,909
Total Financial Liabilities - Ageing Analysis		20,352	9,545	10,125	15,445	55,468
Maturities for non-derivative financial liabilities 2009						
	On	within 1	1 to 2	2 to 5	> 5	
	demand	year	years	years	years	Total
	\$.000	\$,000	\$,000	\$.000	\$.000	\$,000
Trade creditors		3,961				3,961
National Interest Account - EFIC^		8,038	7,931	11,397	19,313	46,679

Ageing of the National Interest Account - EFIC liability has been restated in the 2008-09 comparatives due to changes in the disclosure of the NIA.

19,313 19,313

11,397

Note 24G: Market Risk

Total Financial Liabilities - Ageing Analysis

The following table illustrates the effect on the Department's Administered net income less expenses and equity as at 30 June 2010 from a 14% (2008-09: 12%) increase or decrease against the AUD in the currencies in which financial instruments were administered by the Department, with all other variables held constant.

	2010	2010	2009	2009
	OSD \$.000	OSD \$.000	OSD \$000	000.\$ QSO
National Interest Account - EFIC	(7,064)	(6,105)	(8,977)	(7,297)
Accrued Expenses - EFIC	(6,178)	(5,339)	(695'9)	(5,339)
NIA Receivable - Indonesia Late Interest	234	203	263	214
Supplier Payable - IOPKO Payable Accrual	(5,061)	(4,374)	0	0
Total Exposure USD		(15,616)		(12,423)
	2010	2010	2009	2009
	EUR \$'000	EUR \$'000	EUR \$000	EUR \$'000
Supplier Payable - IOPKO Payable Accrual	(63)	(99)	247	(142)
NIA Receivable - Indonesia Late Interest	256	180	336	192
Total Exposure EUR		114		20

			Effect on	t on	Effect on	t on
		Change in	Profit and		Profit and	
		risk	loss	Equity	loss	Equity
		variable	2010	2010	2009	2009
	Risk variable	%	\$,000	\$.000	\$,000	\$.000
Currency Risk - All Currencies	+14% (2008	+14% (2008-09: +12%)	2,199	2,199	1,628	1,628
Currency Risk - All Currencies	-14% (2008-09: -12%	8-09: -12%)	(2,915)	(2,915)	(2,072)	(2,072)

All other items are denominated in AUD and are not subject to market risk due to exchange rate fluctuations.

Table A1: Acquittal of Authority to Draw Cash from the Consolidated Revenue Fund for Ordinary Annual Services Appropriations

		A	Administered expenses	:benses						
Particulars	Outcome	ē 1	Outcome 2	ne 2	O	Outcome 3	Departmental outputs	al outputs	Total	
	2010	2009	2010	2009	2010	2009	2010	2009	2010	2009
	•	*	A	•	•	99	A	×	6	×>
Balance brought forward from previous period (Appropriation Acts)	19,363,626	12,881,660	99,210	116,526	359,396	105,298	271,241,102	234,915,755	291,063,334	248,019,239
Adjustment to appropriations (prior years) 2	(401,835)	(10,720,343)	-	-	(60,461)	(66,746)	803,000		340,704	(10,787,089)
Adjusted balance carried forward from previous period	18,961,791	2,161,317	99,210	116,526	298,935	38,552	272,044,102	234,915,755	291,404,038	237,232,150
Appropriation Act:										
Appropriation Act (No. 1, 3&5) 2009-2010 as passed	399,896,000	305,284,000	750,000	500,000		39,363,956	953,647,000	839,311,000	1,354,293,000	1,184,458,956
Appropriations reduced (Appropriation Act sections 9, 10, 11&12) ³	(16,785,758)		(13,660)				(35,052,940)		(51,852,358)	1
Advance to the Finance Minister (Appropriation Act section 13)	•	1	•	1		24,474,244				24,474,244
Comcover receipts (Appropriation Act No.1 s16)		-	•	-			109,466	164,178	109,466	164,178
FMA Act:										
Repayments to the Commonwealth (FMA Act section 30)	40,372	423,715	36,974	33,294	•	267,150	104,878,979	94,952,748	104,956,325	95,676,907
*Appropriations to take account of recoverable GST (FMA Act section 30A)	4,550,323				•	2,221,899	27,017,628	25,833,763	31,567,951	28,055,662
Relevant agency receipts (FMA Act s 31)							96,227,022	72,216,457	96,227,022	72,216,457
Transfer of agency functions (FMA Act s 32)									•	
Total appropriation available for payments	406,662,728	307,869,032	872,524	649,820	298,935	66,365,801	1,418,871,257	1,267,393,901	1,826,705,444	1,642,278,554
Cash payments made during the year (GST inclusive)	284,768,319	288,505,406	301,712	550,610	293,887	25,740,205	1,012,216,629	996,152,799	1,297,580,547	1,310,949,020
Appropriations credited to special accounts (GST exclusive)	31,000,000		•		•	40,266,200	•	-	31,000,000	40,266,200
Balance of authority to draw cash from the Consolidated Revenue Fund for ordinary annual services appropriations and as represented by:	90,894,409	19,363,626	570,812	99,210	5,048	359,396	406,654,628	271.241,102	498,124,897	291,063,334
Cash at bank and on hand	•		-				46,335,137	39,669,414	46,335,137	39,669,414
*Departmental appropriations receivable							315,219,799	253,723,952	315,219,799	253,723,952
*Undrawn, unlapsed administered appropriations	90,827,127	18,961,791	570,812	99,210	5,048	211,885			91,402,987	19,272,886
*Net GST payable from ATO	67,282	1	•			87,050	3,158,668	2,457,170	3,225,950	2,544,220
Refunds credited from prior years under s 30 but not available under FMO104.55P		401,835	-			60,461				462,296
Amounts related to 2006-07 foreign exchange gain to be lapsed by s 10 determination in next financial year										1
Adinstments under c 101-13 of the Finance Minister's Orders not reflected above	•			ľ	ľ	,	34.115.368	(37 551 146)	34.115.368	(37,541,712
Total as at 30 June	90.894.409	19 363 626	570.812	99 210	5.048	965 655	406.654.628	271 241 102	498.124.897	291 063 334
			Ì							

1. The amounts in this line item are calculated on an accrual basis to the extent that an expense may have been incurred during 2009-10 that includes GST but has not been paid by year end

2. The Finance Minister may determine amounts of administered or departmental appropriations to be lapsed, having regard to expenses incurred.

3. The responsible Minister may request that the Finance Minister reduce appropriation as necessary. The reduction in the appropriation is effected by the Finance Minister's determination and is disallowable by Parliament. In

2009-10, the department had 4 determinations to reduce administered and departmental items:

Appropriation Act (No 3)

Appropriation Act (No 3) - the Finance Minister, through Determination to Reduce Appropriations Upon Request (No. 1 of 2009-2010); determined a reduction in departmental outputs appropriations under Subsection 9(1) of ... 2006-07 was: \$803,000.

- the Finance Minister, through Determination to Reduce Appropriations Upon Request (No. 2 of 2009-2010); determined a reduction in departmental outputs appropriations under Subsection 10(2) of ... 2008-09 was: \$5.116,056.

- the Finance Minister, through 'Determination to Reduce Appropriations Upon Request (No. 11 of 2009-2010)', determined a reduction in departmental outputs appropriations under Subsection 10(2) of Appropriation Act (No. I) 2009-10 was: \$29,133,884.13;

- the Finance Minister, through the 'Determination to Reduce Administered Appropriations (No.1 2009-10); determined a reduction to administered appropriations under Subsection 11(2)(b) of Appropriation Act (No. 5) 2008-2009 and Appropriation Act (No. 5) 2008-2009 to the amount of \$16,785,758.37 in Outcome 1 and \$13,660.00 in Outcome 2.

^{*} These items are recognised on an accrual basis

ote 25: Appropriations(conti

Table A2: Acquittal of Authority to Draw Cash from the Consolidated Revenue Fund for Ordinary Annual Services Appropriations (Reduction in Administered Henry)

		,	Administered expenses	penses				
Particulars								
	Outcome I	me I	Outcome 2	re 2	ő	Outcome 3	Total	74
	2010	2009	2010	2009	2010	2009	2010	2009
	S	\$	ss.	55	\$	\$	\$	↔
Reduction in administered items								
Total administered items appropriated 2009-2010	399,896,000.00	399,896,000.00 305,284,000.00	750,000.00	500,000.00	0.00	0.00 63,838,200.00	400,646,000.00	369,622,200.00
Less administered items required by the agency as per Appropriation Act s111;								
Appropriation Act (No. 1) 2009-2010	315,751,152.00	272,037,589.85	248,495.00	486,340.00	0.00	58,046,244.00	315,999,647.00	330,570,173.85
Appropriation Act (No. 3) 2009-2010	0.00	4,462,360.00	000	00:0	0.00	5,791,956.00	0.00	10,254,316.00
Appropriation Act (No. 5) 2009-2010	0.00	11,998,291.78	0.00	0.00	00.00	00'0	0.00	11,998,291.78
Total administered items required by the agency as represented by:								
Spent	310,600,064.00	287,853,399.63	229,899.00	458,755.00	00.00	63,631,363.00	310,829,963.00	351,943,517.63
Retention	5,151,088.00	644,842.00	18,596.00	27,585.00	0.00	206,837.00	5,169,684.00	879,264.00
Total reduction in administered items - effective 2010-11	84,144,848.00	16,785,758.37	501,505.00	13,660.00	0.00	00'0	84,646,353.00	16,799,418.37

1. Administered items for 2009-10 were reduced to these amounts when these financial statements were tabled in the Parliament as part of DFAT's 2009-10 annual report. This reduction is effective in 2010-11 and the amounts in the Total Reduction row will be reflected in Table A1 in the 2010-11 financial statements in the row 'Appropriations reduced (Appropriation Act sections 10, 11 & 12):

Table B1: Acquittal of Authority to Draw Cash from the Consolidated Revenue Fund for Other than Ordinary Annual Services Appropriations

			******	200														
		Outcome			Outcome 2	c oun					2	Non onoroting						
		Outcome			Omco	7 am					INC	n – operan	ga.				Tofa	-
Particulars	SPPs		NAE		SPPs	NAE		Payments to CAC Act bodies	AC	Equity		Loans	Previou	Previous years' outputs	Admin assets and liabilities	sets and ities		■
	2010	2009	2010 S	2009 20	2010 2009 \$ S	2010	2009 S	2010 S	2009	2010	2009 S	2010 2009 \$ S		2010 2009 \$ S		2010 2009 \$ S	2010	2009
Balance brought forward from previous period Appropriation Acts)	ľ	ľ	ŀ	١.	Ľ	ŀ	ŀ	١.	- 54,013,000	000 61,402,660	2,660	١.		- 11,100,000	0	Ļ	54,013,000	72,502,660
Correction of prior year error in disclosure										- (22,368,000)	(000)			- 22,368,000	00			'
Appropriation Act:																		
Appropriation Act (No. 2, 4&6) 2009-2010 as passed	ľ	,				·	,		- 65,285,000		36,441,000		- 42,127,000	000 10,588,000	000,000,000	- 00	182,412,000	47,029,000
											-				-			
Appropriations reduced (Appropriation Act sections 12, 13&14)			٠															
Advance to the Finance Minister Appropriation Act section 15)											-							
FMA Act:																		
Repayments to the Commonwealth (FMA Act section 30)	•					•				-			-		-	Ļ	•	
*Appropriations to take account of recoverable GST (FMA Act section 30A)		-									-		-			Ĺ	•	
Transfer of agency functions (FMA Act s 32)		-									-		-			Ĺ		
Total appropriations available for payments									- 119,298,000	000 75,475,660	2,660		- 42,127,000	00 44,056,000	000,000,000	. 00	236,425,000	119,531,660
Cash payments made during the year (GST inclusive)	•			-		•	-		- 22,291,000	000 21,462,660	7,660		- 39,557,000	00 44,056,000	01		61,848,000	65,518,660
Appropriations credited to special accounts (GST exclusive)	•			-		•					-		-		-	_	•	
Balance of authority to draw cash from the consolidated revenue fund for other than ordinary annual									000 200 200	84 013 000	000		000 022 0	9	000 000 22	8	000 223 721	64.012.000
services appropriations and as represented by.	'	'		+			'	<u> </u>	- 21,000,1		Ann's	+	0,075,4	00	0,000,67	В	000,175,411	04,010,000
Cash at bank and on hand	ľ						١.	١.		ļ.		١.				ŀ		
*Departmental appropriation receivable									98,550,000	000 61,835,000	000'9		- 2,570,000	00	-		101,120,000	61,835,000
^e Undrawn, unlapsed administered appropriations	•					•				-			-		- 75,000,000	- 00	75,000,000	
*Net GST payable (to)/from ATO		-									-		-			Ĺ		
*Adjustments under s101.13 of the Finance Minister's Orders not reflected above									- (1,543,000)	000) (7,822,000	(0007		-		-		(1,543,000)	(7,822,000)
Total as at 30 June	•	•				•			- 97,007,000		54,013,000		- 2,570,000	00	- 75,000,000	. 00	174,577,000	54,013,000

Table C: Acquittal of Authority to Draw Cash from the Consolidated Revenue Fund - Special Appropriations (Unlimited Amount)

100 to the Character Community and the Character Charact	2010	2009
Export Finance and Historiance Corporation (EFFC) Act 1991	Outcom	le 1
Section 54(10) (Administered)	\$	\$
Cash payments made during the year		
Appropriations credited to Special Accounts		ľ
Repayments to the Commonwealth (net) (FMA Act section 30)		
Total charged to appropriation		
Estimated actual		

As the responsible portfolio agency, the Department has disclosed the above Special Appropriation. Payments by the Commonwealth to EFIC against this special appropriation are made out of the Consolidated Revenue Fund.

Photograph of the state of the	2010	2009
mancial Management and Accountability Act 1997	Outc	Outcome 2
Secuon 20(2) (Administered)	\$	\$
*unpose: for the repayment of passport and consular fees required or permitted by law.		
All transactions under this Act are recognised as Administered items.		
ash payments made during the year	767,096	767,096 583,964
Appropriations credited to Special Accounts		
Repayments to the Commonwealth (net) (FMA Act section 30)		
otal charged to appropriation	767,096	583,964
Saimated actual	650,000	700,000

Note 26: Special Accounts

Account Name	2010	2009
	\$	\$

Australia-China Council Special Account (Administered)

Appropriation: Financial Management and Accountability Act 1997; s20

Establishing Instrument: Financial Management and Accountability (Special Accounts) Determination 2005/28

Purpose:

- (a) to assist in furthering Australia's foreign and trade policy objectives with China;
- (b) to promote broad-based community links and strengthen people to people contacts between Australia and China;
- (c) to assist in advancing cultural awareness and understanding between Australia and China;
- (d) other initiatives that contribute to the development of Australia-China relations;
- $(e) \ activities \ that \ are \ incidental \ to \ a \ purpose \ mentioned \ in \ paragraphs \ (a), \ (b), \ (c) \ and \ (d);$
- (f) to reduce the balance of the Special Account (and, therefore, the available appropriation for that Account) without making a real or notional payment; and
- (g) to repay amounts where an Act or other law requires or permits the repayment of an amount received.

Balance carried forward from previous year	1,387	66,288
Appropriation for the Reporting Period		
Appropriation Act (No. 1)	0	0
Costs recovered from non-government sector		
Goods - provision of goods to external entities	0	0
Services - rendering of services to external entities	0	10,503
Appropriation to take account of recoverable GST (FMA Act s30A)	0	10,702
Realised Investments		
Other receipts		
Goods - provision of goods to related entities	0	0
Services - rendering of services to related entities	0	0
Total increase	0	21,205
Available for payments	1,387	87,493
Payments made to suppliers	(1,387)	(86,106)
Repayments debited from the special account (Transfer of balance to		
Consolidated Revenue to allow closure of Special Account)	0	0
Investments made from the special account (FMA Act s39)		
Total decrease	(1,387)	(86,106)
Balance carried to next year	0	1,387
Represented by:		
Cash on call held in the OPA	0	0
Add: Receivables - Net GST receivable from ATO	0	1,387
Total	0	1,387

Account Name	2010	2009
	\$	\$

Australia-France Endowment Special Account (Administered)

Appropriation: Financial Management and Accountability Act 1997; s20

Establishing Instrument: Financial Management and Accountability (Special Accounts) Determination 2005/30

Purpose:

- (a) to assist in furthering Australia's foreign and trade policy objectives with France;
- (b) to promote broad-based community links and strengthen people to people contacts between Australia and France;
- (c) to assist in advancing cultural awareness and understanding between Australia and France;
- (d) other initiatives that contribute to the development of Australia-France relations;
- (e) activities that are incidental to a purpose mentioned in paragraphs (a), (b), (c) and (d);
- (f) to reduce the balance of the Special Account (and, therefore, the available appropriation for that Account) without making a real or notional payment; and
- (g) to repay amounts where an Act or other law requires or permits the repayment of an amount received.

Balance carried forward from previous year	716	4,651
Appropriation for the Reporting Period		
Appropriation Act (No. 1)	0	0
Costs recovered from non-government sector		
Goods - provision of goods to external entities	0	0
Services - rendering of services to external entities	0	0
Appropriation to take account of recoverable GST (FMA Act s30A)	0	171
Realised investments		
Other receipts		
Goods - provision of goods to related entities	0	0
Services - rendering of services to related entities	0	0
Total increase	0	171
Available for payments	716	4,822
Payments made to suppliers	(716)	(4,106)
Repayments debited from the special account (Transfer of balance to		
Consolidated Revenue to allow closure of Special Account)	0	0
Investments made from the special account (FMA Act s39)		
Total decrease	(716)	(4,106)
Balance carried to next year	0	716
Represented by:		
Cash on call held in the OPA	0	716
Add: Receivables - Net GST receivable from ATO	0	0
Total	0	716

Account Name	2010	2009
	\$	\$

Australia-India Council Special Account (Administered)

Appropriation: Financial Management and Accountability Act 1997; s20

Establishing Instrument: Financial Management and Accountability (Special Accounts) Determination 2005/32

Purpose:

- (a) to assist in furthering Australia's foreign and trade policy objectives with India;
- (b) to promote broad-based community links and strengthen people to people contacts between Australia and India;
- (c) to assist in advancing cultural awareness and understanding between Australia and India;
- (d) other initiatives that contribute to the development of Australia-India relations;
- (e) activities that are incidental to a purpose mentioned in paragraphs (a), (b), (c) and (d);
- (f) to reduce the balance of the Special Account (and, therefore, the available appropriation for that Account) without making a real or notional payment; and
- (g) to repay amounts where an Act or other law requires or permits the repayment of an amount received.

Balance carried forward from previous year	593	87,418
Appropriation for the Reporting Period		
Appropriation Act (No. 1)	0	0
Costs recovered from non-government sector		
Goods - provision of goods to external entities	0	0
Services - rendering of services to external entities	0	0
Appropriation to take account of recoverable GST (FMA Act s30A)	0	3,005
Realised investments		
Other receipts		
Goods - provision of goods to related entities	0	0
Services - rendering of services to related entities	0	0
Total increase	0	3,005
Available for payments	593	90,423
Payments made to suppliers	0	(89,830)
Repayments debited from the special account (Transfer of balance to		
Consolidated Revenue to allow closure of Special Account)	(593)	0
Investments made from the special account (FMA Act s39)		
Total decrease	(593)	(89,830)
Balance carried to next year	(0)	593
Represented by:		
Cash on call held in the OPA	0	593
Add: Receivables - Net GST receivable from ATO	0	0
Total	0	593

Account Name	2010	2009
	\$	\$

Australia-Indonesia Institute Special Account (Administered)

Appropriation: Financial Management and Accountability Act 1997; s20

Establishing Instrument: Financial Management and Accountability (Special Accounts) Determination 2005/34

Purpose:

- (a) to assist in furthering Australia's foreign and trade policy objectives with Indonesia;
- (b) to promote broad -based community links and strengthen people to people contacts between Australia and Indonesia;
- (c) to assist in advancing cultural awareness and understanding between Australia and Indonesia;
- (d) other initiatives that contribute to the development of Australia-Indonesia relations;
- (e) activities that are incidental to a purpose mentioned in paragraphs (a), (b), (c) and (d);
- (f) to reduce the balance of the Special Account (and, therefore, the available appropriation for that Account) without making a real or notional payment; and
- (g) to repay amounts where an Act or other law requires or permits the repayment of an amount received.

Balance carried forward from previous year	3	33,730
Appropriation for the Reporting Period		
Appropriation Act (No. 1)	0	0
Costs recovered from non-government sector		
Goods - provision of goods to external entities	0	0
Services - rendering of services to external entities	0	412,021
Appropriation to take account of recoverable GST (FMA Act s30A)	0	44,612
Realised investments		
Other receipts		
Goods - provision of goods to related entities	0	0
Services - rendering of services to related entities	0	0
Total increase	0	456,633
Available for payments	3	490,363
Payments made to suppliers	0	(490,360)
Repayments debited from the special account (Transfer of balance to Consolidated Revenue to allow closure of Special Account)	(3)	0
Investments made from the special account (FMA Act s 39)		
Total decrease	(3)	(490,360)
Balance carried to next year	0	3
Represented by:		
Cash on call held in the OPA	0	3
Add: Receivables - Net GST receivable from ATO	0	0
Total	0	3

Account Name	2010	2009
	\$	\$

Australia-Korea Foundation Special Account (Administered)

Appropriation: Financial Management and Accountability Act 1997; s20

Establishing Instrument: Financial Management and Accountability (Special Accounts) Determination 2005/36

Purpose:

- (a) to assist in furthering Australia's foreign and trade policy objectives with Korea;
- (b) to promote broad-based community links and strengthen people to people contacts between Australia and Korea;
- (c) to assist in advancing cultural awareness and understanding between Australia and Korea;
- (d) other initiatives that contribute to the development of Australia-Korea relations;
- (e) activities that are incidental to a purpose mentioned in paragraphs (a), (b), (c) and (d);
- (f) to reduce the balance of the Special Account (and, therefore, the available appropriation for that Account) without making a real or notional payment; and
- (g) to repay amounts where an Act or other law requires or permits the repayment of an amount received.

Balance carried forward from previous year	711	111,337
Appropriation for the Reporting Period		
Appropriation Act (No. 1)	0	0
Costs recovered from non-government sector		
Goods - provision of goods to external entities	0	0
Services - rendering of services to external entities	0	0
Appropriation to take account of recoverable GST (FMA Act s30A)	0	13,024
Realised investments		
Other receipts		
Goods - provision of goods to related entities	0	0
Services - rendering of services to related entities	0	0
Total increase	0	13,024
Available for payments	711	124,361
Payments made to suppliers	0	(123,650)
Repayments debited from the special account (Transfer of balance to		
Consolidated Revenue to allow closure of Special Account)	(711)	0
Investments made from the special account (FMA Act s39)		//
Total decrease	(711)	(123,650)
Balance carried to next year	(0)	711
Represented by:		
Cash on call held in the OPA	0	0
Add: Receivables - Net GST receivable from ATO	0	711
Total	0	711

Account Name	2010	2009
	\$	\$

Australia-Japan Foundation Special Account (Administered)

Appropriation: Financial Management and Accountability Act 1997; s20

Establishing Instrument: Financial Management and Accountability (Special Accounts) Determination 2006/32

Purpose:

- (a) assist with furthering Australia's foreign and trade policy objectives with Japan;
- (b) promote broad-base community links and strengthen people-to-people contacts between Australia and Japan;
- (c) assist in advancing cultural awareness and understanding between Australia and Japan;
- (d) support other initiatives that contribute to strengthen Australia-Japan relations;
- (e) promote activities that are incidental to a purpose mentioned in paragraph (a), (b), (c) or (d);
- (f) reduce the balance of the Special Account (and, therefore, the available appropriation for the Special Account) without making a real or notional payment; and
- (g) repay amounts where an Act or other law requires or permits the repayment of an amount received.

Balance carried forward from previous year	64,159	615,439
Appropriation for the Reporting Period	,	· · · · · · · · · · · · · · · · · · ·
Appropriation Act (No. 1)	0	0
Costs recovered from non-government sector		
Goods - provision of goods to external entities	0	0
Services - rendering of services to external entities	0	3,235
Appropriation to take account of recoverable GST (FMA Act s30A)	0	52,155
Realised investments		
Other receipts		
Goods - provision of goods to related entities	0	0
Services - rendering of services to related entities	0	0
Total increase	0	55,389
Available for payments	64,159	670,828
Payments made to suppliers	(64,159)	(606,670)
Repayments debited from the special account (Transfer of balance to Consolidated Revenue to allow closure of Special Account)	0	
Investments made from the special account (FMA Act s39)		
Total decrease	(64,159)	(606,670)
Balance carried to next year	0	64,159
Represented by:		
Cash on call held in the OPA	0	60,033
Add: Receivables - Net GST receivable from ATO	0	4,126
Total	0	64,159

Account Name	2010	2009
	\$	\$

Expositions Special Account (Administered)

Appropriation: Financial Management and Accountability Act 1997; s20

Establishing Instrument: Financial Management and Accountability (Special Accounts) Determination 2007/14

Purpose:

- (a) to acquire, lease, hire, construct, manage, operate, repair, maintain, identify and advise on, and undertake any other activities in relation to Australia's participation at international expositions;
- (b) activities that are incidental to a purpose mentioned in paragraph (a);
- (c) to reduce the balance of the Special Account (and, therefore, the available appropriation for the Special Account) without making a real or notional payment; and
- (d) to repay amounts where an Act or other law requires or permits the repayment of an amount received.

Balance carried forward from previous year	337,194	53,173
Appropriation for the Reporting Period		
Appropriation Act (No. 1)	31,000,000	40,266,200
Costs recovered from non-government sector		
Goods - provision of goods to external entities	0	0
Services - rendering of services to external entities	7,094,783	109,614
Appropriation to take account of recoverable GST (FMA Act s30A)	615,813	1,706,199
Realised investments		
Other receipts		
Goods - provision of goods to related entities	0	0
Services - rendering of services to related entities	0	0
Total increase	38,710,596	42,082,013
Available for payments	39,047,790	42,135,186
Payments made to suppliers	(33,641,074)	(41,797,992)
Repayments debited from the special account (Transfer of balance to		
Consolidated Revenue to allow closure of Special Account)		
Investments made from the special account (FMA Act s39)		
Total decrease	(33,641,074)	(41,797,992)
Balance carried to next year	5,406,716	337,194
Represented by:		
Cash on call held in the OPA	0	217,035
Cash at Bank/On Hand	5,752,099	
Add: Receivables - Net GST receivable from ATO	(345,383)	120,159
Total	5,406,716	337,194

The special account was created on 21 June 2007 in accordance with a determination by the Minister for Finance and Deregulation.

Account Name	2010	2009
	\$	\$

Consular Services Special Account (Administered)

Appropriation: Financial Management and Accountability Act 1997; s20

Establishing Instrument: Financial Management and Accountability (Special Accounts) Determination 2005/38

Purpose:

- (a) providing assistance to Australian citizens and permanent residents overseas:
- (i) in circumstances of urgency; or
- (ii) when commercial money transfer services are unavailable or inappropriate;
- (b) to repay to an original payer amounts credited to the Special Account and residual after any necessary payments have been made under paragraph (a);
- (c) activities that are incidental to a purpose mentioned in paragraphs (a) or (b);
- (d) to reduce the balance of the Special Account (and, therefore, the available appropriation for that Account) without making a real or notional payment; and
- (e) to repay amounts where an Act or other law requires or permits the repayment of an amount received.

Balance carried forward from previous year	54,280	46,254
Costs recovered from non-government sector		
Goods - provision of goods to external entities	0	0
Services - rendering of services to external entities	225,511	233,493
Appropriation to take account of recoverable GST (FMA Act s30A)	0	3
Realised investments		
Other receipts		
Goods - provision of goods to related entities	0	0
Services - rendering of services to related entities	0	C
Total increase	225,511	233,496
Available for payments	279,791	279,750
Payments made to suppliers	(229,183)	(225,470)
Repayments debited from the special account (Transfer of balance to		
Consolidated Revenue to allow closure of Special Account)		
Investments made from the special account		
Total decrease	(229,183)	(225,470)
Balance carried to next year	50,608	54,280
Represented by:		
Cash on call held in the OPA	46,647	54,280
Cash at Bank/On Hand	3,961	0
Add: Receivables - Net GST receivable from ATO	0	C
Total	50,608	54,280

Account Name	2010	2009
	\$	\$

Administered Payment and Receipts for Other Entities Special Account (Administered)

Appropriation: Financial Management and Accountability Act 1997; s20

Establishing Instrument: Financial Management and Accountability (Special Accounts) Determination 2005/26

Purpose:

- (a) to make payments overseas on behalf of entities,
- (b) to make payments to entities for amounts received overseas on their behalf;
- (c) to make payments overseas on projects jointly funded with entities;
- (d) activities that are incidental to a purpose mentioned in paragraphs (a), (b) and (c);
- (e) to reduce the balance of the Special Account (and, and therefore, the available appropriation for that Special Account) without making a real or notional payment; and
- (f) to repay amounts where an Act or other law requires or permits the repayment of an amount received.

Balance carried forward from previous year	4,967,091	4,999,967
Costs recovered from non-government sector		
Goods - provision of goods to external entities	0	0
Services - rendering of services to external entities	177,789,764	191,962,577
Appropriation to take account of recoverable GST (FMA Act s30A)	0	0
Realised investments		
Other receipts		
Goods - provision of goods to related entities	0	0
Services - rendering of services to related entities	0	0
Total increase	177,789,764	191,962,577
Available for payments	182,756,855	196,962,544
Payments made to suppliers	(177,756,855)	(191,995,453)
Repayments debited from the special account (Transfer of balance to		
Consolidated Revenue to allow closure of Special Account)	0	0
Investments made from the special account (FMA Act s39)	0	0
Total decrease	(177,756,855)	(191,995,453)
Balance carried to next year	5,000,000	4,967,091
Represented by:		
Cash on call held in the OPA	5,000,000	4,967,091
Add: Receivables - Net GST receivable from ATO	0	0
Total	5,000,000	4,967,091

Account Name	2010	2009
	\$	\$
Other Trust Monies - Department of Foreign Affairs and Trade (Admin	nistered)	
Appropriation: Financial Management and Accountability Act 1997; s20		
Establishing Instrument: Financial Management and Accountability (Specia	al Accounts) Determinati	on
F2006B11719		
<i>Purpose:</i> for expenditure of monies temporarily held in trust or otherwise t	or the benefit of a person	other than the
Commonwealth.	of the beliefit of a persor	i other than the
Commonwealdi.		
Balance carried forward from previous year	788,084	213,985
Costs recovered from non-government sector		
Goods - provision of goods to external entities	0	0
Services - rendering of services to external entities	212,155	3,183,344
Appropriation to take account of recoverable GST (FMA Act s30A)	0	0
Realised investments		
Other receipts		
Goods - provision of goods to related entities	0	0
Services - rendering of services to related entities	0	0
Total increase	212,155	3,183,344
Available for payments	1,000,239	3,397,329
Payments made to suppliers	(792,069)	(2,609,245)
Repayments debited from the special account (Transfer of balance to		
Consolidated Revenue to allow closure of Special Account)	0	0
Investments made from the special account (FMA Act s39)	0	0
Transfer of account balance to new special account	(208,170)	0
Total decrease	(1,000,239)	(2,609,245)
Balance carried to next year	(0)	788,084
Represented by:		
Cash on call held in the OPA	0	788,080
Cash at Bank/On Hand	0	4
Add: Receivables - Net GST receivable from ATO	0	0
Total	0	788,084

Account Name	2010	2009
	\$	\$
Services for Other Governments and Non-Agency Bodies (Administered)	
Appropriation: Financial Management and Accountability Act 1997; s20	,	
Establishing Instrument: Financial Management and Accountability (Special	l Accounts) Determinatio	on
F2006B11719	,	
Purpose: for the expenditure connected with services performed on behalf of	of other Covernments on	d badias that an
not FMA agencies.	of other Governments an	u boules mai ar
not PMA agencies.		
Balance carried forward from previous year	3,481,124	3,378,885
Costs recovered from non-government sector		
Goods - provision of goods to external entities	0	(
Services - rendering of services to external entities	552,274	4,440,374
Appropriation to take account of recoverable GST (FMA Act s30A)	15	(
Realised investments		
Other receipts		
Goods - provision of goods to related entities	0	(
Services - rendering of services to related entities	0	(
Total increase	552,289	4,440,374
Available for payments	4,033,413	7,819,259
Payments made to suppliers	(3,034,045)	(4,338,135
Repayments debited from the special account (Transfer of balance to		
Consolidated Revenue to allow closure of Special Account)	0	(
Investments made from the special account (FMA Act s39)	0	(
Transfer of account balance to new special account	(999,368)	(
Total decrease	(4,033,413)	(4,338,135
Balance carried to next year	0	3,481,124
		•
Represented by:		
Cash on call held in the OPA	0	3,481,124
Add: Receivables - Net GST receivable from ATO	0	(
Total	0	3,481,124

Account Name	2010	2009
	\$	\$

Services for Other Entities and Trust Monies Special Account (Administered)

Appropriation: Financial Management and Accountability Act 1997; s20

Establishing Instrument: Financial Management and Accountability (Special Accounts) Determination 2009/25 Purpose:

- (a) disburse amounts held on trust or otherwise for the benefit of a person other than the Commonwealth;
- (b) disburse amounts in connection with services performed on behalf of other governments and bodies that are not FMA agencies;
- (c) repay amounts where an Act or other law requires or permits the repayment of an amount received; and
- (d) reduce the balance of the Special Account (and, therefore, the available appropriation for the Account) without making a real or notional payment.

Balance carried forward from previous year	0	0
Appropriation transferred from OTM/SOGNAB Special Accounts	1,207,539	0
Costs recovered from non-government sector		
Goods - provision of goods to external entities	0	0
Services - rendering of services to external entities	4,210,094	0
Appropriation to take account of recoverable GST (FMA Act s30A)	0	0
Other receipts		
Goods - provision of goods to related entities	0	0
Services - rendering of services to related entities	0	0
Total increase	5,417,633	0
Available for payments	5,417,633	0
Payments made to suppliers	(3,309,438)	0
Total decrease	(3,309,438)	0
Balance carried to next year	2,108,195	0
Represented by:		
Cash on call held in the OPA	984,074	0
Cash at Bank/On Hand	1,124,121	
Add: Receivables - Net GST receivable from ATO	0	0
Total	2,108,195	0

This special account was established in accordance with a determination by the Minister for Finance and Deregulation (2009/25) on 22 July 2009. It replaces the the abolished Other Trust Monies special account and the Services of the Other Governments and Non-Agency Bodies special account.

(79,089,876)

(6,913,685)

(86,003,561)

297,628,556

2,220,004

23,297

295,385,256

297,628,557

(72,255,908)

(32,728,667)

(104,984,575)

262,430,404

1,112,187

19,276

261,298,941

262,430,404

Note 26: Special Accounts (continued)

Payments made to suppliers

Balance carried to next year

Total decrease

Represented by: Cash

Total

Returns of capital and dividends

Add: Appropriation receivable - Cash at Finance

Add: Receivables - Net GST receivable from ATO

Repayments debited from the special account (Transfer of balance to

Consolidated Revenue to allow closure of Special Account) Investments made from the special account (FMA Act s39)

Overseas Property Special Account (Departmental)	2010	2009
	\$	\$
Appropriation: Financial Management and Accountability Act 1997; s20		
Establishing Instrument: Financial Management and Accountability (Specia	al Accounts) Determinati	ion 2002/01
Purpose: for expenditure relating to the provision of accommodation for Au	,	
acquisition, construction and maintenance of estates overseas.	astranan ornerais posted	overseas and the
acquisition, construction and maintenance of estates overseas.		
Balance carried forward from previous year	262,430,404	214,613,126
Appropriation for the Reporting Period		
Appropriation Act	0	0
Costs recovered from non-government sector		
Goods - provision of goods to external entities	10,077,334	8,269,873
Services - rendering of services to external entities	5,959,212	7,608,030
Appropriation to take account of recoverable GST (FMA Act s30A)	350,872	390,877
Realised investments		
Other receipts		
Goods - provision of goods to related entities		
Services - rendering of services to related entities	104,814,295	136,533,073
m 4.14	121,201,713	152,801,853
Total increase	121,201,713	132,001,033

Note 27: Compensation and Debt Relief		
Departmental	2010 \$	2009 \$
1 payment was provided in special circumstances relating to APS employment pursuant to section 73 of the <i>Public Service Act 1999</i> (PS Act) during the reporting period. (2009: 3)		
	37,950	53,144
2 ex-gratia payments were provided for during the reporting period. (2009: 0)	20,577	
Administered		
No 'Act of Grace' expenses were incurred during the reporting period (2009: No expenses incurred.)	Nil	Nil
No waivers of amounts owing to the Australian Government were made pursuant to subsection 34(1) of the Financial Management and Accountability Act 1997. (2009: One		
waiver)	Nil	8,882
No ex-gratia payments were provided for during the reporting period. (2009: Two exgratia payments)	Nil	27,344
Eleven payments were made under the 'Defective Administration Scheme' during the reporting period. (2009: Five payments made)		
reporting periods (2005) 1110 payments induction	5,021	2,936

Note 28: Reporting of Outcomes

The Department uses an Activity Based Costing System to determine the attribution of its shared items. This system was based on an Output Pricing Review conducted in 1999-2000. The basis of attribution in the table below is consistent with the basis used for the 2009-10 Budget.

Note 28A: Net Cost of Outcome Delivery

	Outcome 1	ne 1	Outcome 2	me 2	Outcome 3	ne 3	Outcome 4	ne 4	To	Total
	2010	2009	2010	2009	2010	2009	2010	2009	2010	2009
	\$,000	\$,000	\$,000	\$,000	\$,000	\$,000	\$,000	\$,000	\$,000	\$,000
Expenses										
Administered	345,399	315,335	67	1,072	1	986,99	•	1	346,362	382,793
Departmental	489,828	581,749	249,160	173,638	175,431	57,906	•	65,163	914,419	878,456
Total	835,227	897,084	250,122	174,710	175,431	124,292		65,163	1,260,781	1,261,249
Income from non-government sector										
Administered										
Activities subject to cost recovery	528	479	330,957	290,218	-	-		-	331,485	290,697
Other	•	1	•	-	1	1	•	-	•	-
Total administered	228	479	330,957	290,218	-	-	•	-	331,485	290,697
Departmental										
Activities subject to cost recovery	2,806	3,951	•	-	6,704	09	•	7,314	9,510	11,325
Other	•	-	-	-			-		•	-
Total departmental	2,806	3,951	•	-	6,704	09	•	7,314	9,510	11,325
Total	3,334	4,430	330,957	290,218	6,704	09	•	7,314	340,995	302,022
Other own-source income										
Administered	47,945	43,583	1	32	-	1,025	-	-	47,946	44,640
Departmental	66,701	62,375	•	-	32,837	949	•	43,975	99,539	107,299
Total	114,646	105,958	1	32	32,837	1,974	-	43,975	147,484	151,939
Net cost/(contribution) of outcome delivery	717,247	786,696	(80,835)	(115,540)	135,890	122,258		13,874	772,302	807,288

Note 28: Reporting of Outcomes (continued)

Note 28B: Major Classes of Departmental Expense, Income, Assets and Liabilities by Outcomes

	Outcome	me 1	Outcome 2	me 2	Outcome 3	me 3	Oute	Outcome 4	Total	tal
	2010	2009	2010	2009	2010	2009	2010	2009	2010	2009
	\$,000	\$,000	\$,000	\$,000	\$,000	\$,000	\$,000	\$,000	\$,000	\$,000
Departmental Expenses:										
Employees	223,850	268,639	113,865	80,182	52,494	26,740	-	2,731	390,209	378,292
Suppliers	224,156	262,355	114,021	78,307	92,580	26,114	-	41,642	430,757	408,418
Depreciation and amortisation	36,841	44,083	18,740	13,158	29,371	4,388	-	19,838	84,952	81,467
Other expenses	4,981	6,672	2,533	1,991	186	664	-	952	8,501	10,279
Total	489,828	581,749	249,159	173,638	175,432	57,906	-	65,163	914,419	878,456
Departmental Income:										
Revenues from government	516,868	623,560	262,915	186,118	115,191	62,068	-	-	894,974	871,746
Sales of goods and services	026,09	61,764		-	40,095	941	-	52,124	101,065	114,829
Other non-taxation revenues	8,538	5,020		-	(555)	92	-	(988)	7,983	4,260
Total	586,376	690,344	262,915	186,118	154,731	63,085	-	51,288	1,004,022	990,835
Departmental Assets										
Cash	26,760	28,376	13,612	8,470	8,183	2,824	-	1,112	48,555	40,782
Receivables	252,951	247,198	128,668	73,783	357,184	24,606	-	271,130	738,803	616,717
Accrued Revenue	2,978	4,770	1,515	1,424	1,282	475	-	622	5,775	7,290
Land and buildings	127,328	167,245	64,767	49,919	1,668,388	16,647	-	1,717,243	1,860,483	1,951,053
Infrastructure, plant and equipment	80,237	89,865	44,648	28,712	17,883	8,945	-	233	142,766	127,755
Assets held for sale	-	-		-	200	-	-	-	200	-
Intangibles	11,317	5,232	7,308	4,212	2,522	521	-	-	21,147	9,965
Inventories	94	(729)	34,571	32,291	21	(73)	-	-	34,686	31,489
Other non-financial assets	10,667	14,762	5,426	4,406	11,465	1,469	•	3,745	27,558	24,382
Total	512,332	556,717	300,515	203,215	2,067,428	55,415	-	1,994,085	2,880,275	2,809,433
Departmental Liabilities										
Suppliers	42,863	69,532	21,803	20,754	18,454	6,921	-	(11,234)	83,120	85,973
Other payables	11,561	13,347	5,881	3,984	9,740	1,329	-	(7,095)	27,182	11,564
Leases		463		138	-	46	-	-	•	648
Employees	67,223	88,523	34,194	26,422	16,321	8,811	-	(1,301)	117,738	122,456
Other provisions	13,849	13,982	7,044	4,173	3,086	1,392	-	-	23,979	19,547
Total	135,496	185,847	68,922	55,471	47,601	18,499	-	(19,630)	252,020	240,188

Outcomes 1, 2 and 3 are described in Note 1.1. Net costs shown include intra-government costs that were eliminated in calculating the actual Budget outcome.

Note 28: Reporting of Outcomes (continued)

Note 28C: Major Classes of Administered Expenses, Income, Assets and Liabilities by Outcomes

	Outcome 1	me 1	Outcome 2	me 2	Outcome 3	me 3	Total	Įa I
	2010	2009	2010	2009	2010	2009	2010	2009
	\$,000	\$,000	\$,000	\$,000	\$,000	\$,000	\$,000	\$,000
Administered expenses								
Grants and contributions	264,680	290,130	12	48	-	4,722	264,692	294,900
Employee Expenses	6,593	5,337	•	-	-	757	6,593	6,094
Suppliers	54,595	625	•	102	1	60,907	54,595	61,634
Net write-down and impairment of assets	9,652	1	228	351		-	088'6	351
Net foreign exchange losses	•	8,172	•	•	1	-	•	8,172
Interest	2,006	6,949	1	1	1	1	7,006	6,949
Other	2,875	4,122	721	571	1	•	3,596	4,693
Total	345,401	315,335	961	1,072		66,386	346,363	382,793
Administered income								
Sale of goods and services	528	479	330,957	290,218	1	-	331,485	290,697
Net foreign exchange gains	3,771	-	-	-	-	-	3,771	•
Interest	6,037	7,518	•	ı	1	-	6,037	7,518
Dividends	16,802	9,866	-	-	-	-	16,802	9,866
Other non-taxation revenues	25,104	26,199	1	32	1	1,025	25,105	27,256
Total	52,242	44,062	330,958	290,250	•	1,025	383,200	335,337
Administered assets								
Cash	11,376	5,233	-	-	-	-	11,376	5,233
Receivables	2,683	12,418	2,129	2,638	-	2,815	4,812	17,871
Investments	407,606	376,700	•	1	1	1	407,606	376,700
Prepayments	1,607	2,080	•	ı	1	1,569	1,607	3,649
Total	423,272	396,431	2,129	2,638	•	4,384	425,401	403,453
Administered liabilities								
Suppliers	12,540	647	19	44	-	3,270	12,559	3,961
Other	85,140	87,215	9,160	9,481	-	1,485	94,300	98,182
Total	92,680	87,862	9,179	9,525	1	4,755	106,859	102,143

Below DFAT locally engaged staff in Canberra for the 2009 Leadership and Development Program. Photo: Auspic Below The Speaker of the Australian House of Representatives, Mr Harry Jenkins MP, meeting students from Kebon Jeruk 11 Jakarta primary school while visiting Australia's science education exhibition 'Strike A Chord-The Science of Music' at Indonesia's National Science and Technology Centre in Taman Mini, Indonesia on 27 January 2010.





Opposite DFAT staff member Ms Isabelle Kremer, with language tutor Dr Ze Lin Li, learning Mandarin for her posting to Taipei.



GLOSSARIES AND INDEXES SECTION 6





GLOSSARY OF TERMS

Accrual accounting System of accounting where items are brought to account and

included in the financial statements as they are earned or

incurred, rather than as they are received or paid.

Additional Estimates Where amounts appropriated at Budget time are insufficient,

Parliament may appropriate more funds to portfolios through

the Additional Estimates Acts.

Administered items Revenues, expenses, assets or liabilities managed by

agencies on behalf of the Commonwealth. Agencies do not control administered items. Administered expenses include grants, subsidies and benefits. In many cases, administered

expenses fund the delivery of third party outputs.

Agency Agencies are departments of state, departments of the

Parliament and 'prescribed agencies' for the purposes of the

Financial Management and Accountability Act 1997.

Appropriation An authorisation by Parliament to spend moneys from the

Consolidated Revenue Fund for a particular purpose.

APS employee A person engaged under section 22, or a person who is

engaged as an APS employee under section 74, of the

Public Service Act 1999.

financial year, with adjustments for part-time and casual

employees to show the full-time equivalent.

Corporate governance The process by which agencies are directed and controlled. It

is generally understood to encompass authority, accountability,

stewardship, leadership, direction and control.

Grant Commonwealth financial assistance as defined under

Regulations 3A(1) and 3A(2) of the Financial Management and

Accountability Regulations 1997.

Memorandum of

understanding

A document outlining the terms and details of a non-binding

agreement between parties including each parties

requirements and responsibilities.

Non-ongoing APS

employee

A person engaged as an APS employee under subsection

22(2)(b) or 22(2)(c) of the Public Service Act 1999.

Ongoing APS employee A person engaged as an ongoing APS employee under

subsection 22(2)(a) of the Public Service Act 1999.

Outcomes The results, impacts or consequence of actions by the

> Commonwealth on the Australian community. Outcomes are consistent with those listed in the department's Portfolio

Budget Statements.

Performance pay Also known as performance-linked bonuses and usually take

the form of a one-off payment in recognition of performance.

Program An activity or a group of activities that deliver benefits,

> services or transfer payments to individuals, industry/ business or the community as a whole and are the primary vehicles for government agencies to achieve the intended

results of their outcome statements.

Purchaser-provider Arrangements under which the services of one agency are arrangements

purchased by another agency to contribute to outcomes.

The systematic application of management policies, Risk management

> procedures and practices to the activities of communicating, consulting, establishing the context, and identifying, analysing,

evaluating, treating, monitoring and reviewing risk.

Service charters It is Government policy that departments which provide

> services directly to the public have service charters in place. A service charter is a public statement about the service that a department will provide and what customers can expect

from the department.

GLOSSARY OF ACRONYMS AND ABBREVIATIONS

AANZFTA ASEAN-Australia-New Zealand FTA
ACBC Australia-China Business Council

ACC Australia-China Council

ACIAR Australian Centre for International Agricultural Research

ACI-FTA Australia-Chile Free Trade Agreement

ACTA Anti-Counterfeiting Trade Agreement

ADF Australian Defence Force
AFP Australian Federal Police
AIC Australia–India Council

AICC Australia International Cultural Council

All Australia–Indonesia Institute

AJF Australia–Japan Foundation

AKF Australia–Korea Foundation

ALABC Australia-Latin America Business Council

AMI Australia-Malaysia Institute

ANAO Australian National Audit Office

ANZCERTA Australia New Zealand Closer Economic Relations Trade Agreement

APc Asia Pacific community

APEC Asia-Pacific Economic Cooperation (forum)

APO Australian Passport Office

APS Australian Public Service

AQIS Australian Quarantine and Inspection Service

ARF ASEAN Regional Forum

ASEAN Association of Southeast Asian Nations

ASEM Asia-Europe Meeting

ASNO Australian Safeguards and Non-Proliferation Office

ATI Australia-Thailand Institute

ATWS Australian Tsunami Warning System

AUKMIN Australia-United Kingdom Ministerial Dialogue

AusAID Australian Agency for International Development

AUSFTA Australia-United States Free Trade Agreement

AUSMIN Australia-United States Ministerial Consultations

Australian Trade Commission

CAAR Council for Australian–Arab Relations

CAP Common Agricultural Policy (European Union)

CARICOM Caribbean Community

CCAMLR Conservation of Antarctic Marine Living Resources

CHOGM Commonwealth Heads of Government Meeting

COALAR Council on Australia Latin America Relations

CTBT Comprehensive Nuclear-Test-Ban Treaty

DAFF Department of Agriculture, Fisheries and Forestry

DAP Direct Aid Program

DEWHA Department of the Environment, Water, Heritage and the Arts

DFAT Department of Foreign Affairs and Trade

DIAC Department of Immigration and Citizenship

DPRK Democratic People's Republic of Korea (also known as North Korea)

EABC European Australian Business Council

EAS East Asia Summit

EC European Commission

EFIC Export Finance and Insurance Corporation

ERT Emergency Response Team

EU European Union

FMCT Fissile Material Cut-off Treaty

FMIS Financial Management Information System

FOI freedom of information

FTA free trade agreement

FTAAP Free Trade Area of the Asia-Pacific

GCC Gulf Cooperation Council

GCCSI Global Carbon Capture and Storage Institute

G8 Group of Eight industrialised nations (member countries Canada, France,

Germany, Italy, Japan, Russia, the United Kingdom and the United States)

G20 Group of Twenty (19 member countries and the European Union) designated

as the premier forum for international economic cooperation

IAEA International Atomic Energy Agency

ICNND International Commission on Nuclear Non-proliferation and Disarmament

ICT information and communications technology

IMV International Media Visits

IOR–ARC Indian Ocean Rim Association for Regional Cooperation

IP intellectual property

IRENA International Renewable Energy Agency

ISAF International Security Assistance Force

IWC International Whaling Commission

JCLEC Jakarta Centre for Law Enforcement Cooperation

JCPAA (Parliamentary) Joint Committee of Public Accounts and Audit

JSCFADT (Parliamentary) Joint Standing Committee on Foreign Affairs, Defence

and Trade

JSCOT (Parliamentary) Joint Standing Committee on Treaties

LES locally engaged staff

LNG liquefied natural gas

MAFTA Malaysia-Australia Free Trade Agreement

MOU memorandum of understanding

MTCR Missile Technology Control Regime

NATO North Atlantic Treaty Organization

NGO non-government organisation

NPT Nuclear Non-Proliferation Treaty

NSG Nuclear Suppliers Group

ODIN Official Diplomatic Information Network

OECD Organisation for Economic Co-operation and Development

OHS occupational health and safety

OPO Overseas Property Office

OSCE Organization for Security and Co-operation in Europe

PACER Pacific Agreement on Closer Economic Relations

PBS Portfolio Budget Statements

PIF Pacific Islands Forum

PNG Papua New Guinea

PPD Pacific Partnerships for Development

PSI Proliferation Security Initiative

PSWPS Pacific Seasonal Worker Pilot Scheme

RAMSI Regional Assistance Mission to Solomon Islands

ROK Republic of Korea (also known as South Korea)

R2P Responsibility to Protect (principle)

SAARC South Asian Association for Regional Cooperation

SAFTA Singapore–Australia Free Trade Agreement

SATIN Secure Australian Telecommunications and Information Network

SES Senior Executive Service

SGP Strongim Gavman Program (PNG)

SLA Service Level Agreement

STARS Statistical Trade Analysis and Retrieval System (database)

SVP Special Visits Program

TAFTA Thailand–Australia Free Trade Agreement

TPP Trans-Pacific Partnership (agreement)

TSD Trilateral Strategic Dialogue

UAE United Arab Emirates

UN United Nations

UNCTAD United Nations Conference on Trade and Development

UNESCO United Nations Educational, Scientific and Cultural Organization

UNFCCC United Nations Framework Convention on Climate Change

UNGA United Nations General Assembly

UNHCR United Nations High Commissioner for Refugees

UNSC United Nations Security Council

US United States of America

WIPO World Intellectual Property Organization

WMD Weapons of Mass Destruction

WTO World Trade Organization

LIST OF REQUIREMENTS

This list is prepared from the checklist of annual report requirements contained in attachment F to the *Requirements for Annual Reports* approved by the Joint Committee of Public Accounts and Audit on 23 June 2010.

Description	Page	Requirement
Letter of transmittal	iii	mandatory
Table of contents	iv–vii	mandatory
Index	363–392	mandatory
Glossary	354–359	mandatory
Contact officer	ii	mandatory
Internet home page address and internet address for report	ii	mandatory
Review by the Secretary		
Secretary's review	3–10	mandatory
Summary of significant issues and developments	3–9	suggested
Overview of department's performance and financial results	204	suggested
Outlook for the following year	9–10	suggested
Significant issues and developments for the portfolio	9	suggested
Departmental overview		
Overview description of the department	11–16	mandatory
Role and functions	11	mandatory
Organisational structure	12–16	mandatory
Outcome and program structure	15–16	mandatory
Where outcome and program structures differ from PB Statements/ PAES or other portfolio statements accompanying any other additional appropriation bills, details of variation and reasons for change	n.a.	mandatory
Portfolio structure	14–16	mandatory
Report on performance		
Review of performance during the year in relation to programs and contribution to outcomes	19–185	mandatory
Actual performance in relation to deliverables and KPIs set out in PB Statements/PAES or other portfolio statements	20–185	mandatory
Performance of purchaser—provider arrangements	245–247	suggested
Where performance targets differ from the PBS/PAES, details of both former and new targets, and reasons for the change	n.a.	mandatory
Discussion and analysis of performance	20–185	mandatory
Trend information	20–185	mandatory
Significant changes in the nature of principal functions or services	n.a.	suggested
Factors, events or trends influencing departmental performance	20–185	suggested
	193	

Description	Page	Requirement
Social justice and equity impacts	151–154, 170, 199–201	suggested
Performance against service charter customer service standards, complaints data, and the department's response to complaints	151–160, 164–168	mandatory
Discussion and analysis of the department's financial performance	204	mandatory
Discussion of any significant changes from the prior year or from budget	204	suggested
Agency resource statement and summary resource tables by outcomes	220–223	mandatory
Developments since the end of the financial year that have affected or may significantly affect the department's operations or financial results in future	204	mandatory
Management accountability		
Corporate governance		
Statement of the main corporate governance practices in place	189–193	mandatory
Names of the senior executive and their responsibilities	13	suggested
Senior management committees and their roles	189–191	suggested
Corporate and operational planning and associated performance reporting and review	191–193	suggested
Approach adopted to identifying areas of significant financial or operational risk	193	suggested
Certification of compliance with the Commonwealth Fraud Control Guidelines	192	mandatory
Policy and practices on the establishment and maintenance of appropriate ethical standards	191–192	suggested
How the nature and amount of remuneration for senior executive service officers is determined	202	suggested
External scrutiny		
Significant developments in external scrutiny	194–198	mandatory
Judicial decisions and decisions of administrative tribunals	240–242	mandatory
Reports by the Auditor-General, a Parliamentary Committee or the Commonwealth Ombudsman	194–198	mandatory
Management of human resources		
Assessment of effectiveness in managing and developing human resources to achieve departmental objectives	198–199	mandatory
Workforce planning, staff turnover and retention	198–199	suggested
Impact and features of collective agreements, determinations, common law contracts and AWAs	201–203	suggested
Training and development undertaken and its impact	200–201	suggested
Occupational health and safety performance	203, 224–225	suggested
Productivity gains	198	suggested

Description	Page	Requirement		
Statistics on staffing	213–216	mandatory		
Enterprise or collective agreements, determinations, common law contracts and AWAs	201–203, 217–219	mandatory		
Performance pay	218–219	mandatory		
Assets management				
Assessment of effectiveness of assets management	204	mandatory		
Purchasing				
Assessment of purchasing against core policies and principles	205	mandatory		
Consultants				
Number of new consultancy services contracts let; total actual expenditure on all new consultancy contracts let during the year (inclusive of GST); number of ongoing consultancy contracts active in the reporting year; and the total actual expenditure in the reporting year on ongoing consultancy contracts. A statement must be included noting that information on contracts and consultancies is available through the AusTender website. Information as per attachment D to the Requirements, presented in accordance with the proforma provided, must be available on the internet or published as an appendix to the report.	205, 252–254	mandatory		
Australian National Audit Office access				
Absence of provisions in contracts allowing access by the Auditor-General	205	mandatory		
Exempt contracts				
Contracts exempt from the AusTender process	205	mandatory		
Commonwealth Disability Strategy				
Report on performance in implementing the Commonwealth Disability Strategy	200	mandatory		
Financial statements				
Financial statements	267–351	mandatory		
Other information				
Occupational health and safety (section 74 of the Occupational Health and Safety Act 1991)	224–225	mandatory		
Freedom of information (subsection 8(1) of the <i>Freedom of Information Act 1982</i>)	226–236	mandatory		
Advertising and market research (section 311A of the <i>Commonwealth Electoral Act 1918</i>) and statement on advertising campaigns	248	mandatory		
Ecologically sustainable development and environmental performance (section 516A of the <i>Environment Protection and Biodiversity Conservation Act 1999</i>)	243–244	mandatory		
Grant programs	249	mandatory		
Correction of material errors in the previous annual report	n.a.	mandatory		
List of requirements	360–362	mandatory		

n.a. not applicable

INDEX

A	interests, <i>see</i> strategic, security and
AANZFTA, 80, 89, 120	economic interests
ABC, see Australian Broadcasting	advances to travellers, 162, 169–70, 222 advertising, 248
Corporation	ANAO audits, 194, 196
abductions/kidnappings, 153	
Aboriginal and Torres Strait Island Social	smartraveller campaign, 158 Advisory Centre on WTO law, 84, 129
Justice Commissioner, 65	
Aboriginal and Torres Strait Islander Program, 132	advocacy and protection of Australia's interests, 26–116, 127
Aboriginal Art from Australia's Deserts exhibition, 130, 131	see also media and media services; publications; seminars and
Aboriginal Australians, <i>see</i> Indigenous Australians	workshops AEI, 182, 204
Abu Dhabi, 152, 175, 193	AFF, 56, 133
Abuja, 175, 193	Afghanistan, 62–3
ACBC, 30, 137	bilateral discussions and cooperation,
ACC, 133, 137, 138	44, 46; Europe, 54, 55, 57, 58
accidents and incidents reported, 225	Kabul, 175, 184
accommodation, 244	AFP, 77, 123, 153
see also overseas property	Africa, 67-70, 96, 108, 193
accountability and management, 189–207	bilateral discussions on international aid
documents relating to, 234–5	and development assistance, 53,
Accra, 193	55, 56, 57
accreditation of missions, 124	conflict diamonds, 99
ACI-FTA, 48, 90	kidnappings, 153
ACIAR, 16, 66, 189	ministerial visits, 66
ACTA, 83	parliamentary delegations to, 117
Acting Secretary, 123, 189	Regional Consular Officer, 152, 153
action plans	sanctions regimes imposed, 107
Botswana, 68	security of missions and staff, 175, 178
Brazil, 47	Special Visits Program, 129
Japan, 27	see also South Africa
Republic of Korea, 32	Africa Down Under Conference, 70
Acts, see legislation	African Mining Indaba, 68
Addis Ababa, 68, 206	African Union, 68, 129
Additional Estimates, 204	African Youth Leadership Forum, 136–7
administered items, 143–7, 169–71, 221,	after-hours media liaison, 125
222	agricultural research, 66
administration defects, compensation for	agricultural subsidies, 46, 85
detriment caused by, 146-7	agriculture and agricultural markets, 82–3,
Administrative Appeals Tribunal, 138, 139,	84
242	Brazil, 85
administrative arrangements (Machinery of	Chile, 48
Government) decision, 202	China, 30
Administrative Development Program, 201	European Union, 54, 85
Advance Global Australian Professionals,	Iraq, 67
131	Japan, 28
advancement of Australia's international	Mexico, 47
strategic, security and economic	New Zealand, 84

Pacific Seasonal Worker Pilot Scheme,	addresses for applications, 227
73	Argentina, 48, 50, 130.135
Russian Federation, 56, 85	trade statistics, 49
South Asia, 66	armoured vehicle training, 178
Thailand, 85, 90	arms, see weapons
United States, 90	arrests overseas, 153, 162
see also food; meat and animal product markets	arrivals and departures of representatives in Australia processed, 124
AIC, 133	Arrocha, Meliton, 129
AICC, 131, 138	art, see visual arts
aid, see international aid	arts, see performing arts; visual arts
AII, 134	asbestos removal, 182
air services	ASEAN, 39, 41-2
Airline PNG crash, 153, 155	trade statistics, 36, 42, 81
to and from Europe, 53, 57, 156	see also South-East Asia
fly-in fly-out, 83 Haiti, 50	ASEAN-Australia-New Zealand FTA, 80, 89, 120
to and from Latin America, 47	ASEAN Regional Forum (ARF), 115
to and from New Caledonia, 78	Asia, 26–42
AJF, 134 AKF, 134	bilateral discussions on international aid and development assistance, 56
al-Mabouh, Mahmoud, 167	see also Middle East; North Asia; South
Ambassador for Counter-Terrorism, 114	Asia; South-East Asia
Malaysian agreement, 38	Asia-Europe Meeting (ASEM), 54
Ambassador for People Smuggling Issues,	Asia Pacific Civil-Military Centre of Excellence, 116
Americas, 5, 43–51, 216	Asia Pacific community (APc) conference, 41
see also Canada; Latin America; United	120, 126
States ANAO audits, 194–6, 204, 205	Asia-Pacific Economic Cooperation, <i>see</i> APEC
animals, see wildlife conservation	Asia-Pacific region, see APEC; Pacific
Anniversary Alliance Scholarship, 46	Asian Development Bank, 95
Antarctic Treaty Consultative Meeting, 106,	ASIS, 16
146	ASOP, 132
anti-carjacking training, 178	assets management, 177, 184, 204
Anti-Counterfeiting Trade Agreement, 83	Association of Foreign Affairs and Trade Employees, 191
Antigua and Barbuda, 108 Antwerp, 54	Association of South East Asian Nations,
Anzac Day commemorations	see ASEAN
Gallipoli, 57, 126, 156	astronomy, 58, 127
Villers-Bretonneux, 56, 133, 156	ATI, 135
ANZCERTA, 74, 90	attached agencies, see services to attached
APEC, 27, 94–6, 99	agencies
bilateral discussions and cooperation,	Attorney-General's Department, 177
45, 46, 49	NGO Forum, 103
Doha round, 86	Security Coordination Branch, 122
Singapore meeting, 86, 126	Auckland, 77
Apia, 128	audiovisual material, 84
apple imports, 84	Audit and Risk Committee, 191, 193
appropriations, see finance	audits, 193–6, 204
APS Values and Code of Conduct, 191-2	Environment Management System (EMS), 244
Arab League, 129	responses to ANAO suggestions, 205

Aung San Suu Kyi, 41
AusAID, 16, 115
management meetings with, 189, 191
AusAID programs, 54, 84, 102, 136–7
Africa, 68, 70
Chile, 48
Indonesia, 97, 114, 134
Mine Action Strategy, 113
Pacific, 73
Sri Lanka, 65
Tonga, 77
AUSFTA, 45, 90
AUSMIN, 44, 46
AUSMINTT, 45
AustCham Shanghai, 137
Austrade, 16, 98, 137
African mining promotions, 70
China, 30
consulates managed by, 151
Latin America, 134–5
management meetings with, 189, 191
transfer of Australian Education
International function to, 202
Australia Awards, 136
Australia-Chile Free Trade Agreement, 48, 90

dialogue, 56, 133

Australia Group, 112

Australia in brief, 126

Australia-India Council, 133

Australia-France Foundation, 56, 133

Australia House centenary, 129, 139

Australia-Gulf Cooperation Council (GCG)

Foreign Ministers Strategic Dialogue,

134-5 Australia-Malaysia Foreign Ministers' Meeting, 38 Australia-Malaysia Institute, 135 Australia-China Business Council, 30, 137 Australia-China Council, 133, 137, 138 135 Australia-China Economic and Trade Forum, Energy Working Group, 34 Australia-China High-Level Economic Australia Network, 137, 144 Cooperation Dialogue, 30 Indian journalist internship, 130 Australia Council for the Arts, 138 Australia-East Timor-Indonesia trilateral meeting, 41 Australia-European Commission Trade Policy Treaty, 74 Dialogue, 54 Australia-European Community Air Transport Agreement, 53 Australia-European Union Partnership Forum, 75 Framework, 53 Australia-European Union Passenger Name Record Data Agreement, 54 Australia Post, 165 Australia-France 1.5 track strategic

Australia-India Strategic Lecture, 133 Australia-India Strategic Research Fund, 63 Australia-Indonesia Consular Arrangement, 154 Australia-Indonesia Institute, 134 Australia-Indonesia Leadership Dialogue, 35 Australia International Cultural Council (AICC), 131, 138 Australia-Japan Conference, 28 Australia-Japan Foundation, 134 Australia-Japan Joint Declaration on Security Cooperation, 27 Australia-Japan Trade and Economic Ministerial Dialogue, 27 Australia-Japan '2+2' meeting, 27 Australia-Korea Foundation, 134 Australia-Latin America Business Awards, Australia-Latin America Business Council, Australia-Latin America Leadership Program, Australia-Malaysia Joint Trade Committee, Australia-Malaysia Sister School Program, Australia-Mongolia Joint Minerals and Australia New Zealand Closer Economic Relations Trade Agreement, 74, 90 Australia-New Zealand Joint Food Standards Australia-New Zealand Leadership Forum, Australia-Papua New Guinea Ministerial Australia-Poland Social Security Agreement, Australia Presents, 131 Australia-Russia Nuclear Cooperation Agreement, 56 Australia-Thailand Institute, 135 Australia-United States Free Trade Agreement, 45, 90 Australia-United States Ministerial consultations (AUSMIN), 44, 46 Australia-United States Ministerial Trade

Talks, 45

Australia-United States Work and Holiday pilot program, 46

Australia-Vietnam Human Rights Dialogue, 40, 103

Australian Agency for International Development, see AusAID

Australian–American Education Leadership Foundation, 46

Australian–American Fulbright Commission, 46

Australian–American Leadership Dialogue, 46

Australian births overseas registers, 236
Australian Broadcasting Corporation (ABC),
130

Australia Network, 137, 144; Indian journalist internship, 130

Australian Centre for International Agricultural Research, 16, 66, 189

Australian Chamber Orchestra, 131, 134

Australian Civilian Corps, 115

Australian Customs and Border Protection Service, 54, 99

prosecution of vehicle fraud case, 123

Australian Defence Force, 36, 77

Australian Education International, 179, 202

Australian Electoral Commission, 77

Australian Federal Police, 77, 123, 153

Australian Fine Music Touring Program, 131

Australian House, 55

Australian Manufacturing Workers' Union, 191

Australian National Audit Office audits, 194–6, 204, 205

Australian National Commission for UNESCO, 102

Australian National University, 29, 115

Australian Olympic Committee, 156

Australian Passport Office, see passport services

Australian Passports Act 2005, 165, 167 Australian Passports Determination 2005, 197

Australian Public Service Values and Code of Conduct, 191–2

Australian Secret Intelligence Service, 16 Australian Society of Travel Writers, 157

Australian Sports Commission, 132

Australian Sports Outreach Program, 132

Australian Studies in China program, 133

Australian Taxation Office, 77, 78

Australian Trade Commission, see Austrade

Australian Treaties Database, 127

Australian Visual Arts Touring Program, 131

Australian Workplace Agreements (AWAs), 202, 217

Australia's international strategic, security and economic interests, see strategic, security and economic interests

Austria, 57, 59, 111, 117

Authors Tour of India, 133

automotive industry, see motor vehicles Autonomous Sanctions Bill 2010, 107, 108

average staffing levels, 221, 222, 223

Avian influenza, 157

aviation, see air services

awards and recognition, 137

foreign, 124

see also scholarships and fellowships

B

Baghdad, 67, 175, 176

staff apartments, 182

Bahrain, 62, 66

see also Gulf Cooperation Council

Balgo exhibition, 132

Bali, 103, 136, 175

Bali Democracy Forum, 39

Bali Process on People Smuggling, Trafficking in Persons and Related Transnational Crime, 103

ballistic missiles, 107, 112

Bangkok, 37, 183

Bangladesh, 62, 65

counter-terrorism workshop, 114

banking, see financial services markets

Barton, William, 132

beef markets, 28, 82, 85

Beijing, 30, 88, 133, 153

exhibitions, 130, 131

Beirut, 175

Belgium, 57, 117

Brussels, 54

Berlin, 55

Bhutan, 65

bilateral, regional and multilateral trade negotiations, 80–91

see also Doha Round; free trade agreements

biological weapons, 112, 114

biotechnology, 45

bird flu. 157

The Black Band, 126

Bogor Goals, 95

Bongiorno, Dr Frank, 139

border protection, 115, 129

Australia-EU Passenger Name Record	Cairns Forum Leaders' Meeting, 72–4, 126
Data Agreement, 54	Cairns Group, 46, 48, 49, 82
Iraq MoU, 67	Cambodia, 41, 89
see also passport services	Phnom Penh, 129, 175
borders, maritime, 75, 139	Canada, 46, 141
Botswana, 68	consular services, 151, 152;
Bougainville, 75	contingency planning, 156
Bovine Spongiform Encephalopathy, 82	Toronto G20 Leaders Summit, 46, 86
Bran Nue Day, 132	trade disputes, 84–5
Brand Australia, 98, 137 Brasilia, 50	trade statistics, 49
Brazil, 47, 96	Winter Olympics, 131, 156
trade dispute, 85	Canberra Regional Eligibility Centre, 165 Cape Town, 68
trade dispute, 65	Capital Management Plan, 192–3
bribery, 108	capital management han, 192–3
Bridge, Professor Carl, 139	Carbon Capture and Storage Institute, 57,
BRIDGE project, 134	58
briefings, see submissions and briefings	Carbon Pollution Reduction Scheme, 98
Brisbane, 153	Caribbean, 5, 49–50
'Don't do drugs' community forum, 158	Antigua and Barbuda, 108
meetings held in, 74, 98	Haiti earthquake, 44, 50, 102
Britain, see United Kingdom	CARICOM, 5, 50
broadcasting, see Australian Broadcasting	cars, see motor vehicles
Corporation	Cartagena Summit on a Mine-Free World,
Brunei, 41, 89, 131	113
Brussels, 54	CEO Roundtable, 30
BSE, 82	CER Agreement, 74, 90
Budapest, 58	CER-Mercosur Dialogue, 49
budget, see finance	CERD, 102
Budget Allocation Review, 192–3	cereal markets, 28
Buenos Aires, 50	certified (collective) agreement, 200, 201,
building, see construction	202, 217, 219, 224
Bulgaria, 59	Charter for Safe Travel, 158
Burma, 41, 89, 102	Charter of the United Nations Act 1945, 107
Burundi, 70	chemical weapons, 112, 114
business, services to, 119-20	Chennai 62, 206
see also Austrade	Chennal, 63, 206
business continuity planning, 177, 193	Cheonan, 32 childcare centres, 48
business liaison, 98	Chile, 48, 96, 135
business mobility, 83	free trade agreement, 48, 90
business travellers, 157	Regional Consular Officer, 152
	trade statistics, 49
C	China, 29–31, 96, 115
CAAR, 132	consular services, 153
Cabinet Committees, 115	cultural and people-to-people programs,
cabinet submissions and briefings, 118	30–1, 129, 130, 131, 133; <i>Imagine</i>
cables, 180	Australia—The Year of Australian
cadets, 201, 213	Culture in China, 126, 131, 132
Café Brindabella, 244	free trade agreement negotiations, 87–8
Cairns Compact on Strengthening	Shanghai World Expo, 120, 137–8,
Development Coordination in the	144–5
Pacific, 72, 73	trade disputes, 84

trade statistics, 27, 29, 31, 81	Commonwealth Games Task Force, 156
visits to and from, 29, 30, 87, 129	Commonwealth Heads of Government
see also Hong Kong; Taiwan	Meeting, 50, 105
Cho Yoon-sun, 33 CHOGM, 50, 105	Commonwealth Ministerial Action Group, 105
Christmas reception in honour of diplomatic	Commonwealth Ombudsman, 139, 165, 196
corps, 123	Commonwealth overseas estate, see overseas property
city planning, 30	Commonwealth Scientific and Industrial
civil aviation, see air services	Research Organisation, 66
civil society, see democratic governance	Community and Public Sector Union, 191
classification of staff, 213–15, 217–19	Community Liaison Officer network, 203
see also Senior Executive Service (SES)	compensation for detriment caused by
staff	defective administration, 146–7
classified information, 176–7	competitive tendering and contracting, 205
clean energy, see renewable energy	complaints, 139, 196, 197
client satisfaction, OPO, 185	passport services, 165, 242
client service charters, 158, 160, 168	Comprehensive Nuclear Test-Ban Treaty, 111
Client Services Section, 179	Comprehensive Partnership, Vietnam, 39
climate change, 83, 105	conduct and ethics. 191–2
bilateral discussions and cooperation,	Conference on Disarmament, 111
27, 30, 44, 47, 55, 56, 63, 65, 68	conflict diamonds, 99
Copenhagen Conference, 57, 100, 105, 126	construction, 32
Pacific initiatives, 72, 73	overseas property program, 182–3
United Nations Framework Convention on	Shanghai World Expo pavilion, 137
Climate Change, 57, 105	Consular Assistance Information System
Clinton Global Initiative. 101	project, 157
Closer Economic Relations Agreement, 74,	consular cards, 157
90	Consular Contingency Plans, 156
Cluster Munitions Convention, 108, 113	Consular Emergency Centre (CEC), 152
coaching scholarships, 135	Consular Enhancement Program, 156
coal markets, 28, 29	Consular Response Teams, 156
COALAR, 134-5	Consular Service Charter, 160
codes of conduct, 191-2	consular services, 12, 120, 150-62, 169-
Collective Agreement 2009–2010, 200,	70, 222
201, 202, 217, 219, 224	Canada, 46
Colombia, 49, 123, 135	documents relating to, 234
Colombo, 65, 175	Indonesia, 35
counter-terrorism workshop, 114	Macau, 32
Comcare, 224, 225	media coverage, 153
Comcover, 193	see also diplomatic and consular
Commonwealth (of Nations), 105	representatives in Australia
Fiji, 77	Consular Sharing Agreement, 151
Commonwealth Authorities and Companies Act 1997, 146	consultancy services, 205–6, 252–4 provided by department, 127
Commonwealth Climate Change Declaration,	consultative arrangements, 228-30
105	free trade agreements, 90
Commonwealth Disability Strategy, 200	with staff, 190, 191, 224
Commonwealth Eminent Persons' Group,	Tamil community, 65
105	trade policy: WTO negotiations on
Commonwealth Fraud Control Guidelines compliance, 192	environmental goods and services, 85
Commonwealth Games, 130, 156	travel industry, 157

	•	L		
			۱	
))	
2	2	4		

contingency planning, 156 contributions to international organisations,	D dairy product markets, 28, 46
143, 250–1.221	DAP, 136-7
Convention on Biological Diversity, 83, 105	Davis, Megan, 101
Convention on Cluster Weapons, 108, 113	death penalty, 103
Convention on the Conservation and	death records, national management of, 168
Management of the High Seas	deaths overseas, 114, 153, 162
Fishery Resources of the South Pacific Ocean, 106	debt recovery from travellers' emergency
•	loans, 170
Convention on the Rights of Persons with Disabilities, 108	Debt-to-Health Swap agreement, Indonesia,
Copenhagen Conference, 57, 100, 105, 126	97
copper ores and concentrates, 28	decisions by courts and administrative
Coral Sea, 106	tribunals, 240–2
Coral Triangle Initiative on Coral Reefs, Fisheries and Food Security, 106	Declaration of Propriety, Integrity and Transparency in Business, 96
corporate and financial management trainees, 199, 201	defective administration, compensation for detriment caused by, 146–7
corporate governance, 189-93	defence adviser/attaché approvals, 124
corporate management and accountability,	defence and security, 110–16
189–207 documents relating to, 234–5	Democratic People's Republic of Korea, 32, 34
correspondence	documents relating to, 233
on consular issues, 160	East Timor, 40
ministerial, 118	Europe, 54
passports reported lost in mail, 165	Iraq, 67
corruption, 107, 108	see also Afghanistan; law enforcement
Council for Australian–Arab Relations, 132	cooperation; peacekeeping;
Council on Australia Latin America Relations,	protective security; terrorism
134–5	defence and security, bilateral discussions
counselling services for staff, 203	and cooperation, 115
counter-proliferation, see weapons	Cambodia, 40
counter-terrorism, see terrorism	East Timor, 40
counterfeiting, 83	France, 56
country of origin, see origin rules	Gulf countries, 66
court cases, 240–2	India, 63, 129
vehicle fraud case prosecution, 123	Indonesia, 35
credentials, presentation of, 124	Japan, 27
Crimes Legislation Amendment (Serious and	NATO, 54
Organised Crime) Act (No. 2) 2010,	Pacific, 73
196–7	Pakistan, 64
Crisis Centre, 155, 190	Philippines, 39
crisis management, <i>see</i> emergency management	Republic of Korea, 32, 33 United Kingdom, 55
CSIRO, 66	United States, 44, 46
CTBT, 111	Vietnam, 40
Cuba, 49	deliverables
cultural programs, see international public	consular services, 150, 169
diplomacy	Foreign Affairs and Trade operations, 22–4
Cyprus, 59, 156	other administered items, 146
Nicosia, 176, 182	other department (security and IT), 174
Czech Republic, 109	overseas property, 181
	nassnort services 163 171

payments to international organisations,	Dili, 175
143 public information services and public	diplomatic and consular representatives in Australia, 122–4
diplomacy, 144	diplomatic relations
democratic governance	Africa, 68
Fiji, 76–7	Ecuador, 123
South Asia, 65–6	Fiji, 77
Tonga, 77	Nauru, 77
see also elections	Nepal, 65
Democratic People's Republic of Korea, 32,	Diplomatic Security Branch, 178
34, 44, 107	Direct Aid Program, 136–7
Denmark (Copenhagen Conference), 57,	Directive on the Guidelines for the
100, 105, 126	Management of the Australian
Denoon, Emeritus Professor Donald, 139	Government Presence Overseas, 190
Department of Agriculture, Fisheries and	disability, people with, 200
Forestry (DAFF), 46, 47, 56, 82, 90	Thailand, 135
Department of Climate Change and Energy	UN Convention, 108
Efficiency (DCCEE), 105	website accessibility, 126
Department of Defence, 68, 115, 153, 156,	disarmament, see nuclear non-proliferation
176	and disarmament
Republic of Korea, 32, 34	disaster relief and response, 27, 115
Department of Education, Employment and Workplace Relations, 136, 202	Chile, 48
Department of Families, Housing,	Indonesia, 36
Community Services and Indigenous	distribution services, 83
Affairs, 59	dividend paid to Government, 183
Department of Finance and Deregulation,	divisional evaluation reviews, 192
45, 183	documents, 140-1, 231-6
Department of Health and Ageing, 82	addresses for applications, 226-7
Department of Immigration and Citizenship,	FOI requests for, 138-9
46, 48, 77, 198	tabled in Parliament, 74; Solomon
overseas posts, 179	Islands, 76
Department of Infrastructure, Transport,	see also passport services; publications
Regional Development and Local	Doha Round, 81–4, 86
Government, 48	bilateral discussions and cooperation,
Department of Resources, Energy and Tourism, 47, 98, 99	29, 45, 46, 53–4
Department of the Environment, Water,	Dominica, 50
Heritage and the Arts, 106	'Don't do drugs' community forum, 158
Department of the Prime Minister and	double taxation agreements, 48, 57
Cabinet, 5, 44, 93, 191	Douglas Gabb Australia Pacific Journalist Internship, 130
Department of the Treasury, 38, 93	DPRK, 32, 34, 44, 107
Department of Veterans' Affairs, 34, 56,	drugs, 107, 158
57, 156	dual-use chemicals and biological agents,
Departmental Executive meetings, 190, 193	112
departmental overview, 11-16	Dubai, 167
deputy secretaries, 189, 190, 191	Dubey, Sumam, 133
desktop equipment, 179	,
detriment caused by defective	E
administration, compensation for,	
146–7	earthquakes and tsunami
Development Effectiveness Steering	Chile, 48
Committee, 190	Haiti, 44, 50, 102
Dhaka, 114, 128	Indonesia, 36
diamonds, 99	Pacific, 77, 128, 155

East Asia, see North Asia; South-East Asia	emergency loans/advances to travellers,
East Asia Summit (EAS), 41-2	162, 169–70, 222
East Asia Summit Trade Finance Workshop, 97	emergency management, 152–6 APEC, 96
East Timor, 40-1, 175	Crisis Centre, 155, 190
Timor Sea Sunrise resources, 40, 106	New Caledonia, 78
trade statistics, 36	see also disaster relief and response
Echigo-Tsumari, 134	emergency radio networks, 177
ecologically sustainable development and	Emergency Response Teams, 156
environment performance, 243–4	employees, see staff
Economic Partnership Agreement, Indonesia, 35	employment of diplomatic staff dependants 123, 124
economic relationships, see investment;	Energy Charter Treaty, 98
markets and market access; trade	energy consumption, DFAT, 244
ecotourism, 129	energy markets, 98
Ecuador, 123	Bangladesh, 65
EDRMS, 141	Brazil, 47
education and education markets, 83	China, 29, 30
Brunei, 41	East Timor, 40
Cambodia, 129	India, 63
Chile, 48	Iraq, 67
India, 120, 127, 128, 129, 130	Japan, 28
Indonesia, 134	Mongolia, 34
Iraq, 67	Republic of Korea, 33
Latin America, 135	Taiwan, 31
Malaysia, 135	United States, 45
Russian Federation, 56	energy security, Pacific, 73
United States, 46	Energy White Paper, 98
Vanuatu, 77	Enhanced Partnership MoU, Brazil, 47
Vietnam, 40	Enterprise Agreement, 202
see also scholarships and fellowships;	environment, 49, 102, 105–6, 129, 134,
training; universities	135
education exchange programs, 135	Antarctica, 106, 146
education resource kits, 132	departmental performance, 243–4
EFIC, 97, 146, 236	trade and, 85, 95
Egypt, 66, 82	see also climate change; wildlife
elections	conservation
Bougainville, 75	environmental goods and services, 83, 85,
to international organisations, 101–2, 106	95 Environmental Management System (EMS),
Philippines, 39	244
Tonga, 77	Eritrea, 68, 107
electricity, 177	Estimates hearings, 118
consumption, 244	Estonia, 54, 96
Electronic Document and Records	ethics and conduct, 191-2
Management System, 141	Ethics Committee, 191
Eligibility Leaders Forums, 165	Ethiopia, 68, 206
"Eliminating Nuclear Threats" report, 111	Europe, 52-60, 216
Elizabeth O'Neill Journalism Award, 130	consular services, 152, 156
embassies, see diplomatic and consular	cultural programs, 132
representatives in Australia;	parliamentary delegations to, 57, 117
overseas network	see also France; Russian Federation;
emergency issue passports, 165	United Kingdom

European Australia Business Council, 54 European Commission—Australia Macro-	Café Brindabella levy on takeaway cups, 244
Economic and Financial Dialogue, 53 European Union (Commission), 53–4, 114	debt recovery from travellers emergency loans, 170
Doha Round negotiations, 53–4, 82	documents relating to, 235
trade disputes, 85	evaluation and planning, 192–3
trade statistics, 53, 60, 81	language training expenditure, 201
evacuations from overseas countries, 162	overseas property, 183–4
staff and families, 203	Passport Redevelopment Program, 166
evaluation and planning, 192–3	payments to international organisations,
asset revaluations rolling cycle, 204	143, 221, 250–1
business continuity, 177, 193	workers compensation claims and
contingencies, 156	premium, 225
property services, 183	see also grants; purchasing;
	remuneration and salaries; trade
records management, 141	finance
smartraveller campaign, 157 workforce, 178, 198	Financial Action Task Force, 107
	financial difficulty, Australians overseas in,
Evans, Professor Gareth, 111	162, 169–70, 222
executions, 103	financial management and corporate
exempt contracts, 205 exequateurs issued, 124	trainees, 199, 201
exhibitions and shows, 129, 132	financial management information system, 204
Aboriginal Art from Australia's Deserts,	financial sanctions, see sanctions
130, 131	financial services markets, 83
expenses, see finance	China, 129
export controls, 112	•
Export Finance and Insurance Corporation,	Hong Kong, 32 Malaysia, 38
97, 146, 236	Vietnam, 40
Export Finance and Insurance Corporation	financial statements, 204, 268–351
Act 1991, 146	financing of terrorism, 107, 114
Export Market Development Grants Act	first aid training, 224
1997, 197	fish and fisheries, 73, 106
Export Market Development Grants	Fissile Material Cut-Off Treaty, 111
Amendment Act 2010, 197	flu, 157
export subsidies, 85	staff vaccinations, 224
exports, see trade	fly-in fly-out services, 83
external scrutiny, 194-8	flyers (passengers), see air services
eyesight testing, 224	flyers (publications), 157
	food, 82, 99, 101, 102
F	geographical indications, 83
Facebook, 126	Macau, 32
Fair Work Ombudsman, 196	New Zealand, 74
family members of overseas diplomatic	South Asia, 66
staff, employment of, 123, 124	Thailand, 90
FAO, 99, 106	see also agriculture
Federated States of Micronesia, 73, 78	Food and Agriculture Organization, 99, 106
Ferguson, Dr Charles, 45	The Football Diaries, 129, 130
Fewster, Alan, 139	Football Federation Australia, 127, 156
FIFA World Cup, 126, 129, 156, 159	
Fiji, 76–7	Foreign Affairs and Trade operations, 22–142, 221
film and film screenings, 46	foreign affairs and trade portfolio, 14, 16
finance, 204-7, 220-3, 245-58, 268-351	foreign aid, see international aid
ANAO audits, 194, 196, 204	foreign awards to Australian citizens, 124
•	S.O.I directed to Adolitical Oldzollo, 124

foreign investment, see investment	G
foreign-language materials, 126, 158	
foreign language training, 201	G8, 58, 114
foreign media, see media and media	G20, 46, 93–4, 98, 99
services	bilateral discussions and cooperation,
foreign representatives in Australia, 122–4	29, 33, 44, 47, 48, 53, 55
foreign students, see education and	Doha round, 81, 86
education markets	Gallipoli Anzac Day commemorations, 57, 126, 156
foreign trade, see trade	gaming markets, 32
foreign travel, see overseas travel	gas, 28, 75
forests and forestry, 85, 100, 105	Gaza, 67
former Yugoslav Republic of Macedonia, 59	GCC, see Gulf Cooperation Council
Forum for East Asia–Latin America	G'Day USA 2010, 46
Cooperation, 50	gender of staff, 213–16
France, 56, 115, 117, 133	genetic resources, 83, 105
Anzac Day commemorations, 56, 133,	
156	Geneva, 49, 54, 84
New Caledonia, 78, 106	Doha Round negotiations, 81
OECD Ministerial Council Meeting	Human Rights Council meeting, 77, 102
(MCM), 86, 96	Geneva Conventions, 108
trade statistics, 60	geographical indications, 83
fraud control, 192	Germany, 55, 117
passports, 166–8	trade statistics, 60
free trade agreements, 54, 85, 86-90, 95	Gershon Review, 178
Chile, 48, 90	Ghana, 68, 69, 193
China, 87–8	Global Carbon Capture and Storage Institute
Gulf Cooperation Council, 88–9	57, 58
India, 64	global economic crisis, 86, 93, 98, 101
Japan, 88, 129	bilateral discussions, 29, 45, 58
Malaysia, 38, 88	Declaration of Propriety, Integrity and
New Zealand, 74, 90	Transparency in Business, 96
Republic of Korea, 87	Global Fund to Fight AIDS, Tuberculosis and
Singapore, 90	Malaria, 97
Thailand, 37, 90	Global Initiative to Combat Nuclear
	Terrorism, 114
United States, 45, 90	global security, see defence and security
see also regional trade agreements	Global Support Centre, 179
Free Trade Area of the Asia-Pacific (FTAAP), 89	Global Trust Fund, 84
	Gorges du Verdon Museum, 133
freedom of information, 138–9, 226–36	governance, 189–93
French collectivities, 78, 106	Afghanistan, 63
French Foundation for Strategic Research,	Nauru, 77
56	Pakistan, 64
Friends of Democratic Pakistan, 64, 101	Papua New Guinea, 75
Fromelles, 56	Solomon Islands, 129
Fulbright Professional Scholarship in	see also democratic governance
Australia–US Alliance Studies, 46	government procurement, see purchasing
full-time staff, 214	Governor-General, 29, 41, 57, 66, 138
functions and role, 11	graduate recruitment program, 199, 201,
Machinery of Government decision, 202	213
	trainee induction programs, 126
	grain markets, 28
	grants, 144, 249

Australia International Cultural Council,	Hockey World Cup, 156
131 Australian National Commission for	Holloway, Sandy, 105
UNESCO, 102	holocaust-related matters, 57 Holy See, 57, 176, 182
Australian-American Education	Homeland and Border Security Policy
Leadership Foundation, 46	Coordination Group, 115
Direct Aid Program, 136–7	Hong Kong, 27, 32, 81
Human Rights Grants Scheme, 102	honorary consuls, 12, 50, 151, 158
International Relations Grant Program, 132–5	in Australia, 123
Greater Angkor Project, 129	honours and awards, foreign, 124
Greater Sunrise petroleum resource, 40,	horticultural products, 46, 84
106	hospitalised Australians overseas, 162
greenhouse gas emissions, 100, 105	House of Representatives, 118
see also carbon capture and storage	Speaker, 29, 57
Greening Australia, 244	Hu, Stern, 153
Guangdong Province, 30	human resource management informatior system, 199
Guest of Government visitors, 27	human resources, see staff
Gulf Cooperation Council (GCC), 88–9	human rights, 102–3, 108
trade statistics, 62	Burma, 41, 102
	China, 29
H	Fiji, 77
H1N1 influenza, 157	Iran, 66, 102
The Hague, 182	Laos, 40
Haiti, 44, 50, 102	North Korea, 34
Hamas, 67	Palestinian Territories, 67
handling and distributions services, 83	Vietnam, 40, 103
handling technique training, 224	Zimbabwe, 99
Hanoi, 39, 40, 153	Human Rights Grants Scheme, 102
Harare, 175	human security, see emergency
Harper, Professor Ian, 133	management; health and safety;
heads of mission, 214–15	terrorism
representatives in Australia, 123	human swine flu (H1N1), 157
health and safety, 101	human trafficking and smuggling, 46, 65, 103–4
hospitalisations overseas, 162	humanitarian assistance, 27, 115
Indian students, 120, 127, 128, 129,	Africa, 70
133	Pakistan, 64
Iraq MoU, 67 medical evacuations, 162; staff and	red crystal emblem, 108
families, 203	Sri Lanka, 65
see also occupational health and safety; protective security	Hungary, 58
Health and Safety Management Arrangements, 224	1
heritage management, 129	IAEA, 111, 112
The High Commissioners, 139	ICNND, 111
high commissions, see overseas network	identity cards issued, 124
high school links, international, 134, 135	Identity Security Strategy, 167, 168
high school resources, 127, 132	illegal fishing, 106
higher education, see universities	illegal logging, 85
historical publications and information, 139	Imagine Australia—The Year of Australian Culture in China, 131, 132
Ho Chi Minh City, 206	website, 126
Hobart, 146	1100010, 120

immigration, 101 Pacific Seasonal Worker Pilot Scheme,	information and communications technology, 178–9, 204
73 people smuggling and trafficking, 46,	Electronic Document and Records Management System, 141
65, 103–4	emergency communications equipment,
public diplomacy programs, India, 120, 127, 128, 129, 130, 133	management information systems, 199,
see also visas	204
imports, see trade	passport services, 167
incidents and accidents reported, 225	security, 175, 176–7
India, 63–4, 96	services to attached agencies, 119,
public diplomacy programs, 64, 127, 128, 129, 130, 131, 133	176–7, 178–9, 180, 246 information requests, 140–1
sport and sporting events, 63, 129,	about Australians overseas, 162
131; Commonwealth Games, 130,	under FOI, 138–9
156	from media, 125–6
trade statistics, 62, 63–4, 81	statistical consultancy service, 127
Indigenous Australia—Closing the Gap seminar series, 132	website page-views and downloads, 126, 157
Indigenous Australians	information security, 53
Aboriginal and Torres Strait Island Social	DFAT, 176-7
Justice Commissioner, 65	infrastructure markets, 40
Davis, Megan, 101	rail, 48
films, 132	injuries and incidents reported, 225
musicians, 131, 132 staff, 200, 201, 213	inspections of overseas posts, 156, 180, 183, 191, 193
visual arts and artists, 131, 132, 133;	insurance card, 157
Beijing exhibition, 130, 131	intellectual property, 83, 90
Indigenous Cadetship Program, 201, 213	intelligence agencies, 16
Indigenous Recruitment and Career	intelligence cooperation, 46
Development Strategy, 200	inter-agency mobility, SES, 215
Indigenous remains, repatriation of, 59, 132	interdepartmental committees, 127, 190
indigenous UN forums, 101, 103	interfaith activities, see religion and
Special Rapporteur, 102	interfaith activities
Indonesia, 35-7, 89, 96, 175	internal audit, 193
Australia–East Timor–Indonesia trilateral meeting, 41	internal reviews of FOI access decisions, 138, 139
Bali Democracy Forum: Philippines elections, 39	international agreements, see treaties and bilateral agreements
consular services, 154, 155	international aid and development
cultural and people-to-people programs,	assistance, 136–7, 190
35, 37, 130, 134, 136–7	Afghanistan, 63
Debt-toHealth Swap agreement, 97	Africa, 53, 136-7
fisheries management, 106	bilateral discussions on collaboration,
Jakarta embassy compound, 182-3	32, 49, 53, 55, 56, 57
people smuggling and human trafficking,	Caribbean, 50
104	East Timor, 40
terrorism, 114, 155	Pacific, 49, 53, 72, 73
visits to and from, 35, 36-7, 114, 130	Papua New Guinea, 75
Indonesian Ministry of Foreign Affairs, 200	Philippines, 39
industrial products, 83	South Asia, 64, 65, 66
influenza, 157	for trade, 95
staff vaccinations, 224	WTO development agenda, 84

see also AusAID; disaster relief and response; humanitarian assistance International Atomic Energy Commission (IAEA), 111, 112 International Commission on Nuclear Non-proliferation and Disarmament (ICNND), 111 International Court of Justice, 105 International Criminal Court, 108 International Cultural Visits program, 130 international investment, see investment International Labour Organization, 93 international law, 108–9 legal action against Japanese whaling, 105 see also treaties and bilateral agreements International Media Visits program, 30, 64, 130 international organisations, 100–9 documents relating to, 231 missions in Australia, 123 OECD, 86, 93, 95, 96 payments to, 221, 243, 250–1 see also APEC; United Nations; World Trade Organization international public diplomacy, 127–38,	investment, 83, 98 Bogor Goals, 95 China, 29, 30 India, 129 Japan, 28 Macau, 32 Mexico, 47 Mongolia, 34 New Zealand, 90 Singapore, 90 Taiwan, 31 Uruguay, 49 Vietnam, 40 investment in overseas property, rate of return on, 184 Iran, 44, 66, 107, 111 human rights, 102 Iraq, 67 Baghdad, 67, 175, 176; staff apartments, 182 Ireland, 57 iron ore markets, 29 Islam, 41, 129, 130, 134 financial services, 38 Islamabad, 175–6, 193 Israel, 67, 96, 156
130–5 China, 30–1, 129, 130, 131, 133; <i>Imagine Australia</i> —Year of Australian Culture in China, 131, 132; website, 126	Istanbul, 54 Italy, 58, 117, 132 trade statistics, 60
documents relating to, 233 India, 64, 127, 128, 129, 130, 131, 133 Indonesia, 35, 37, 130, 134, 136–7	J Jakarta, 175, 182–3 hotel bombings, 114, 155 Jakarta Centre for Law Enforcement Cooperation, 114
Republic of Korea, 33–4, 131, 134 Taiwan, 31 United States, 46, 131, 132 see also performing arts; Special Visits Program; visual arts	Japan, 27–8, 134 APEC meeting, 27, 95 Doha Round negotiations, 82 free trade agreement negotiations, 88
International Relations Grant Program, 132–5 International Security Assistance Force	129 nuclear non-proliferation and disarmament, 111
(ISAF), 54, 55 International Stabilisation Force (ISF), 40 international strategic, security and economic interests, see strategic, security and economic interests international trade, see trade	Philippines elections, 39 trade statistics, 27, 28, 81 Trilateral Strategic Dialogue, 115 visits to and from, 27, 50, 111, 129 whaling, 27, 105 Jersey, 108
international travel, <i>see</i> overseas travel International Whaling Commission, 47, 105 International Women's Day, 200 internet, <i>see</i> websites and website services	Johannesburg, 137 John Doherty Asia Pacific Journalism Internship, 130 Joint Petroleum Development Area, 40

Joint Standing Committee on Foreign Affairs,	Lima, 5, 198, 206
Defence and Trade, 237, 239	missions in Australia, 123
Joint Standing Committee on Treaties, 109,	Regional Consular Officer, 152
111, 238–9	trade dispute, 85
Joint Trade and Economic Commission, Mexico, 47	see also Caribbean
Joint Trade and Economic Cooperation	Latvia, 109
Committee, Vietnam, 39–40	Lausanne, 54
Jordan, 156	law enforcement cooperation
	East Timor, 40
K	Gulf countries, 66 Pakistan, 64
Kabul, 175, 184	•
Kawaguchi, Yoriko, 111	Republic of Korea, 32
Kenya, 69	training centres, 114 Vietnam, 103
Nairobi, 153, 175, 193	law of the sea, 106
key performance indicators, see	leased estate, 184, 206
performance indicators	Lebanon, 156, 175
Khmer Rouge, 41	lectures and lecture series, 123, 133, 139,
kidnappings, 153	140
Kim Sang-hyup, Dr, 33	Lee, David, 139
Kimberley Process Certification Scheme, 99	legal services markets, 90
Kiniklioglu, Suat, 57	legislation, 196–7
Kirby, Justice Michael, 105	AANZFTA, 89
Kiribati, 73, 78	EFIC National Interest Account, 146
Kitagami, Keiru, 129	passports, 165, 197
Kitan oilfield, 40	people smuggling and human trafficking,
Knowledge and Matter Management System	104
project, 177	sanctions, 107, 108, 197
Korea, 32–4, 44, 107	Lester, Alison, 133
see also Republic of Korea	letters, see correspondence
Korea–Australia–New Zealand Broadband Summit, 134	Liberia, 107
Korean War anniversary, 34	lifting technique training, 224
Kuala Lumpur, 175	lighting, 244
Küppeers, Eduardo Ferreyros, 50	Lima, 5, 198, 206
Kuwait, 62, 66	liquefied natural gas (LNG), 28, 75 Lisbon Treaty, 54
see also Gulf Cooperation Council	loans to travellers, 162, 169–70, 222
Kuwait City, 193	locally engaged staff, 14, 202, 214, 216,
Kyoto Protocol, 105	224
,	average levels, 221, 222, 223
T. Control of the Con	complaint lodged with Fair Trade
landmines 112	Ombudsman, 196
landmines, 113	new positions created, 198
language training, 201	payroll management, 199
Laos, 41, 89, 113, 131–2 Latin America, 47–51, 96, 108	location of offices, 12
Cairns Group meeting, Punta del Este,	location of staff, 14, 213, 214, 216
82	logistics and supply chain services, 83, 95
COALAR, 134–5	London, 129, 132
employment of diplomatic officers'	Australia House centenary, 129, 139
dependants agreements, 123	meetings held in, 54, 63
free trade agreements, 48, 90	passport processing, 165
International Media Visits program, 130	Regional Consular Officers, 152

lost or stolen passports, 165	Taiwan, 31, 81
Lowy Institute, 56, 133	United States, 45, 46, 81, 90
	Vietnam, 39-40
M	see also free trade agreements;
	investment; trade statistics
Macau, 32	Marshall Islands, 73, 78
McCarthy, John, 65	MCIT, 98
Macedonia, 59	meat and animal product markets, 82
Machinery of Government decision, 202	European Union, 85
MAFTA, 88	Japan, 28
Mahomed, Ismail, 130	• *
mail, see correspondence	Russian Federation, 56, 85
Malaysia, 38–9, 89	United States, 46
cultural and people-to-people programs,	Media, Entertainment and Arts Alliance, 191
130, 135	media advertising, see advertising
Kuala Lumpur, 175	media and media services, 125-6
people smuggling and human trafficking,	consular services advertising, 158
104	consular services of interest, 153, 157
trade statistics, 36	Fiji, 77
Malaysia–Australia Free Trade Agreement	international visits and exchanges, 30,
negotiations, 38, 88	64, 130, 133, 134
Maldives, 65	media releases, 126
Mali, 68	media talking points, 153
Malta, 59	medical conditions, see health and safety
•	Medical Unit, 203
management and accountability, 189–207	meeting briefs, 118
documents relating to, 234–5	Melbourne, 153
management expense ratio of overseas	meetings in, 38, 40, 89
property, 184	memorandums of understanding (MOUs),
management information systems, 199, 204	109
manufactures (industrial products), 83	Caribbean Community (CARICOM), 5, 50
marine conservation, 106	counter-terrorism, 114
maritime borders, 75, 139	Indonesia, 200
maritime transport, 98	•
security, 115, 129	Iraq, 67
sinking of ROK navy vessel, 32	Latin America, 47, 48, 49
sinking of Tonga ferry, 77	Malaysia, 38
market information and research, 119	Pacific Seasonal Worker Pilot Scheme,
market research organisations, 248	73
markets and market access, 81-91	services to attached agencies, 119.178
Africa, 70	Sri Lanka, 65
Canada, 46	Sweden, 57
China, 29–30, 81	United Arab Emirates, 114, 153-4
European Union, 54, 81	Uruguay, 49
Hong Kong, 32, 81	merchandise trade, see trade
Indonesia, 35	Mercosur, 49
	Mexico, 47, 82, 130, 135
Japan, 27–8, 81	Regional Consular Officer, 152
Laos, 41	staff, 50
Latin America, 47–9	trade disputes, 84-5
Macau, 32	trade statistics, 49
Malaysia, 38	Micronesia, 73, 78
Mongolia, 34	Middle East, 66–7
Republic of Korea, 33, 81	•
Russian Federation, 56	Contingency Planning Assistance Team visits, 156
	visits, 100

Council for Australian–Arab Relations,	Morocco, 66
132	motor vehicles, 30
Regional Consular Officer, 152	diplomatic and consular representatives
security of missions, 175	in Australia, 123, 124
see also Gulf Cooperation Council; Iraq	staff driver training, 178
migration, see immigration	Mozambique, 68, 69
Mindanao, 39	multilateral trade negotiations, see Doha
Mine Action Strategy, 113	Round
Mine Ban Convention, 113	Mumbai, 63, 206
minerals and resources (mining sector)	museums, 78
market, 83	music, 127, 131-2, 133, 134
Africa, 68, 70	Musica Viva Australia, 131-2
Brazil, 47	Muslims, see Islam
Chile, 48	mutual recognition arrangements, EU, 53
China, 29, 30	Mwencha, Erastus, 129
conflict diamonds, 99	Myer Foundation, 134
Iraq, 67	mystery shopper exercise, 168
Japan, 28	
Mexico, 47	N
Mongolia, 34	• •
Republic of Korea, 33	NAIDOC Week, 132, 199
Vietnam, 40	Nairobi, 153, 175, 193
see also energy markets	Namibia, 68
ministerial correspondence, 118	Narasimha, Professor Roddam, 133
Ministerial Council on International Trade, 98	narcotics and drugs, 107, 158
ministerial submissions and briefings, 118	National Archives of Australia, 139, 141
ministers and parliamentary secretaries, 75,	National Art Museum of China, 130
211–12	National Broadband Network, 98
APEC, 27, 86	National Identity Security Strategy (NISS),
Bills introduced, 107	167, 168
dividend paid to Government, 183	National Intelligence Coordination Committee, 115
documents tabled, 74	•
engagement with diplomatic and	National Interest Account, 146
consular corps, 123	National Museum of Australia, 130
media advice and support, 126	National Ports Strategy, 98
Ministerial Council on International Trade	national security, see defence and security
meetings, 98	National Security College, 115
national security and strategy policy role, 115	National Security Legislation Amendment Bill 2010, 107
openings and launches, 137, 139	National Security Statement, 115, 190
parliamentary statements, 41, 65	National Threat Assessment Centre, 156
passports cancelled by, 167	NATO, 54
websites, 126	natural disasters, see disaster relief and
see also overseas travel by portfolio	response
ministers and parliamentary	natural gas, 28, 75
secretaries	Nauru, 77, 176, 193
missile program, Iran, 107	Navracsics, Dr Tibor, 58
Missile Technology Control Regime (MTCR),	Nepal, 65, 131
112	Netherlands, 57, 59, 62
missing passports, 165	The Hague, 182
missing persons, 153, 162	trade statistics, 60
missions, see overseas network	New Caledonia, 78, 106
Mongolia, 34	New Delhi, 127, 128

Advance Leaders Summit, 131 sporting events, 156 New South Wales Governor, 34 New York, 132 meetings held in, 41, 113, 115 see also United Nations New Zealand, 57, 74, 77, 118, 141 ASEAN FTA, 80, 89, 120 Closer Economic Relations Agreement (ANZCERTA), 74, 90 consular services, 152 Korea-Australia-New Zealand Broadband Summit, 134 Ministerial Council on International Trade membership, 98 Pacific Islands Forum Ministerial Contact Group meeting, Auckland, 77 Square Kilometre Array radio telescope bid, 58, 127 taxation treaty, 108 trade dispute, 84 trade statistics, 74, 81 next of kin of overseas travellers, 162 NGO Forum, 103 Nicosia, 176, 182 Nigeria (Abuja), 175, 193 Niseko, 134 NISS, 167, 168 non-English speaking backgrounds, materials prepared for people from, 126, 158 non-government organisations (NGOs), 103 non-ongoing staff, 214 non-proliferation, see nuclear nonproliferation and disarmament non-salary benefits, 203 North Africa, 66 North America, see Canada; Latin America; **United States** North Asia, 26-34, 108, 132, 216 see also China; Hong Kong; Japan; Republic of Korea; Taiwan North Atlantic Treaty Organisation, 54 North Korea, 32, 34, 44, 107 notarial services, 151, 152, 162 notes to the media issued, 126 nuclear non-proliferation and disarmament, 111-13, 196-7 bilateral discussions and cooperation, 27, 32, 44-5, 49, 56 Democratic People's Republic of Korea, 34, 44, 107 Iran, 44, 66, 107, 111 workshops, 114

Nuclear Non-Proliferation Treaty (NPT) Review Conference, 111 Nuclear Security Summit, 111 Nuclear Suppliers Group, 112 nuclear terrorism, 114 0 objectives consular services, 150, 169 Foreign Affairs and Trade operations, 22 other administered items, 146 other department (security and IT), 174 overseas property, 181 passport services, 163, 171 payments to international organisations, public information services and public diplomacy, 144 occupational health and safety, 203, 224-5 asbestos removal, 182 security awareness training, 178 Shanghai World Expo pavilion award, 137

OECD, 86, 93, 95, 96
office accommodation, 244
 see also overseas property
Office of National Assessments, 191
Office of the Privacy Commissioner, 197–8
Officer, Keith, 139
Okada, Katsuya, 27
Olympic Games, 131, 156
Oman, 62
 see also Gulf Cooperation Council
Ombudsman, 139, 165, 196
ongoing staff, 214

ongoing staff, 214
separations, 198
online services, *see* websites and website

services
Op Padang Assist earthquake response

Op Padang Assist earthquake response effort, 36

orchestras, 131, 134

organisation and structure, 11–16, 189–93 passport services, 165

Organisation for Economic Cooperation and Development (OECD), 86, 93, 95, 96

organised crime, see transnational crime

Organization for Security and Co-operation in Europe (OSCE), 54

origin rules/labelling, 90, 95

ANZCERTA review, 90

geographical indications, 83 United States, 46, 84–5

Oruzgan (Uruzgan) Province, 58, 62

other administered items (Program 1.4),	United States, 46
146–7	see also air services; passport services;
other department (security and IT) (Program 3.1), 174–80, 223	Visas
out-of-hours media liaison, 125	overseas travel arranged Aboriginal and Torres Strait Island Social
outcomes and programs, 20–185, 220,	Justice Commissioner, 65
221–3	by Australia–India Council, 133
portfolio agencies, 16	Governor-General, 29, 41, 57, 66, 138
transition from outcomes and outputs,	New South Wales Governor, 34
X–Xi	overseas travel by Deputy Prime Minister
outside participation, see consultative	Canada, 46
arrangements	India, 64
outsourced functions, 126, 183	overseas travel by ministers and
overseas aid, see international aid	parliamentary secretaries
overseas births registers, 236	Denmark, 57
overseas network, 12, 151, 191, 193,	France, 56
259–65	Germany, 55
accommodation services, see overseas	Hong Kong, 32
property	India, 64
cables, 180	Italy, 58
Consular Response Team destinations,	Japan, 27
156	Middle East, 66
Contingency Planning Assistance Teams	Republic of Korea, 33
visits, 156	Singapore, 37
court cases, 240–2	Solomon Islands, 76
family members of staff, employment of, 123	overseas travel by parliamentarians, 117
honorary consuls, 12, 50, 151, 158	Argentina, 48
information and communications	Brunei, 41
technology, 176–7, 178–9, 246	China, 29
passports issue, processing and	Colombia, 49
production, 165	Mongolia, 34
people smuggling task forces, 104	Republic of Korea, 33
record management projects, 141	state and territory, 119
security, 175–80	Turkey, 57
staff, 14, 192, 198, 213, 214-15, 216;	overseas travel by portfolio Ministers and
Regional Technical Officers, 178	Parliamentary Secretaries
staff management and welfare, 198,	Africa, 68
202, 203	Canada, 46
staff training, 108, 165, 178	China, 29, 30, 137
see also consular services; locally	Dominica, 50
engaged staff; services to attached	Europe, 49, 55-9, 63, 86, 111, 133
agencies	India, 64
overseas property (Program 3.2), 181–5, 206, 223	Indonesia, 36, 114
ANAO audit, 195	Japan, 27, 50
documents relating to, 234	Latin America, 47, 48, 49, 82
Overseas Property Special Account, 183	Malaysia, 38
overseas students, see education and	Pacific, 77–8
education markets	Papua New Guinea, 75
overseas trade, see trade	Republic of Korea, 33
overseas travel (tourism), 148–71	Singapore, 37
ecotourism, 129	South Asia, 65-6
Latin America, 135	United States, 44, 45; New York, 101,
,	115

Vietnam, 39	see also Special Visits Program
overseas travel by Prime Minister	
Denmark, 57	P
Germany, 55	'P-series' passports, 166
Holy See, 57	Pacific, 72–9
India, 63	ABC internships, 130
Indonesia, 36	bilateral discussions on international aid
Italy, 58	and development assistance, 49,
Japan, 27, 111	53, 56
Malaysia, 38	cultural and people-to-people programs,
Trinidad and Tobago, 50	132
United States, 44, 101	fisheries management, 73, 106
overseas travel insurance, 157	parliamentary delegations to, 117
overseas travel sanctions, 41, 77	security of missions, 176
overseas visitors to Australia, 118, 119,	Special Visits Program, 129
129–30	tsunami, 77, 128
Africa, 68, 69, 70, 129, 130	WTO accessions, 85
Belgium, 57	see also APEC; New Zealand;
Brunei, 41	Papua New Guinea; Trans-Pacific
Bulgaria, 59	Partnership Agreement
Cambodia, 41	Pacific Agreement on Closer Economic
China, 29, 30, 87, 129	Relations (PACER) Plus, 73-4
Colombia, 49	Pacific Engagement Strategy Steering Group,
Cuba, 49	72
East Timor, 41	Pacific Islands Forum, 72–4, 126
European Union, 54	Fiji, 76–7
former Yugoslav Republic of Macedonia, 59	Ministerial Sanding Committee on RAMSI, 75
Guest of Government, 27	Pacific Partnerships for Development, 73
Gulf countries, 66	Pacific Seasonal Worker Pilot Scheme, 73
Hungary, 58	Padang earthquake, Sumatra, 36, 155
India, 64, 129, 130, 133	Pakistan, 64, 101
Indonesia, 35, 37, 130, 134	Islamabad, 175-6, 193
Ireland, 57	trade statistics, 62
Italy, 58	Palau, 73, 78
Japan, 27, 129	Palestinian Territories, 67
Laos, 41	Panama, 50
Latin America, 50, 130	Panckridge, Michael, 133
Malaysia, 38, 130	paper, 244
Maldives, 65	Papua New Guinea, 73, 75, 139
Mongolia, 34	ABC internship, 130
New Caledonia, 78, 106	air crash, 153, 155
Republic of Korea, 33	Port Moresby, 193, 199
Singapore, 90	Papua New Guinea (Application of Laws) Act
Solomon Islands, 76	1973, 197
Thailand, 37, 130, 135	Papua New Guinea Liquefied Natural Gas
Turkey, 57	(LNG) project, 75
United Kingdom, 55	Papua New Guinea–Australia Development
United Nations Special Rapporteurs, 102	Cooperation Treaty, 75
United States, 45, 46	Paris, 54, 56 OECD Ministerial Council Meeting
Vanuatu, 77, 130	(MCM), 86, 96
Vietnam, 39, 40, 130	Parliament, 117–18

documents tabled in, 74; Solomon Islands, 76	public information services and public diplomacy, 144
Parliament House, 30 parliamentary committees, 183, 237–9	performance management, 193, 201, 218–19
Joint Standing Committee on Treaties,	performance pay, 201, 218–19
109, 111, 238–9	performance reporting, 20–185
Senate Estimates, 118	performing arts, 131
Solomon Islands, 76	The Football Diaries, 129, 130
Torres Strait region inquiries, 75	music, 127, 131-2, 133, 134
parliamentary questions, 118	Perth, 42, 70, 153
parliamentary secretaries, see ministers and	Peru, 49
parliamentary secretaries	International Media Visits Program, 130
part-time staff, 214	Lima, 5, 198, 206
Partying Overseas travel bulletin, 157	Special Visits Program, 50
passport offices, 12, 151, 165	petroleum, 40
Passport Redevelopment Program, 166, 167	Philippines, 39, 89
passport services, 163–8, 171, 197, 222	cultural programs, 131
AAT matters, 242	International Media Visits program, 130
data sharing project, 197–8	trade statistics, 36
documents relating to, 234 see also visas	Philippines–Australia Ministerial Meeting 2008, 39
Paterson, William, see Ambassador for	Phnom Penh, 129, 175
Counter-Terrorism	photographic exhibitions, 133
payments to international organisations, 143, 221, 250–1	phytosanitary and sanitary measures, 82, 90
payroll services, 199	piracy, 115
to attached agencies, 119, 247	Pittsburgh, 93
peace building	plane crash, PNG, 153, 155
Africa, 70	planning, see evaluation and planning
Bougainville, 75	Poland, 57
Middle East, 67	police services, see law enforcement
Nepal, 65	cooperation
Philippines, 39 Sri Lanka, 65	political prisoners, Burma, 41
peacekeeping, 27, 101, 251	Port Moresby, 193, 199 Port of Spain, 50, 105
East Timor, 40	Port Vila, 77
people smuggling and trafficking, 46, 65,	portfolio, 14, 16
103–4	Portfolio Budget Statements, 192
people-to-people programs, see international	portfolio coordination, 189–90
public diplomacy; overseas travel;	power supplies, 177
overseas visitors to Australia	consumption, 244
People's Republic of China, see China	Prahlad, Prathibha, 130
PeopleSoft, 199	press, see media and media services
performance indicators	press releases, 126
consular services, 150, 169	Pretoria, 193
Foreign Affairs and Trade operations, 25	FIFA World Cup, 126, 129, 156, 159
other administered items, 146	Regional Consular Officer, 152, 153
other department (security and IT), 174	Prime Minister, 72
overseas property, 181; outsourced services, 183	National Security Statement, 115, 190
passport services, 163, 171	see also overseas travel by Prime Minister
payments to international organisations, 143	THIRD CO.

Prime Minister's Directive on the Guidelines for the Management of the Australian Government Presence Overseas, 190 Princess Ashika, 77 printers for passports, 166 priority passport service, 165 Prisoner Loans Scheme, 170 prisoners, 153, 162 Indonesian, convicted of terrorism offences, 114 political, 41 privacy, 197–8	Australia Network contract, 144 cars for diplomatic and consular representatives in Australia, 124 consultancy services, 205–6, 252–4 information and communications technology, 177; Service Desk provider, 179 passport services, 166 property services, 183; divestment proceeds, 184 US free trade agreement chapter, 45
procurement, see purchasing	Q
Productivity Commission, 81, 85	Qatar, 62, 66
professional services markets, 83	see also Gulf Cooperation Council
European Union, 54	Quai Branly Museum, 133
United States, 90 see also financial services markets	quarantine, 84
programs, see outcomes and programs	questions on notice, 118
project management capability, 177	_
Project Wickenby, 77	R
Proliferation Security Initiative (PSI), 113	R G Casey Building, 244
prosecutions, 123	R G Neale Lecture, 139, 140
protection and welfare of Australians abroad	R2P principle, 101
(Outcome 2), 148–71, 220, 222,	racial discrimination, 102
243	radio networks, 177
transition from outcome and outputs, xi protective security (Program 3.1), 174–80,	radio telescope, 58, 127 Rahman, A R, 127
223	Rahman, Jaki Madhi, 129
diplomatic and consular missions in	rail infrastructure, Argentina, 47
Australia, 123	RAMSI, 75–6
passports, 165–8	Rangoon, 41
protocol, 122-4	Rarawa, Denton, 129
protocol guidelines, 124	rate of return on investment on overseas
public affairs material, 126	property, 184
public information services and public diplomacy, 125–42, 144–5, 221	ReCAAP, 115
public inquiries, see information requests	Reconciliation Action Plan, 200 Reconciliation Week, 132
Public Service Act staff, 214	recordkeeping, 141
section 24(1) Determinations, 202, 217	recruitment of staff, 199, 200
Public Works Committee, 183, 237	induction programs, 126
publications, 126-7	information and communications
historical, 139	technology positions, 178
press releases, 126	security clearances, 177
traveller information, 156–8	Senior Executive Service, 215
see also websites and website services	recycling, 244
Punta del Este, 82	red crystal emblem, 108
purchaser–provider arrangements, 118–19, 245–7	REDD, 100, 105
purchasing, 204–6	regional architecture, 41, 86
advertising and market research, 194,	bilateral discussions and cooperation, 33, 37, 46
196, 248	Regional Assistance Mission to Solomon
ANAO audits, 194, 196	Islands (RAMSI), 75–6

Regional Consular Officers, 152, 153	Roessier, Frieder, 129
Regional Cooperation Agreement on	role and functions, 11
Combating Piracy and Armed	Machinery of Government decision, 202
Robbery against Ships in Asia, 115	Rome, 132
Regional Interfaith Dialogue, 42	RTOs, 178
regional marine conservation, 106	Ruiz, Melitón Arrocha, 50
regional security, see defence and security	rules of origin, see origin rules
Regional Technical Officers, 178	Russian Federation, 56, 115
regional trade agreements, 81, 86, 89	accessions to international
AANZFTA, 80, 89, 120	organisations, 85, 96
PACER Plus, 73–4	Asia Pacific regional involvement, 41
see also Trans-Pacific Partnership	trade statistics, 60
Agreement	Rwanda, 117
Reinsch, Bill, 46	
religion and interfaith activities, 42, 130	S
Brunei, 41, 129	
Thailand, 135	SAARC, 65–6
Vietnam, 103	Sadlier-Stokes scholarship, 133
see also Islam	safety, see health and safety
Remembrance Trail projects, 55	SAFTA, 90
remuneration and salaries, 202-3, 217-19	salaries, see remuneration and salaries
payroll services to agencies overseas,	Samoa, 73, 85
119, 247	tsunami and earthquake, 77, 128, 155
renewable (clean) energy, 129, 134	San Francisco, 89
bilateral discussions and cooperation,	sanctions, 106-8, 197
30, 31, 45	Burma, 41
repatriation of remains, 153	documents relating to, 231
Indigenous, 59, 132	Fiji, 77
Republic of Korea (ROK), 32-4	Iran, 66, 107
cultural and people-to-people programs, 33–4, 131, 134	sanitary and phytosanitary measures, 82, 90
embassy, 182	Santiago, 152
free trade agreement negotiations, 87	SAP, 204
G20 Leaders Meeting, 91, 93	Satin, 176-7, 179
trade statistics, 27, 32-3	satisfaction, OPO tenants, 185
visits to and from, 33-4	Saudi Arabia, 62, 66, 175
Republic of the Marshall Islands, 73, 78	see also Gulf Cooperation Council
research, twinned, 53	Sayeed, Muhammed Hamdullah, 129
research awards and fellowships, <i>see</i> scholarships and fellowships	scholarships and fellowships, 46, 56, 133, 135
resources, 220-3	Australia Awards, 136
see also finance; staff	staff, 201
resources sector, see minerals and	Schott, Jeffrey, 46
resources	science and technology (innovation), 47, 63
Responsibility to Protect principle, 101	genetic resources, 83, 105
return on investment on overseas property, 184	public diplomacy programs, 56, 130, 133; Taiwan, 31
revenue, see finance	Square Kilometre Array radio telescope,
Rio Tinto, 153	58, 127
risk management, 193	see also information and
security of overseas missions, 175–6	communications technology
Ritchie, Ambassador David, 59, 63	sea borders, 75, 139
Riyadh, 175	sea environment, 106

sea transport, see maritime transport	service charters, 158, 160, 168
seasonal workers, 73	service desk, 179
Second World War holocaust-related matters, 57	Service Level Agreements (SLA), 118, 193, 245
secondary school links, international, 134,	services and services markets, 83
135	European Union, 54
secondary school resources, 127, 132	United States, 90
Secretaries' Committee on National Security, 115	see also education and education markets; financial services markets
Secretary, 189, 190, 191 book launch, 139	services to attached agencies, 118–19, 193, 245–7
certification of Commonwealth Fraud	ANAO audit, 196
Control Guidelines compliance, 192	information and communications
engagement with diplomatic and consular corps, 123	technology, 118, 176–7, 178–9, 180, 246
review by, 3-10	locally engaged staff, 202
secure Australian Government presence	security awareness training, 178
overseas (Outcome 3), 172-85,	services to business, 119–20
220, 223, 243	see also Austrade
Securing Australia White Paper, 114	services to diplomatic and consular
security, see defence and security; protective	representatives, 122-4
security	services to other agencies, 117-21, 237-9
security clearances, 177, 180	services to state governments and other
seminars and workshops	agencies overseas and in Australia,
Bali Process, 103	119
Barton, William, 132	Services Trade Restrictiveness Index, 86
civil society, 41	Shanghai, 133
'Don't do drugs' community forum, 158	Shanghai World Expo, 120, 137–8, 144–5
Indigenous Australia—Closing the Gap series, 132	shipping, see maritime transport
Proliferation Security Initiative, 113	Sierra Leone, 70, 108
terrorism, 114	Singapore, 37–8, 89, 117
trade finance, 97	APEC meeting, 86, 126
trading with integrity, 108	cultural and people-to-people programs, 131
treaty matters, 109	ReCAAP meeting, 115
protection of civilians, 101	trade statistics, 36
Senate, 118	Singapore–Australia Free Trade Agreement,
President, 29, 33, 48, 49	90
Senate committees, 237, 239	Singapore–Australia Joint Ministerial
Estimates hearings, 118	Meeting, 37
Senegal, 68	Sir Arthur Tange lecture, 123
senior executive, 189–91	Slovakia, 58
Senior Executive Service (SES) staff, 202,	Slovenia, 96
214–15	small arms and light weapons, 113
performance pay, 218–19	smartraveller campaign, 157-8
structure, 13	Smartraveller Consultative Group, 157
senior management committees, 189–91	smartraveller telephone service, 157
Seoul, 87	smartraveller website, 126, 157, 158
embassy, 182	Smith, Ric, 54
G20 Leaders Meeting, 91, 93	smuggling/trafficking of people, 46, 65,
1.5 track dialogue, 34, 134	103–4
separations of staff, 198 Senior Executive Service, 215	Snowy Mountains Engineering Corporation, 184
Soliloi Excoutive Sol Vice, 213	soccer World Cup, 126, 129, 156, 159

social security agreements, 57, 59, 109 Solomon Islands, 75–6, 129 Solomon Islands Government–RAMSI Partnership Framework, 75 Solomon Islands Parliament Foreign Relations Committee, 76 Somalia, 70, 107, 153 South Africa, 68, 69, 96, 193 Afficar Youth Leadership Forum, Johannesburg, 136–7 International Cultural Visits program, 130 Regional Consular Officer, 152, 153 World Cup, 126, 129, 156, 159 South America, see Latin America South America, see Latin America South and West Asia, Middle East and Africa, 61–71 South Asia, 62, 63–6 cultural programs, 131 law enforcement training centre, 114 public diplomacy, 128 see also India; Pakistan; Sri Lanka South Asian Association for Regional Cooperation, 65–6 South–East Asia, 35–42, 108 AANZFTA, 89 consular services, 153, 156 parliamentary delegations to, 41, 117 public diplomacy, 129, 130, 131–2 see also East Timor; Indonesia; Malaysia; Philipipnes; Singapore; Thailand South Pacific, see Pacific South Pacific Nuclear Free Zone Treaty Act 1986, 196–7 Southern African Development Community, 68 space tracking, 108 Spacial Envoy for Male Conservation, 105 Special Envoy for Male Conservation, 105 Special Envoy on Sri Lanka, 65 Special Representative for Cyprus, 59 Special Visits Program, 129 Hungary, 58 Indonesia, 37	social media, 126	United States, 45, 46
Solomon Islands Government–RAMSI Partnership Framework, 75 Solomon Islands Parliament Foreign Relations Committee, 76 Somalia, 70, 107, 153 South Africa, 68, 69, 96, 193 African Youth Leadership Forum, Johannesburg, 136–7 International Cultural Visits program, 130 Regional Consular Officer, 152, 153 World Cup, 126, 129, 156, 159 South America, see Latin America South asia, 62, 63–6 cultural programs, 131 law enforcement training centre, 114 public diplomacy, 128 see also India; Pakistan; Sri Lanka South Asia, 63, 35–42, 108 AANZFTA, 89 consular services, 153, 156 pariliamentary delegations to, 41, 117 public diplomacy, 129, 130, 131–2 see also East Timor; Indonesia; Malaysia; Philippines; Singapore; Thailand South Pacific, see Pacific South Pacific Nuclear Free Zone Treaty Act 1986, 196–7 Southern African Development Community, 68 space tracking, 108 Spacial Envoy for Kighanistan and Pakistan, 54, 63 Special Envoy for Whale Conservation, 105 Special Envoy on Sri Lanka, 65 Special Representative for Cyprus, 59 Special Visits Program, 129 Hungary, 58 Indonesia 37	social security agreements, 57, 59, 109	sponsors, 255–8
Solomon Islands Government-RAMSI Partnership Framework, 75 Solomon Islands Parliament Foreign Relations Committee, 76 Somalia, 70, 107, 153 South Africa, 68, 69, 96, 193 African Youth Leadership Forum, Johannesburg, 136–7 International Cultural Visits program, 130 Regional Consular Officer, 152, 153 World Cup, 126, 129, 156, 159 South America, see Latin America South and West Asia, Middle East and Africa, 61–71 South Asia, 62, 63–6 cultural programs, 131 law enforcement training centre, 114 public diplomacy, 128 see also India; Pakistan; Sri Lanka South Asian Association for Regional Cooperation, 65–6 South-East Asia, 35–42, 108 AANZFTA, 89 consular services, 153, 156 parliamentary delegations to, 41, 117 public diplomacy, 129, 130, 131–2 see also East Timor; Indonesia; Malaysia; Phillippines; Singapore; Thailand South Pacific, see Pacific South Pacific Nuclear Free Zone Treaty Act 1986, 196–7 Southen African Development Community, 68 space tracking, 108 Spacial Ernoy for Kighanistan and Pakistan, 54, 63 Special Ernoy for Whale Conservation, 105 Special Ernoy for Whale Conservation, 59, 63 Epecial Representative for Cyprus, 59 Special Visits Program, 129 Hungary, 58 Indonesia 27 Australiala Sports Outreach Program, 132 FIFA World Cup, 126, 129, 156, 159 India, 63, 129, 136; 63, 129, 136; 63, 129, 131; Commonwealth Games, 130, 156 Japan, 134 Malaysia, 135 Winter Olympic Games, 131, 156 Square Kilometre Array radio telescope, 58, 127 Sri Lanka, 65, 175 regional counter-terrorism workshop, 114 staff, 198–203, 213–19, 224–5 average levels, 221, 222, 223 conduct and ethics, 191–2 documents relating to, 234 Latin America and Caribbean, 50 Secretary's communications with, 190, 191 security clearances, 177 Staff Counselling Office, 203 staff training and development, 200–1 conduct and ethics, 191–2 documents relating and fevelopment of many factor of the particular devices, 151 information and communications technology development, 178 media liaison, 126 cocupational health and safety, 224 passport offices, 12, 120 no	Solomon Islands, 75–6, 129	Shanghai World Expo, 137
Partnership Framework, 75 Solomon Islands Parliament Foreign Relations Committee, 76 Somalia, 70, 107, 153 South Africa, 68, 69, 96, 193 African Youth Leadership Forum, Johannesburg, 136-7 International Cultural Visits program, 130 Regional Consular Officer, 152, 153 World Cup, 126, 129, 156, 159 South America, see Latin America South and West Asia, Middle East and Africa, 61-71 South Asia, 62, 63-6 cultural programs, 131 law enforcement training centre, 114 public diplomacy, 128 see also India; Pakistan; Sri Lanka South Asian Association for Regional Cooperation, 65-6 South-East Asia, 35-42, 108 AANZFTA, 89 consular services, 153, 156 parliamentary delegations to, 41, 117 public diplomacy, 129, 130, 131-2 see also East Timor; Indonesia; Malaysia; Philippines; Singapore; Thailand South Pacific, see Pacific South Pacific	Solomon Islands Government–RAMSI	_
Relations Committee, 76 Somalia, 70, 107, 153 South Africa, 68, 69, 96, 193 African Youth Leadership Forum, Johannesburg, 136-7 International Cultural Visits program, 130 Regional Consular Officer, 152, 153 World Cup, 126, 129, 156, 159 South America, see Latin America South and West Asia, Middle East and Africa, 61-71 South Asia, 62, 63-6 cultural programs, 131 law enforcement training centre, 114 public diplomacy, 128 see also India; Pakistan; Sri Lanka South Asian Association for Regional Cooperation, 65-6 South-East Asia, 35-42, 108 AANZFTA, 89 consular services, 153, 156 parliamentary delegations to, 41, 117 public diplomacy, 129, 130, 131-2 see also East Timor; Indonesia; Malaysia; Philippines; Singapore; Thailand South Korea, see Republic of Korea South Pacific, see Pacific South Pacific Nuclear Free Zone Treaty Act 1986, 196-7 Southern African Development Community, 68 Spain, 57 Special Account, 183 Special Envoy for Afghanistan and Pakistan, 54, 63 Special Envoy for Whale Conservation, 105 Special Envoy for Whale	·	-
Somalia, 70, 107, 153 South Africa, 68, 69, 96, 193 African Youth Leadership Forum, Johannesburg, 136–7 International Cultural Visits program, 130 Regional Consular Officer, 152, 153 World Cup, 126, 129, 156, 159 South America, see Latin America South and West Asia, Middle East and Africa, 61–71 South Asia, 62, 63–6 cultural programs, 131 law enforcement training centre, 114 public diplomacy, 128 see also India; Pakistan; Sri Lanka South Asian Association for Regional Cooperation, 65–6 South-East Asia, 35–42, 108 AANZFTA, 89 consular services, 153, 156 parliamentary delegations to, 41, 117 public diplomacy, 129, 130, 131–2 see also East Timor; Indonesia; Malaysia; Philippines; Singapore; Thailand South Pacific Nuclear Free Zone Treaty Act 1986, 196–7 Southern African Development Community, 68 Spain, 57 Special Account, 183 Special Envoy for Malae Conservation, 105 Special Envoy for Malae Conservation, 105 Special Envoy on Sri Lanka, 65 Special Representative for Cyprus, 59 Special Visits Program, 129 Hungary, 58 India, 63, 129, 131; Commonwealth Games, 130, 156 Japan, 134 Malaysia, 135 Winter Olympic Games, 131, 156 Square Kilometre Array radio telescope, 58, 127 Sri Lanka, 65, 175 regional counter-terrorism workshop, 114 staff, 198–203, 213–19, 224–5 average levels, 221, 222, 223 conduct and ethics, 190-2 documents relating to, 234 Latin America and Caribbean, 50 Secretary's communications with, 190, 191 security clearances, 177 Staff Counselling Office, 203 staff training and development, 200–1 conduct and ethics, 108 Secretary's communications with, 190, 191 security clearances, 177 Staff Counselling Office, 203 staff training and development, 200–1 conduct and ethics, 108 Secretary's communications with, 190, 191 security clearances, 177 Staff Counselling Office, 203 staff training and development, 200–1 conduct and ethics, 108 Secretary's communications technology development, 178 media liaison, 126 occupational health and safety, 224 passport offices, 12, 120 notarial services, 151, 192 pasport offices, 1	Solomon Islands Parliament Foreign	132
South Africa, 68, 69, 96, 193 African Youth Leadership Forum, Johannesburg, 136–7 International Cultural Visits program, 130 Regional Consular Officer, 152, 153 World Cup, 126, 129, 156, 159 South America, see Latin America South and West Asia, Middle East and Africa, 61–71 South Asia, 62, 63–6 cultural programs, 131 law enforcement training centre, 114 public diplomacy, 128 see also India; Pakistan; Sri Lanka South Asian Association for Regional Cooperation, 65–6 South-East Asia, 35–42, 108 AANZFTA, 89 consular services, 153, 156 parliamentary delegations to, 41, 117 public diplomacy, 129, 130, 131–2 see also East Timor; Indonesia; Malaysia; 135 Winter Olympic Games, 131, 156 Square Kilometre Array radio telescope, 58, 127 Sri Lanka, 65, 175 regional counter-terrorism workshop, 114 staff, 198–203, 213–19, 224–5 average levels, 221, 222, 223 conduct and ethics, 191–2 documents relating to, 234 Latin America and Caribbean, 50 Secretary's communications with, 190, 191 security clearances, 177 Staff Counselling Office, 203 staff training and development, 200–1 conduct and ethics, 108 contingency planning and crisis management, 156 information and communications technology development, 178 media liaison, 126 occupational health and safety, 224 passport officers, 165, 168 public diplomacy, 127 security awareness, 178 Standing Committee on Public Works, 183, 237 state and territory offices, 12, 120 notarial services, 151 passport offices, 12, 120 notarial services, 151 passport offices, 12, 120 recordkeeping, 141 services to governments, 119 staff, 14, 213, 214, 216 statistical consultancy service, 127 statistics, see trade statistics Statute Law Revision Act 2010, 197	Relations Committee, 76	FIFA World Cup, 126, 129, 156, 159
African Youth Leadership Forum, Johannesburg, 136–7 International Cultural Visits program, 130 Regional Consular Officer, 152, 153 World Cup, 126, 129, 156, 159 South America, see Latin America South and West Asia, Middle East and Africa, 61–71 South Asia, 62, 63–6 cultural programs, 131 law enforcement training centre, 114 public diplomacy, 128 see also India; Pakistan; Sri Lanka South Asian Association for Regional Cooperation, 65–6 South-East Asia, 35–42, 108 AANZFTA, 89 consular services, 153, 156 parliamentary delegations to, 41, 117 public diplomacy, 129, 130, 131–2 see also East Timor; Indonesia; Malaysia; 135 Winter Olympic Games, 131, 156 Square Kilometre Array radio telescope, 58, 127 Sri Lanka, 65, 175 regional counter-terrorism workshop, 114 staff, 198–203, 213–19, 224–5 average levels, 221, 222, 223 conduct and ethics, 191–2 documents relating to, 234 Latin America and Caribbean, 50 Secretary's communications with, 190, 191 security clearances, 177 Staff Counselling Office, 203 staff training and development, 200–1 conduct and ethics, 108 contingency planning and crisis management, 156 information and communications technology development, 178 media liaison, 126 occupational health and safety, 224 passport officers, 165, 168 public diplomacy, 127 security awareness, 178 Standing Committee on Public Works, 183, 237 state and territory offices, 12, 120 notarial services, 151 passport offices, 12, 152 recordkeeping, 141 services to governments, 119 staff, 14, 213, 214, 216 statistical consultancy service, 127 statistical consultancy service, 127 statistics, see trade statistics Statute Law Revision Act 2010, 197	Somalia, 70, 107, 153	India, 63, 129, 131; Commonwealth
Johannesburg, 136–7 International Cultural Visits program, 130 Regional Consular Officer, 152, 153 World Cup, 126, 129, 156, 159 South America, see Latin America South asia, 62, 63–6 cultural programs, 131 law enforcement training centre, 114 public diplomacy, 128 see also India; Pakistan; Sri Lanka South Asian Association for Regional Cooperation, 65–6 South-East Asia, 35–42, 108 AANZETA, 89 consular services, 153, 156 parliamentary delegations to, 41, 117 public diplomacy, 129, 130, 131–2 see also East Timor; Indonesia; Malaysia; Philippines; Singapore; Thailand South Rorea, see Republic of Korea South Pacific Nuclear Free Zone Treaty Act 1986, 196–7 Southern African Development Community, 68 space tracking, 108 Spain, 57 Special Envoy for Male Conservation, 105 Special Envoy for Male Conservation, 105 Special Envoy on Sri Lanka, 65 Special Representative for Cyprus, 59 Special Visits Program, 129 Hungary, 58 Indonesia; Milaysia, 135 Winter Olympic Games, 131, 156 Square Kilometre Array radio telescope, 58, 127 Sri Lanka, 65, 175 regional counter-terrorism workshop, 114 staff, 198–203, 213–19, 224–5 average levels, 221, 222, 223 conduct and ethics, 191–2 documents relating to, 234 Latin America and Caribbean, 50 Secretary's communications with, 190, 191 security clearances, 177 Staff Counselling Office, 203 staff training and development, 200–1 conduct and ethics, 108 contingency planning and crisis management, 156 information and communications technology development, 178 media liaison, 126 occupational health and safety, 224 passport officers, 165, 168 public diplomacy, 127 security awareness, 177 state and territory offices, 12, 120 notarial services, 151, 156 passport offices, 12, 120 notarial services, 151, 156 passport offices, 12, 120 notarial services to governments, 119 staff, 14, 213, 214, 214 services to governments, 119 staff, 198–203, 213–19, 224–5 average levels, 221, 222 conduct and ethics, 191–2 documents relating to, 234 Latin America and Caribbean, 50 Secretary's communications technology de		Games, 130, 156
International Cultural Visits program, 130 Regional Consular Officer, 152, 153 World Cup, 126, 129, 156, 159 South America, see Latin America South and West Asia, Middle East and Africa, 61–71 South Asia, 62, 63–6 cultural programs, 131 law enforcement training centre, 114 public diplomacy, 128 see also India; Pakistan; Sri Lanka South Asia, Association for Regional Cooperation, 65–6 South-East Asia, 35–42, 108 AANZITA, 89 consular services, 153, 156 parliamentary delegations to, 41, 117 public diplomacy, 129, 130, 131–2 see also East Timor; Indonesia; Malaysia; Philippines; Singapore; Thailand South Korea, see Republic of Korea South Pacific, see Pacific South Pacific, see Pacific Souther African Development Community, 68 space tracking, 108 Spain, 57 Special Envoy for Male Conservation, 105 Special Envoy for Whale Conservation, 105 Special Envoy on Sri Lanka, 65 Special Royers (Asta) (Asta), 124 saverage levels, 221, 222, 223 conduct and ethics, 191–2 documents relating to, 234 Latin America and Caribbean, 50 Secretary's communications with, 190, 191 security clearances, 177 Staff Counselling Office, 203 staff training and development, 200–1 conduct and ethics, 108 contingency planning and crisis management, 156 information and communications technology development, 178 media liaison, 126 occupational health and safety, 224 passport officers, 165, 168 public diplomacy, 127 security awareness, 178 Standing Committee on Public Works, 183, 237 state and territory offices, 12, 120 notarial services, 151 passport offices, 12, 152 recordkeeping, 141 services to governments, 119 staff, 14, 213, 214, 216 statistical consultancy service, 127 statistics, see trade statistics Statute Law Revision Act 2010, 197	. ,	Japan, 134
Regional Consular Officer, 152, 153 World Cup, 126, 129, 156, 159 South America, see Latin America South and West Asia, Middle East and Africa, 61–71 South Asia, 62, 63–6 cultural programs, 131 law enforcement training centre, 114 public diplomacy, 128 see also India; Pakistan; Sri Lanka South Asian Association for Regional Cooperation, 65–6 South-East Asia, 35–42, 108 AANZFTA, 89 consular services, 153, 156 parliamentary delegations to, 41, 117 public diplomacy, 129, 130, 131–2 see also East Timor; Indonesia; Malaysia; Philippines; Singapore; Thailand South Rorea, see Republic of Korea South Pacific, see Pacific South Pacific, see Pacific South Pacific Nuclear Free Zone Treaty Act 1986, 196–7 Southern African Development Community, 68 space tracking, 108 Spain, 57 Special Envoy for Male Conservation, 105 Special Envoy for Whale Conservation, 54, 63 Special Envoy for Whale Conservation, 105 Special Representative for Cyprus, 59 Special Visits Program, 129 Hungary, 58 Indepense 37	_	Malaysia, 135
Regional Consular Officer, 152, 153 World Cup, 126, 129, 156, 159 South America, see Latin America South and West Asia, Middle East and Africa, 61–71 South Asia, 62, 63–6 cultural programs, 131 law enforcement training centre, 114 public diplomacy, 128 see also India; Pakistan; Sri Lanka South Asian Association for Regional Cooperation, 65–6 South-East Asia, 35–42, 108 AANZFTA, 89 consular services, 153, 156 parliamentary delegations to, 41, 117 public diplomacy, 129, 130, 131–2 see also East Timor; Indonesia; Malaysia; Philippines; Singapore; Thailand South Korea, see Republic of Korea South Pacific, See Pacific South Pacific Nuclear Free Zone Treaty Act 1986, 196–7 Southern African Development Community, 68 Spain, 57 Special Envoy for Afghanistan and Pakistan, 54, 63 Special Envoy for Whale Conservation, 105 Special Envoy on Sri Lanka, 65 Special Representative for Cyprus, 59 Special Visits Program, 129 Hungary, 58 Indonesia 37 Sri Lanka, 65, 175 regional counter-terrorism workshop, 114 staff, 198–203, 213–19, 224–5 average levels, 221, 222, 223 conduct and ethics, 191–2 documents relating to, 234 Latin America and Caribbean, 50 Secretary's communications with, 190, 191 security clearances, 177 Staff Counselling Office, 203 staff training and development, 200–1 conduct and ethics, 191–2 documents relating to, 234 Latin America and Caribbean, 50 Secretary's communications with, 190, 191 security clearances, 177 Staff Counselling Office, 203 staff training and development, 200–1 conduct and ethics, 198 contuct and ethics, 191–2 documents relating to, 234 Latin America and Caribbean, 50 Secretary's communications with, 190, 191 security clearances, 177 Staff Counselling Office, 203 staff training and development, 200–1 conduct and ethics, 198 contingency planning and crisis management, 156 information and communications technology development, 200–1 conduct and ethics, 192 documents relating to, 234 Latin America and Caribbea, 50 Secretary's communications technology development, 200–1 conduct and ethics, 1		Winter Olympic Games, 131, 156
World Cup, 126, 129, 156, 159 South America, see Latin America South and West Asia, Middle East and Africa, 61–71 South Asia, 62, 63–6 cultural programs, 131 law enforcement training centre, 114 public diplomacy, 128 see also India; Pakistan; Sri Lanka South Asian Association for Regional Cooperation, 65–6 South-East Asia, 35–42, 108 AANZFTA, 89 consular services, 153, 156 parliamentary delegations to, 41, 117 public diplomacy, 129, 130, 131–2 see also East Timor; Indonesia; Malaysia; Philippines; Singapore; Thailand South Rorea, see Republic of Korea South Pacific, see Pacific South Pacific Nuclear Free Zone Treaty Act 1986, 196–7 Southern African Development Community, 68 space tracking, 108 Spain, 57 Special Envoy for Afghanistan and Pakistan, 54, 63 Special Envoy for Whale Conservation, 105 Special Envoy for Whale Conservation, 105 Special Envoy on Sri Lanka, 65 Special Representative for Cyprus, 59 Special Visits Program, 129 Hungary, 58 Indonesia, 37		
South America, see Latin America South and West Asia, Middle East and Africa, 61–71 South Asia, 62, 63–6 cultural programs, 131 law enforcement training centre, 114 public diplomacy, 128 see also India; Pakistan; Sri Lanka South Asian Association for Regional Cooperation, 65–6 South-East Asia, 35–42, 108 AANZFTA, 89 consular services, 153, 156 parliamentary delegations to, 41, 117 public diplomacy, 129, 130, 131–2 see also East Timor; Indonesia; Malaysia; Philippines; Singapore; Thailand South Rorea, see Republic of Korea South Pacific, see Pacific South Pacific Nuclear Free Zone Treaty Act 1986, 196–7 Southern African Development Community, 68 space tracking, 108 Spain, 57 Special Envoy for Afghanistan and Pakistan, 54, 63 Special Envoy on Sri Lanka, 65 Special Representative for Cyprus, 59 Special Visits Program, 129 Hungary, 58 Hodonesia 37	_	127
South and West Asia, Middle East and Africa, 61–71 South Asia, 62, 63–6 cultural programs, 131 law enforcement training centre, 114 public diplomacy, 128 see also India; Pakistan; Sri Lanka South Asian Association for Regional Cooperation, 65–6 South-East Asia, 35–42, 108 AANZFTA, 89 consular services, 153, 156 parliamentary delegations to, 41, 117 public diplomacy, 129, 130, 131–2 see also East Timor; Indonesia; Malaysia; Philippines; Singapore; Thailand South Korea, see Republic of Korea South Pacific, see Pacific South Pacific, see Pacific South Pacific, Nuclear Free Zone Treaty Act 1986, 196–7 Southern African Development Community, 68 space tracking, 108 Spain, 57 Special Account, 183 Special Envoy for Male Conservation, 105 Special Envoy for Whale Conservation, 59 Special Envoy on Sri Lanka, 65 Special Representative for Cyprus, 59 Special Visits Program, 129 Hungary, 58 Indonesia, 37		
Africa, 61–71 South Asia, 62, 63–6 cultural programs, 131 law enforcement training centre, 114 public diplomacy, 128 see also India; Pakistan; Sri Lanka South Asian Association for Regional Cooperation, 65–6 South-East Asia, 35–42, 108 AANZFTA, 89 consular services, 153, 156 parliamentary delegations to, 41, 117 public diplomacy, 129, 130, 131–2 see also East Timor; Indonesia; Malaysia; Philippines; Singapore; Thailand South Rorea, see Republic of Korea South Pacific, see Pacific South Pacific, Nuclear Free Zone Treaty Act 1986, 196–7 Southern African Development Community, 68 Spain, 57 Special Account, 183 Special Envoy for Whale Conservation, 54, 63 Special Envoy on Sri Lanka, 65 Special Representative for Cyprus, 59 Special Visits Program, 129 Hungary, 58 Indonesia, 37	•	_
South Asia, 62, 63–6 cultural programs, 131 law enforcement training centre, 114 public diplomacy, 128 see also India; Pakistan; Sri Lanka South Asian Association for Regional Cooperation, 65–6 South-East Asia, 35–42, 108 AANZFTA, 89 consular services, 153, 156 parliamentary delegations to, 41, 117 public diplomacy, 129, 130, 131–2 see also East Timor; Indonesia; Malaysia; Phillippines; Singapore; Thailand South Pacific, see Pacific South Pacific, see Pacific South Pacific Nuclear Free Zone Treaty Act 1986, 196–7 Southern African Development Community, 68 space tracking, 108 Spain, 57 Special Envoy for Afghanistan and Pakistan, 54, 63 Special Envoy for Whale Conservation, 105 Special Envoy on Sri Lanka, 65 Special Representative for Cyprus, 59 Special Visits Program, 129 Hungary, 58 Indonesia, 37	•	staff, 198-203, 213-19, 224-5
cultural programs, 131 law enforcement training centre, 114 public diplomacy, 128 see also India; Pakistan; Sri Lanka South Asian Association for Regional Cooperation, 65–6 South-East Asia, 35–42, 108 AANZFTA, 89 consular services, 153, 156 parliamentary delegations to, 41, 117 public diplomacy, 129, 130, 131–2 see also East Timor; Indonesia; Malaysia; Philippines; Singapore; Thailand South Rorea, see Republic of Korea South Pacific, see Pacific South Pacific Nuclear Free Zone Treaty Act 1986, 196–7 Southern African Development Community, 68 space tracking, 108 Spain, 57 Special Account, 183 Special Envoy for Afghanistan and Pakistan, 54, 63 Special Envoy for Whale Conservation, 105 Special Representative for Cyprus, 59 Special Visits Program, 129 Hungary, 58 Indonesia, 37		average levels, 221, 222, 223
law enforcement training centre, 114 public diplomacy, 128 see also India; Pakistan; Sri Lanka South Asian Association for Regional Cooperation, 65–6 South-East Asia, 35–42, 108 AANZFTA, 89 consular services, 153, 156 parliamentary delegations to, 41, 117 public diplomacy, 129, 130, 131–2 see also East Timor; Indonesia; Malaysia; Philippines; Singapore; Thailand South Korea, see Republic of Korea South Pacific, see Pacific South Pacific Nuclear Free Zone Treaty Act 1986, 196–7 Southern African Development Community, 68 space tracking, 108 Spain, 57 Special Envoy for Afghanistan and Pakistan, 54, 63 Special Envoy for Whale Conservation, 105 Special Envoy for Whale Conservation, 105 Special Representative for Cyprus, 59 Special Visits Program, 129 Hungary, 58 Indepension 37		•
public diplomacy, 128 see also India; Pakistan; Sri Lanka South Asian Association for Regional Cooperation, 65–6 South-East Asia, 35–42, 108 AANZFTA, 89 consular services, 153, 156 parliamentary delegations to, 41, 117 public diplomacy, 129, 130, 131–2 see also East Timor; Indonesia; Malaysia; Philippines; Singapore; Thailand South Korea, see Republic of Korea South Pacific, see Pacific South Pacific Nuclear Free Zone Treaty Act 1986, 196–7 Southern African Development Community, 68 space tracking, 108 Spain, 57 Special Envoy for Afghanistan and Pakistan, 54, 63 Special Envoy for Whale Conservation, 105 Special Envoy on Sri Lanka, 65 Special Representative for Cyprus, 59 Special Visits Program, 129 Hungary, 58 Indopesia, 37	· -	documents relating to, 234
See also India; Pakistan; Sri Lanka South Asian Association for Regional Cooperation, 65–6 South-East Asia, 35–42, 108 AANZFTA, 89 consular services, 153, 156 parliamentary delegations to, 41, 117 public diplomacy, 129, 130, 131–2 see also East Timor; Indonesia; Malaysia; Philippines; Singapore; Thailland South Korea, see Republic of Korea South Pacific, See Pacific South Pacific Nuclear Free Zone Treaty Act 1986, 196–7 Southern African Development Community, 68 space tracking, 108 Spain, 57 Special Account, 183 Special Envoy for Afghanistan and Pakistan, 54, 63 Special Envoy for Whale Conservation, 105 Special Envoy for Whale Conservation, 105 Special Envoy on Sri Lanka, 65 Special Representative for Cyprus, 59 Special Visits Program, 129 Hungary, 58 Indonesia 37	_	Latin America and Caribbean, 50
South Asian Association for Regional Cooperation, 65–6 South-East Asia, 35–42, 108 AANZFTA, 89 consular services, 153, 156 parliamentary delegations to, 41, 117 public diplomacy, 129, 130, 131–2 see also East Timor; Indonesia; Malaysia; Philippines; Singapore; Thailand South Korea, see Republic of Korea South Pacific, see Pacific South Pacific Nuclear Free Zone Treaty Act 1986, 196–7 Southern African Development Community, 68 space tracking, 108 Spain, 57 Special Envoy for Afghanistan and Pakistan, 54, 63 Special Envoy for Whale Conservation, 105 Special Envoy on Sri Lanka, 65 Special Visits Program, 129 Hungary, 58 Indonesia 37		
Cooperation, 65–6 South-East Asia, 35–42, 108 AANZFTA, 89 consular services, 153, 156 parliamentary delegations to, 41, 117 public diplomacy, 129, 130, 131–2 <i>see also</i> East Timor; Indonesia; Malaysia; Philippines; Singapore; Thailand South Korea, <i>see</i> Republic of Korea South Pacific, <i>see</i> Pacific South Pacific Nuclear Free Zone Treaty Act 1986, 196–7 Southern African Development Community, 68 space tracking, 108 Spain, 57 Special Account, 183 Special Envoy for Afghanistan and Pakistan, 54, 63 Special Envoy for Whale Conservation, 105 Special Envoy on Sri Lanka, 65 Special Visits Program, 129 Hungary, 58 Indonesia, 37 Staff Counselling Office, 203 staff training and development, 200–1 conduct and ethics, 108 contingency planning and crisis management, 156 information and communications technology development, 178 media liaison, 126 occupational health and safety, 224 passport officers, 165, 168 public diplomacy, 127 security awareness, 178 Standing Committee on Health and Ageing, 239 Standing Committee on Public Works, 183, 237 state and territory offices, 12, 120 notarial services, 151 passport offices, 12, 152 recordkeeping, 141 services to governments, 119 staff, 14, 213, 214, 216 statistical consultancy service, 127 statistics, <i>see</i> trade statistics Statute Law Revision Act 2010, 197		
South-East Asia, 35–42, 108 AANZFTA, 89 consular services, 153, 156 parliamentary delegations to, 41, 117 public diplomacy, 129, 130, 131–2 see also East Timor; Indonesia; Malaysia; Philippines; Singapore; Thailand South Korea, see Republic of Korea South Pacific, see Pacific South Pacific Nuclear Free Zone Treaty Act 1986, 196–7 Southern African Development Community, 68 space tracking, 108 Spain, 57 Special Account, 183 Special Envoy for Afghanistan and Pakistan, 54, 63 Special Envoy for Whale Conservation, 105 Special Envoy on Sri Lanka, 65 Special Visits Program, 129 Hungary, 58 Indonesia, 37 staff training and development, 200–1 conduct and ethics, 108 contingency planning and crisis management, 156 information and communications technology development, 178 media liaison, 126 occupational health and safety, 224 passport officers, 165, 168 public diplomacy, 127 security awareness, 178 Standing Committee on Health and Ageing, 239 Standing Committee on Public Works, 183, 237 state and territory offices, 12, 120 notarial services, 151 passport offices, 12, 152 recordkeeping, 141 services to governments, 119 staff, 14, 213, 214, 216 statistical consultancy service, 127 statistics, see trade statistics Statute Law Revision Act 2010, 197	S S	
AANZFTA, 89 consular services, 153, 156 parliamentary delegations to, 41, 117 public diplomacy, 129, 130, 131–2 see also East Timor; Indonesia; Malaysia; Philippines; Singapore; Thailand South Korea, see Republic of Korea South Pacific, see Pacific South Pacific Nuclear Free Zone Treaty Act 1986, 196–7 Southern African Development Community, 68 space tracking, 108 Spain, 57 Special Account, 183 Special Envoy for Afghanistan and Pakistan, 54, 63 Special Envoy for Whale Conservation, 105 Special Envoy for Whale Conservation, 105 Special Representative for Cyprus, 59 Special Visits Program, 129 Hungary, 58 Independic 37	•	_
consular services, 153, 156 parliamentary delegations to, 41, 117 public diplomacy, 129, 130, 131–2 see also East Timor; Indonesia; Malaysia; Philippines; Singapore; Thailand South Korea, see Republic of Korea South Pacific, see Pacific South Pacific Nuclear Free Zone Treaty Act 1986, 196–7 Southern African Development Community, 68 space tracking, 108 Spain, 57 Special Envoy for Afghanistan and Pakistan, 54, 63 Special Envoy for Whale Conservation, 105 Special Envoy for Whale Conservation, 105 Special Envoy on Sri Lanka, 65 Special Program, 129 Hungary, 58 Indonesia 37		
parliamentary delegations to, 41, 117 public diplomacy, 129, 130, 131–2 see also East Timor; Indonesia; Malaysia; Philippines; Singapore; Thailand South Korea, see Republic of Korea South Pacific, see Pacific South Pacific Nuclear Free Zone Treaty Act 1986, 196–7 Southern African Development Community, 68 space tracking, 108 Spain, 57 Special Account, 183 Special Envoy for Afghanistan and Pakistan, 54, 63 Special Envoy for Whale Conservation, 105 Special Envoy on Sri Lanka, 65 Special Program, 129 Hungary, 58 Indonesia 37	·	*
public diplomacy, 129, 130, 131–2 see also East Timor; Indonesia; Malaysia; Philippines; Singapore; Thailand South Korea, see Republic of Korea South Pacific, see Pacific South Pacific Nuclear Free Zone Treaty Act 1986, 196–7 Southern African Development Community, 68 space tracking, 108 Spain, 57 Special Envoy for Afghanistan and Pakistan, 54, 63 Special Envoy on Sri Lanka, 65 Special Representative for Cyprus, 59 Special Visits Program, 129 Hungary, 58 Indonesia 37		
see also East Timor; Indonesia; Malaysia; Philippines; Singapore; Thailand South Korea, see Republic of Korea South Pacific, see Pacific South Pacific Nuclear Free Zone Treaty Act 1986, 196–7 Southern African Development Community, 68 space tracking, 108 Spain, 57 Special Account, 183 Special Envoy for Afghanistan and Pakistan, 54, 63 Special Envoy on Sri Lanka, 65 Special Envoy on Sri Lanka, 65 Special Representative for Cyprus, 59 Special Visits Program, 129 Hungary, 58 Indonesia, 37 Light Timor; Indonesia; technology development, 178 media liaison, 126 occupational health and safety, 224 passport officers, 165, 168 public diplomacy, 127 security awareness, 178 Standing Committee on Health and Ageing, 239 Standing Committee on Public Works, 183, 237 state and territory offices, 12, 120 notarial services, 151 passport offices, 12, 152 recordkeeping, 141 services to governments, 119 staff, 14, 213, 214, 216 statistical consultancy service, 127 statistics, see trade statistics Statute Law Revision Act 2010, 197		3 .
Malaysia; Philippines; Singapore; Thailand South Korea, see Republic of Korea South Pacific, see Pacific South Pacific Nuclear Free Zone Treaty Act 1986, 196–7 Southern African Development Community, 68 Space tracking, 108 Spain, 57 Special Account, 183 Special Envoy for Afghanistan and Pakistan, 54, 63 Special Envoy on Sri Lanka, 65 Special Representative for Cyprus, 59 Special Visits Program, 129 Hungary, 58 Indepedia 37		
Thailand South Korea, see Republic of Korea South Pacific, see Pacific South Pacific Nuclear Free Zone Treaty Act 1986, 196–7 Southern African Development Community, 68 space tracking, 108 Spain, 57 Special Account, 183 Special Envoy for Afghanistan and Pakistan, 54, 63 Special Envoy on Sri Lanka, 65 Special Representative for Cyprus, 59 Special Visits Program, 129 Hungary, 58 Indepedia 37	· · · · · · · · · · · · · · · · · · ·	
South Korea, see Republic of Korea South Pacific, see Pacific South Pacific Nuclear Free Zone Treaty Act 1986, 196–7 Southern African Development Community, 68 space tracking, 108 Spain, 57 Special Account, 183 Special Envoy for Afghanistan and Pakistan, 54, 63 Special Envoy on Sri Lanka, 65 Special Representative for Cyprus, 59 Special Visits Program, 129 Hungary, 58 Indepedia 37	· · · · · · · · · · · · · · · · · · ·	·
South Pacific, see Pacific South Pacific Nuclear Free Zone Treaty Act 1986, 196–7 Southern African Development Community, 68 Space tracking, 108 Spain, 57 Special Account, 183 Special Envoy for Afghanistan and Pakistan, 54, 63 Special Envoy on Sri Lanka, 65 Special Representative for Cyprus, 59 Special Visits Program, 129 Hungary, 58 Independence on Public Works, 183, 237 Standing Committee on Public Works, 183, 237 State and territory offices, 12, 120 notarial services, 151 passport offices, 12, 152 recordkeeping, 141 services to governments, 119 staff, 14, 213, 214, 216 statistical consultancy service, 127 statistics, see trade statistics Statute Law Revision Act 2010, 197	South Korea. see Republic of Korea	-
South Pacific Nuclear Free Zone Treaty Act 1986, 196–7 Southern African Development Community, 68 space tracking, 108 Spain, 57 Special Account, 183 Special Envoy for Afghanistan and Pakistan, 54, 63 Special Envoy on Sri Lanka, 65 Special Representative for Cyprus, 59 Special Visits Program, 129 Hungary, 58 Independic 37 Security awareness, 178 Standing Committee on Health and Ageing, 239 Standing Committee on Public Works, 183, 237 state and territory offices, 12, 120 notarial services, 151 passport offices, 12, 152 recordkeeping, 141 services to governments, 119 statistical consultancy service, 127 statistics, see trade statistics Statute Law Revision Act 2010, 197	•	
1986, 196–7 Southern African Development Community, 68 space tracking, 108 Spain, 57 Special Account, 183 Special Envoy for Afghanistan and Pakistan, 54, 63 Special Envoy on Sri Lanka, 65 Special Representative for Cyprus, 59 Special Visits Program, 129 Hungary, 58 Indepedia 37 Standing Committee on Health and Ageing, 239 Standing Committee on Public Works, 183, 237 state and territory offices, 12, 120 notarial services, 151 passport offices, 12, 152 recordkeeping, 141 services to governments, 119 staff, 14, 213, 214, 216 statistical consultancy service, 127 statistics, see trade statistics Statute Law Revision Act 2010, 197	•	
Southern African Development Community, 68 space tracking, 108 Spain, 57 Special Account, 183 Special Envoy for Afghanistan and Pakistan, 54, 63 Special Envoy for Whale Conservation, 105 Special Envoy on Sri Lanka, 65 Special Representative for Cyprus, 59 Special Visits Program, 129 Hungary, 58 Indepensia, 37 Standing Committee on Public Works, 183, 237 state and territory offices, 12, 120 notarial services, 151 passport offices, 12, 152 recordkeeping, 141 services to governments, 119 staff, 14, 213, 214, 216 statistical consultancy service, 127 statistics, see trade statistics Statute Law Revision Act 2010, 197	,	•
space tracking, 108 Spain, 57 Special Account, 183 Special Envoy for Afghanistan and Pakistan, 54, 63 Special Envoy on Sri Lanka, 65 Special Representative for Cyprus, 59 Special Visits Program, 129 Hungary, 58 Indepedia, 37 Standing Committee on Public Works, 183, 237 state and territory offices, 12, 120 notarial services, 151 passport offices, 12, 152 recordkeeping, 141 services to governments, 119 staff, 14, 213, 214, 216 statistical consultancy service, 127 statistics, see trade statistics Statute Law Revision Act 2010, 197	Southern African Development Community,	
Spain, 57 Special Account, 183 Special Envoy for Afghanistan and Pakistan, 54, 63 Special Envoy for Whale Conservation, 105 Special Envoy on Sri Lanka, 65 Special Representative for Cyprus, 59 Special Visits Program, 129 Hungary, 58 Indepension 37 state and territory offices, 12, 120 notarial services, 151 passport offices, 12, 152 recordkeeping, 141 services to governments, 119 staff, 14, 213, 214, 216 statistical consultancy service, 127 statistics, see trade statistics Statute Law Revision Act 2010, 197		Standing Committee on Public Works, 183,
Special Account, 183 Special Envoy for Afghanistan and Pakistan, 54, 63 Special Envoy for Whale Conservation, 105 Special Envoy on Sri Lanka, 65 Special Representative for Cyprus, 59 Special Visits Program, 129 Hungary, 58 Indepedia, 37	-	237
Special Envoy for Afghanistan and Pakistan, 54, 63 Special Envoy for Whale Conservation, 105 Special Envoy on Sri Lanka, 65 Special Representative for Cyprus, 59 Special Visits Program, 129 Hungary, 58 Indepedia, 37	•	state and territory offices, 12, 120
54, 63 Special Envoy for Whale Conservation, 105 Special Envoy on Sri Lanka, 65 Special Representative for Cyprus, 59 Special Visits Program, 129 Hungary, 58 Indepension 37 Special Envoy on Sri Lanka, 65 Statistical Consultancy Service, 127 Statistics, see trade statistics Statute Law Revision Act 2010, 197		•
Special Envoy for Whale Conservation, 105 Special Envoy on Sri Lanka, 65 Special Representative for Cyprus, 59 Special Visits Program, 129 Hungary, 58 Indonesia, 37 Hungary, 37 Hungary, 58 Hungary,		
Special Envoy on Sri Lanka, 65 Special Representative for Cyprus, 59 Special Visits Program, 129 Hungary, 58 Independing 37 Services to governments, 119 staff, 14, 213, 214, 216 statistical consultancy service, 127 statistics, see trade statistics Statute Law Revision Act 2010, 197	·	
Special Representative for Cyprus, 59 Special Visits Program, 129 Hungary, 58 Indonesia 37 Special Representative for Cyprus, 59 statistical consultancy service, 127 statistics, see trade statistics Statute Law Revision Act 2010, 197		•
Special Visits Program, 129 Hungary, 58 Indonesia 37 Statistical consultancy service, 127 statistics, see trade statistics Statute Law Revision Act 2010, 197	•	
Hungary, 58 Statistics, see trade statistics		
Indonesia 37	_	
Hiddinosia, 07 Stockholm 176 100		,
Latin Amorica 60	•	Stockholm, 176, 182
Republic of Korea, 33 stolen or lost passports, 165	•	stolen or lost passports, 165
Thailand, 37	•	

strategic, security and economic interests	tariffs, 81, 84, 86
(Outcome 1), 20–147, 220, 221, 243	AANZFTA provisions, 80, 89
transition from outcome and outputs, x	taxation
Strategic Plan for DFAT Records	diplomatic and consular corps in Australia, 123
Management 2008–11, 141	
Strategic Policy Coordination Group, 115	treaties, 48, 57, 77, 78, 108
A Streetcar Named Desire, 131	teachers, 134
Strongim Gavman Program, 75	resource kits, 132
structure, see organisation and structure	Technical Officer Development Program, 178
studies assistance. 201	technical training, see training
Sturzenegger, Frederico, 50	telecommunications services markets, 83
submissions and briefings, 118	telephones
to media, 125–6	Consular Emergency Centre calls, 152
to parliamentary committee, 237–9	smartraveller calls, 157
policy reviews, 98	television, see Australia Network
Productivity Commission, 81	terrorism, 114
WTO Panel and Appellate Body hearings,	bilateral discussions and cooperation, 32, 38, 39, 44, 53, 55, 64, 66
84	financing, 107, 114
subsidies, agricultural, 46, 85	Jakarta hotel bombings, 114, 155
Sudan, 70	Tewari, Manish, 129
sugar, 85	Thai Crown Property Bureau, 183
Sumatra, 36, 155	Thailand, 37, 89, 115, 117
Sunrise Commission, 106	Crisis Centre activation, 155
superannuation delegations, 193	embassy, 37, 183
supply chain services, 83, 95	International Media Visits program, 130
'Support for Professionals Scheme,' 200	meetings held in, 42
Suva, 77, 176, 193	trade dispute, 85
Sweden, 57	trade statistics, 36
Stockholm, 176, 182	Thailand-Australia Free Trade Agreement
'Swim and Survive Australia' curriculums,	(TAFTA), 37, 90
135	theatre, 131
swine flu (H1N1), 157	The Football diaries, 129, 130
Switzerland, 57, 117	timeliness
Sydney	ministerial correspondence, 118
Asia Pacific community (APc) conference,	passport issuance, 165
41, 120, 126	Timor-Leste, see East Timor
Australia–Indonesia business forum, 35	Timor Sea, 40, 106
Ministerial Council on International Trade	Tokyo, 27, 50, 111
meeting, 98	Jazz Festival, 134
Rahman concert, 127	residential apartment complex, 182
Sydney Symphony, 133	Tonga, 77, 117, 155
Sydney Theatre Company, 131	Toronto G20 Leaders Summit, 46, 86
Syria, 66	Torres Strait Islanders, <i>see</i> Indigenous Australians
Т	Torres Strait Treaty, 75, 139
TAFTA, 37, 90	touring exhibitions, see exhibitions and
Tagore, Manicka, 129	shows
Taiwan (Taipei), 27, 31, 81, 151	tourism, see overseas travel
Tallinn, 54	trade, 80-99
Tamil community, 65	documents relating to, 232
Tanzania 68 117	see also markets and market access

```
trade advocacy and protection of Australia's
                                                  transport, 83
       interests, 26-116, 127
                                                      see also air services; motor vehicles
   see also media and media services;
                                                  travel, see overseas travel
       publications; seminars and
                                                  travel advisory system, 156-8
       workshops
                                                  travel documents, see passport services;
Trade at a Glance, 127
trade development and policy coordination,
                                                  travel industry, 157, 158
                                                  travel insurance, 157
trade disputes, 84-5
                                                  travel sanctions, 41, 77
trade facilitation, 84
                                                  travellers' emergency loans, 162, 169-70,
   see also markets and market access
trade finance, 97, 146
                                                  travelling exhibitions, see exhibitions and
   documents relating to, 236
                                                         shows
trade law, 84-5, 102
                                                  Treasury, 38, 93
   see also World Trade Organization
                                                  treaties and bilateral agreements, 105-9,
trade liberalisation, 86, 93
                                                         111-13
   bilateral discussions and cooperation,
                                                      anti-counterfeiting, 83
       45, 46, 49, 65
                                                      Australian Treaties Database, 127
trade negotiations, 80-91
                                                      Austria, 57
   see also Doha Round; free trade
                                                      Brazil, 47
       agreements
                                                      Canada, 151
trade policy coordination and business
                                                      Chile, 48
       liaison, 98
                                                      climate change, 57, 105
Trade Policy Course, 84
                                                      documents relating to, 232
trade statistics, 127
                                                      East Timor, 106
   Americas, 43, 49, 81
                                                      European Union, 53, 54
   China, 27, 29, 31, 81
                                                      former Yugoslav Republic of Macedonia,
   Europe, 53, 60, 81
                                                         59
   Japan, 27, 28, 81
                                                      genetic resources, 83, 105
   New Zealand, 74, 81
                                                      Indonesia, 154
   North Asia, 27, 81
                                                      Japan, 27
   Republic of Korea, 27, 32-3
                                                      Malaysia, 38
   South Asia, 62, 63-4, 81
                                                      Mexico, 47
   South-East Asia, 36, 42, 81
                                                      New Zealand, 74
   Taiwan, 27, 31, 81
                                                      Pacific fisheries, 73
trafficking/smuggling of people, 46, 65,
                                                      Pacific Partnerships for Development, 73
       103-4
                                                      Papua New Guinea, 75
trainees, 199, 201, 213
                                                      people smuggling and human trafficking,
training
   Indonesian Ministry of Foreign Affairs
                                                      Russian Federation, 56
       officials, 200
                                                      Switzerland, 57
   regional FTA negotiating, 95
                                                      Turkey, 57
   Trade Policy Course, 84
                                                      United Arab Emirates, 153-4
   see also education and education
                                                      United States, 44, 46, 108
       markets; seminars and workshops;
                                                      Vietnam, 39
       staff training and development
                                                      see also free trade agreements;
Trans-Pacific Partnership Agreement, 85, 89
                                                         memorandums of understanding
   bilateral discussions and cooperation,
                                                  Treaties Joint Standing Committee, 109,
       45, 46, 49
                                                         111, 238-9
transcripts distributed, 126
                                                  Treaty on Non-Proliferation of Nuclear
transnational crime, 54, 107
                                                         Weapons Review Conference, 44
   people trafficking and smuggling, 46,
                                                  tree planting, 244
       65, 103-4
                                                  tribunal decisions, 138, 139, 242
```

see also terrorism

Trilateral Strategic Dialogue, 115 Trinidad and Tobago, 50	United Nations Environment Programme, 102
Trusty and Well Beloved, 139 tsunami, 77, 128, 155	United Nations Framework Convention on Climate Change, 57, 105
Turkey, 54, 57	United Nations General Assembly, 100–1
Anzac Day commemorations, 57, 126,	human rights resolutions, 34, 102
156	Social, Humanitarian and Cultural Affairs
Twitter, 126	Committee, 102
'2+2' arrangements, 27, 35	United Nations Good Offices Mission, 59
	United Nations Human Rights Council, 102 Fiji Universal Periodic Review, 77
U	Laos Universal Periodic Review, 77
UGL Services Pty Ltd, 183	North Korea resolution, 34
UNESCO, 102	United Nations Migration Organisation
United Arab Emirates, 66, 114, 193	Council, 101
consular services, 153-4, 156	United Nations Office of the High
Dubai assassination, 167	Commissioner for Human Rights, 65
Regional Consular Officer, 152	United Nations Peacebuilding Commission,
trade statistics, 62	70 United Nations Permanent Forum on
see also Gulf Cooperation Council United Kingdom, 55, 59, 117, 141	Indigenous Issues, 101, 103, 132
Burma, 41	United Nations Security Council (UNSC), 101
consular services. 152	Cheonan sinking response, 32
trade statistics. 60	resolutions, 107, 197
see also London	United Nations Special Rapporteurs, 102
United Nations, 100-3, 114	United States, 43-6, 108, 117, 141
bilateral discussions and cooperation,	Asia Pacific regional involvement, 41
46, 47, 49	Burma, 41
contributions to, 250, 251	consular services, 152
Kimberley Process Certification Scheme, 99	cultural and people-to-people programs, 46, 131, 132
peacekeeping forces, 101, 251; Cyprus, 59; East Timor, 40; Nepal, 65	Doha Round negotiations and cooperation, 45, 46, 82, 83
see also sanctions	free trade agreement, 45, 90
United Nations Arms Trade Treaty, 113	G20 Leaders' Summit, 93
United Nations Collaborative Program on Reducing Emissions from	Global Carbon Capture and Storage Institute, 58
Deforestation and Forest Degradation	Nuclear Security Summit, 111
in Developing Countries, 100	post passport processing and
United Nations Commission on International	production, 165
Trade Law, 102	trade disputes, 84–5
United Nations Committee on the Elimination of Racial Discrimination, 102	trade statistics, 43, 49, 81
United Nations Convention Against	Trilateral Strategic Dialogue, 115
Transnational Organised Crime, 104	see also New York
United Nations Convention on the Rights of	United States Council of Chief Justices, 90
Persons with Disabilities, 108	United States National Export Initiative, 45
United Nations Counter-Terrorism Committee	United States Policy Group, 43 United States Senate, 46
Executive Directorate, 114	universities
United Nations Economic and Social Council, 102	Australian Studies in China program,
United Nations Educational, Scientific and	133
Cultural Organization, 102	Papua New Guinea, 75
<u> </u>	University of Tasmania, 140

urban planning, 30	proliferation financing, 107
Urban Theatre Project, <i>The Football Diaries</i> , 129, 130	see also nuclear non-proliferation and disarmament
Uruguay, 49, 82, 106	websites and website services, 126, 127
Uruzgan Province, 58, 62	internet gateway, 176
	passport services, 165
V	protocol guidelines, 124
value of overseas estate, 184	smartraveller website, 126, 157, 158
values, 191–2	West Asia, see Afghanistan; Iraq; Middle
Vancouver, 131, 156	East
Vanuatu, 77, 85, 117	whale conservation, 27, 47, 105
ABC internship, 130	White Papers, 98, 114
Varadarajan, Siddharth, 133	whole-of-government efforts, 190
Vatican (Holy See), 57, 176, 182	consular cases, 153, 155, 156
vehicles, see motor vehicles	East Timor, 40
Venezuela, 135	EFIC National Interest Account, 146
Victoria, 135	G20 inclusion, 93
see also Melbourne	Indian student safety, 127, 133
videos, 126	Iran, 66 New Zealand trade dispute, 84
Vienna, 54, 57, 111	people smuggling, 104
Vienna Group of Ten, 111	Republic of Korea, 32, 33
Vientiane, 41, 113, 132	Torres Strait border issues, 75
Vietnam, 39-40, 89	United States, 43–4
consular services, 153, 156	Vietnam, 39
Human Rights Dialogue, 40, 103	wildlife conservation, 83, 105–6
International Media Visits program, 130	fish and fisheries, 73, 106
trade statistics, 36	whales, 27, 47, 105
Vietnamese Australians, 158	Winter Olympic Games, 131, 156
Villers-Bretonneux, 56, 133, 156	WIPO, 83
visas	workforce planning, 178, 198
issued to diplomatic and consular	working holidays, 46, 48
missions in Australia, 124	workplace agreements, 200, 201, 202-3,
working holidays, 46, 48	217, 219, 224
visitors, <i>see</i> overseas visitors to Australia visual arts, 131	workplace diversity, 199-200
Indigenous, 131, 132, 133; Beijing	Workplace Relations Committee, 191
exhibition, 130, 131	OHS Sub-Committee, 224
photography, 133	workshops, see seminars and workshops
F. 10.108. 0p. 1/7, = 0.0	workstation assessments, 224
W	World Bank, 93, 95
W	World Cup, 126, 129, 156, 159
war memorials, 56	Hockey, 156
Warsaw, 57	World Expo 2010, Shanghai, 120, 137–8,
Washington, 44, 45	144–5
Nuclear Security Summit, 111	World Intellectual Property Organization 93
passport processing and production, 165	World Intellectual Property Organization, 83
waste management, 244	World Masters Games, 120 World Trade Organization (WTO), 83, 84–5,
water resources and water management	93, 95, 99
sector, 45, 63, 66, 136–7	accessions, 41, 85
weapons, conventional, 108, 113	bilateral discussions and cooperation,
weapons of mass destruction (non-	46, 48
nroliferation) 111_13	

Committee on Sanitary and
Phytosanitary Measures, 82
see also Doha Round
World War II holocaust-related matters, 57
writers and authors, 133
see also media and media services



Year of Australian Culture in China, 131, 132
website, 126
Young Leadership Dialogue program, 46
young people, 133, 134, 136–7
safe travel promotions, 157, 158
working holidays, 46, 48
Youssef, Hesham, 129

Z

Zimbabwe, 70, 175 illicit diamond trade, 99